



Safe Harbour

Except for the historical information contained herein, statements in this presentation and the subsequent discussions, which include words or phrases such as "will", "aim", "will likely result", "would", "believe", "may", "expect", "will continue", "anticipate", "estimate", "intend", "plan", "contemplate", seek to", "future", "objective", "goal", "likely", "project", "should", "potential", "will pursue", and similar expressions of such expressions may constitute "forward-looking statements". These forward looking statements involve a number of risks, uncertainties and other factors that could cause actual results to differ materially from those suggested by the forward-looking statements. These risks and uncertainties include, but are not limited to our ability to successfully implement our strategy, our growth and expansion plans, obtain regulatory approvals, our provisioning policies, technological changes, investment and business income, cash flow projections, our exposure to market risks as well as other risks. The Company does not undertake any obligation to update forward-looking statements to reflect events or circumstances after the date thereof.



Contents

- APL Apollo Overview
- Core Competence
- Structural Steel Tubes Applications
- Business Strategy
- New Initiatives
- ESG Engagement
- Financial Perfromance
- Team APL Apollo



APLAPOLLO OVERVIEW



APL Apollo at a Glance

01 Leading Structural Steel Tube Brand

14 Brands, Four Product Categories

55% Market Share

4.3 Million Ton, Structural Steel Capacity



16 Patents





2,682 Employees





2,500+ Products



Our Brands



Structural steel construction material: Residential, Commercial, Infrastructure Fabritech, Build, DFT, Column, FireReady, Agri Plank, Signature, Elegant, Chaukhat

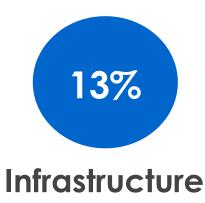


Apollo Z

Galvanized structural steel construction material: Residential, Commercial, Infrastructure

Coated products

CoastGuard, Color, Rooftuff, AluZinc



Apollo Galv

Galvanized steel tubes: Residential, Commercial, Agri, Industrial Green, Bheem, Z+

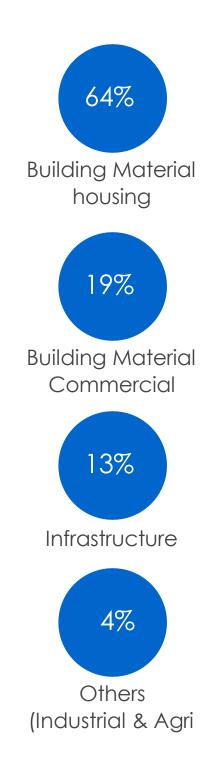


Registered Brands/ Trademarks

95

Product Application & Sales Mix

Product Category	Sales Volume Mix (%)	Applications	
Apollo Structural	68%		
Residential Buildings & Independent Homes	44%	Structural, Piling, Sheds, Handrails, Gates, Fencing, Balcony Grills, Staircase, Light Structures	
Infrastructure	10%	Structures for Metros, Airports, Stadiums, Stations etc	
Commercial Buildings, Warehouses & Factories	14%	Heavy Equipment for construction	
Apollo Z	28%		
Residential Buildings & Independent Homes, Commercial Buildings, Warehouses & Factories	22%	Galvanized structural steel tubes for coastal Markets	
Commercial Buildings, Warehouses & Factories	6%		
Apollo Galv	4%		
Commercial Buildings	1%	Galvanized Structural, Greenhouse Structures, Plumbing, Firefighting	
Industrial & agriculture	3%		
Total	100%		



*As per 9MFY25 Sales Volume

8

Brand Equity





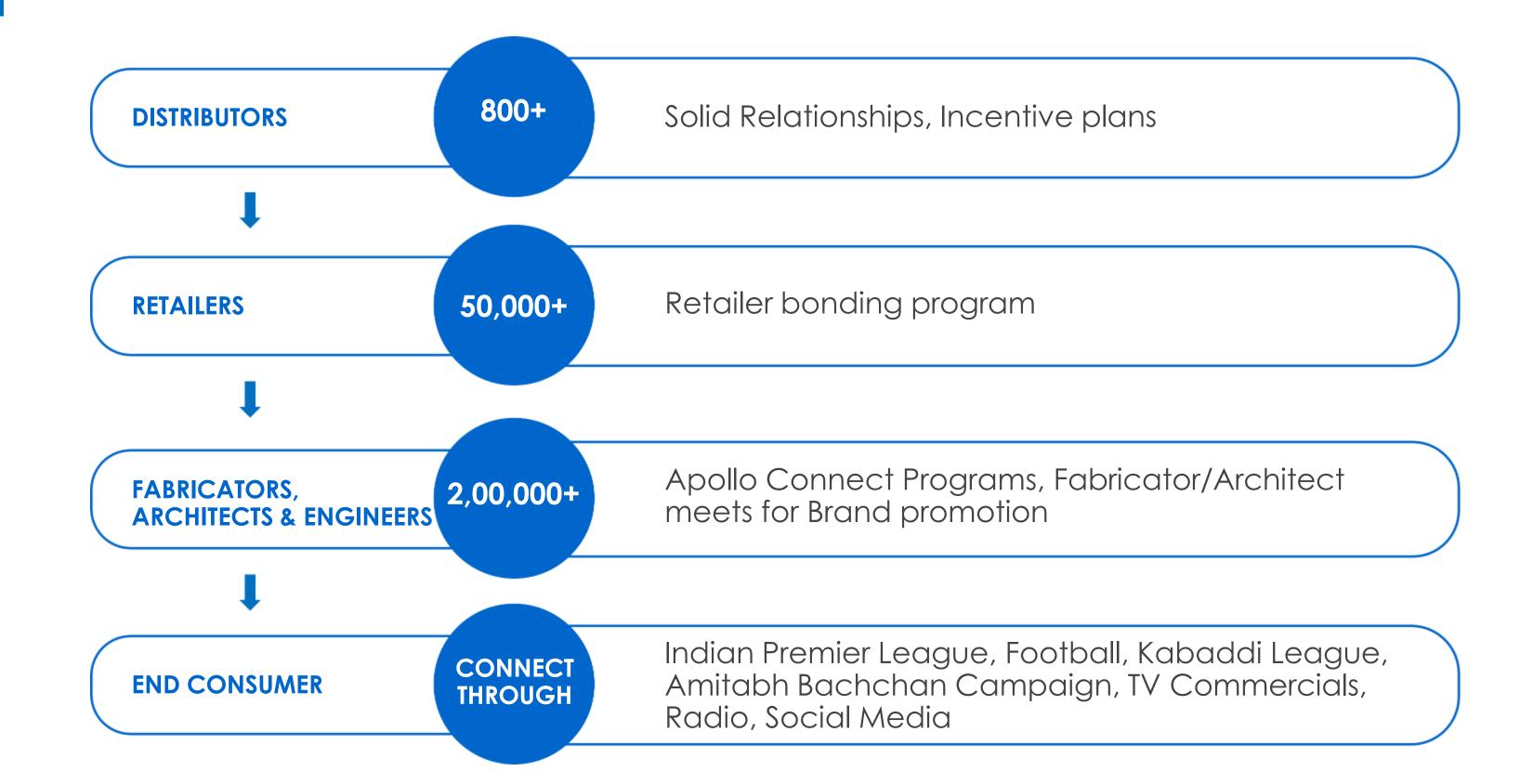








B2C Channel



CORE COMPETENCE



Porter's Five Forces

Threat of Entry

- Scale of 4.3 Mn ton capacity; wide gap between No. 2 Player
- Vast distribution network (access to 800+ distributors, 50,000 retailers, 200k fabricators)
- Technology advantage (DFT, ILG)
- Lowest cost producer
- (highest profitability in the sector)
- Product range (2,500+ SKUs)
- Lead time to distributors (48hrs delivery)
- Financial strength (doubling capacity every 3rd year without debt)
- Unmatched brand strength

Bargaining power of suppliers

- Company buys 2% of Indian steel production and 10% of Indian HR coil production
- Amongst Top 3 customers for large steel producers
- Company's steel buying price is minimum in structural steel tubing industry

Industry Rivalry

- APL Apollo 55% market share
- Player 2 10% market share (ancillary business for steel producer)
- Player 3 10% market share (focus on water transportation and Oil &Gas tubes)
- Player 4 7% market share (strong player but small in Parent's overall scheme of things)
- Player 5 7% market share (focused in East market; regional player)
- Player 6 6% market share (high debt)
- Player 7 3% market share (high debt)
- Player 8 2% market share (poor profitability)
- Others 1%

Bargaining power of distributors

- 55% market share in structural steel tubing industry
- Monopoly products (new innovative products)
- APL Apollo distributors can churn capital upto 8x in a year which helps them generate high ROCE

Threat of substitute

 No product can replace structural strength of steel

Our Business MOAT...

Highest no. of products with 2,500 SKUs

Highest scale with 11 plants (4.3 Mn ton capacity)

Largest sales network (800+ distributors)



buyer of HR coil)

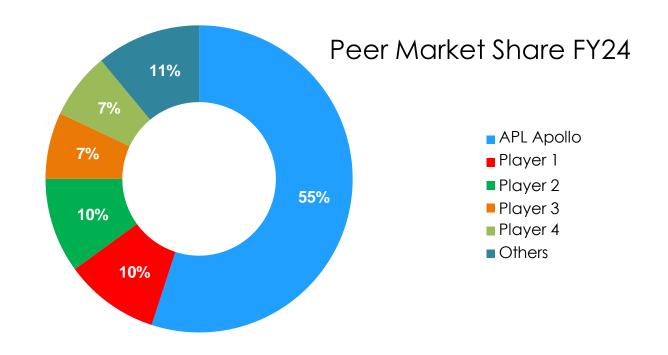
Lowest cost producer (largest

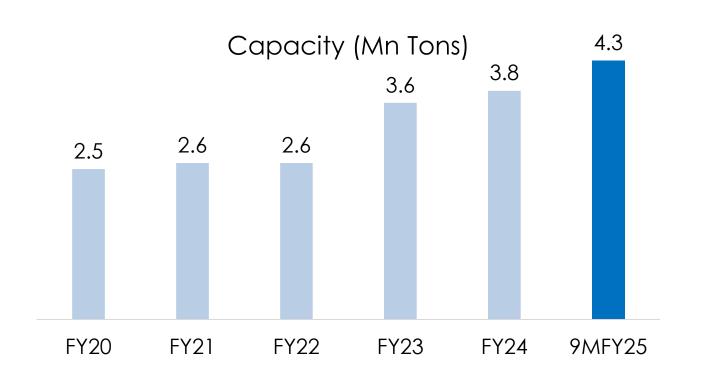
Premium pricing to peers (brand strength)

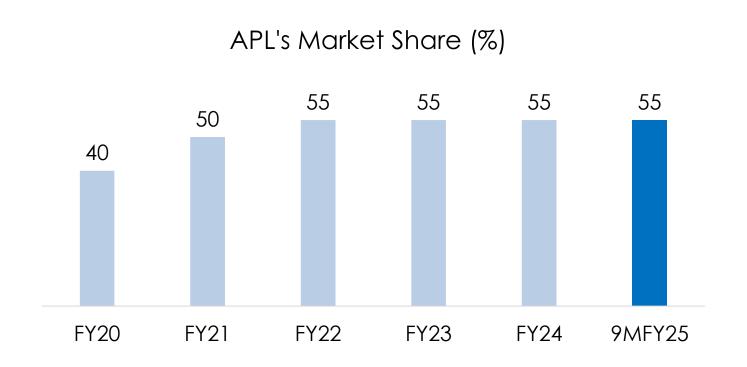
Technology edge & Innovation

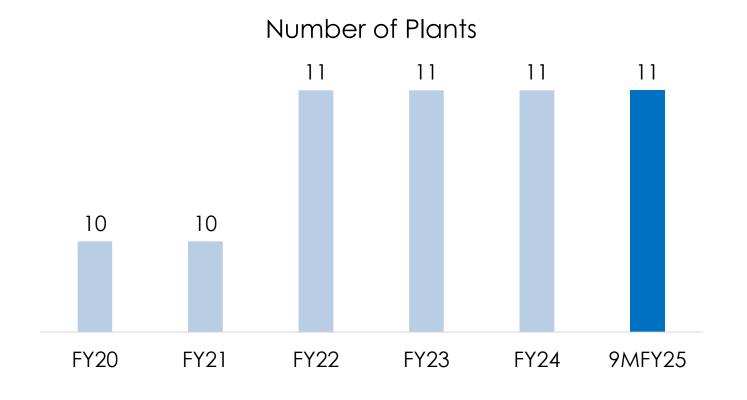
Lowest lead time for delivery to distributors

Dominant Leadership





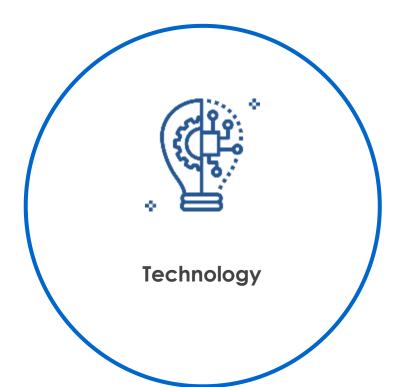


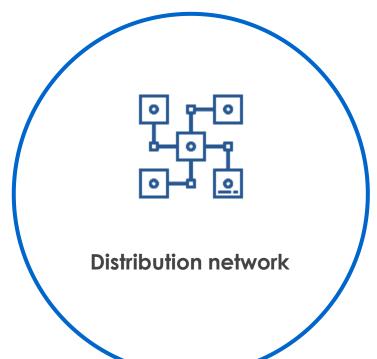


Unique Capabilities



Developed structural steel market in India







First Mover advantage


No.1 Leader; Focused on steel strength and building material applications

Direct Forming Technology for big structural products In-line Galvanizing to replace traditional products B2C channel for last mile penetration

Ground breaking solutions

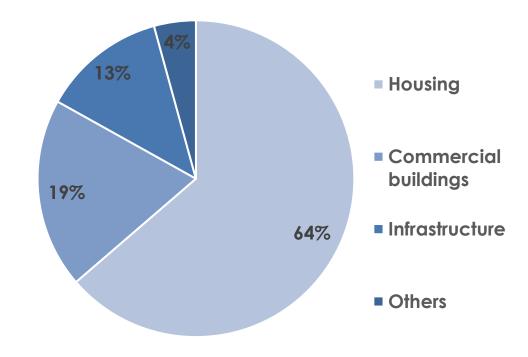
Roofing solutions for coastal market, door frame

DEMAND DRIVERS



Structural Steel Tube Applications

Application Mix





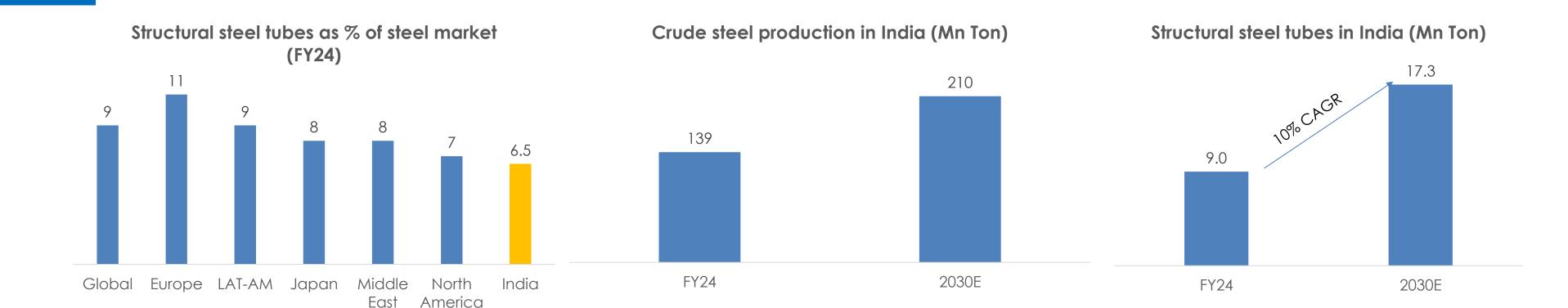


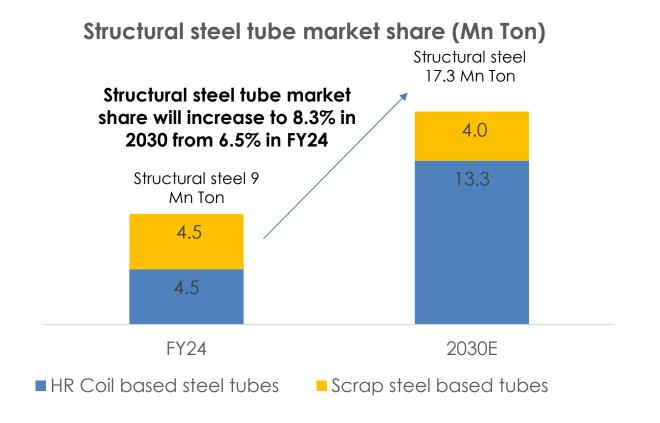






India Structural Steel Tube market potential

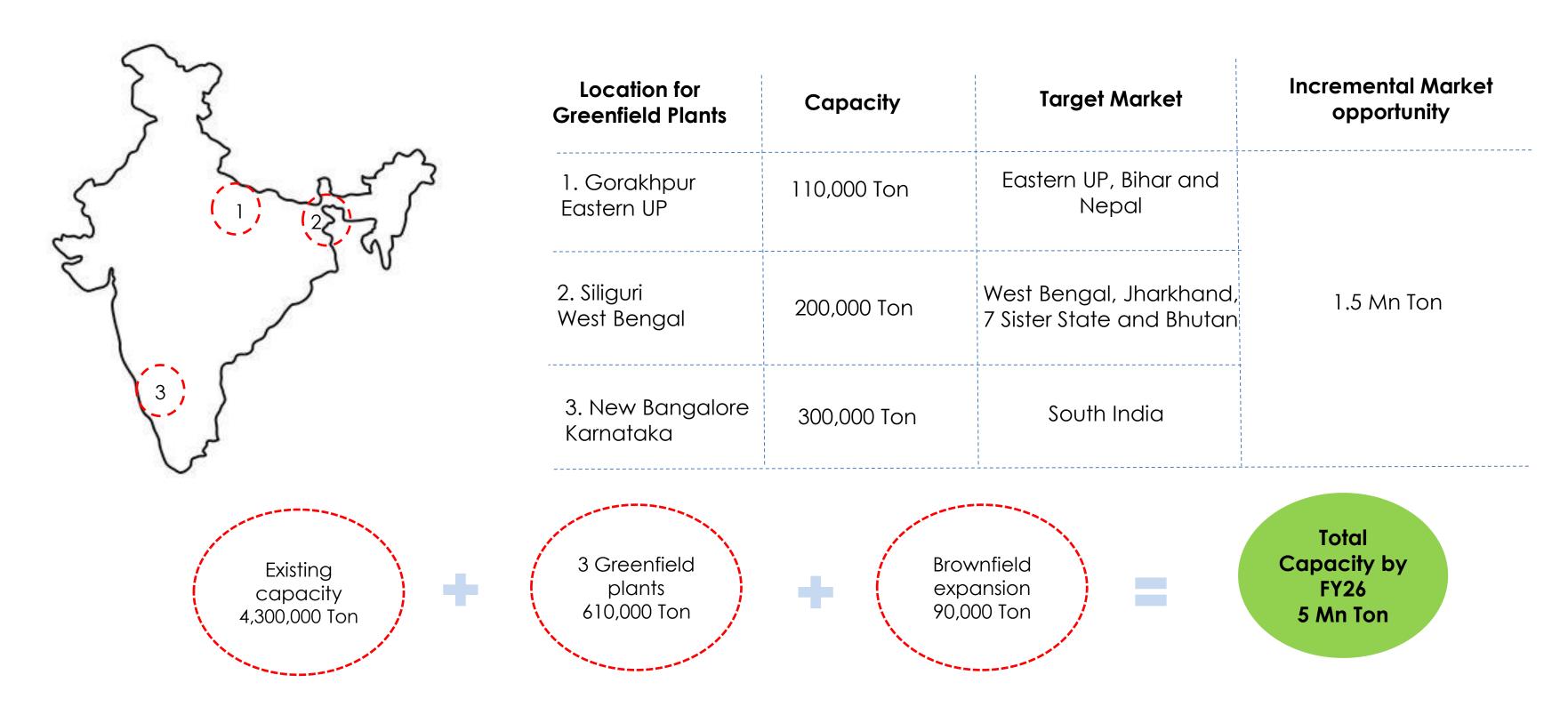




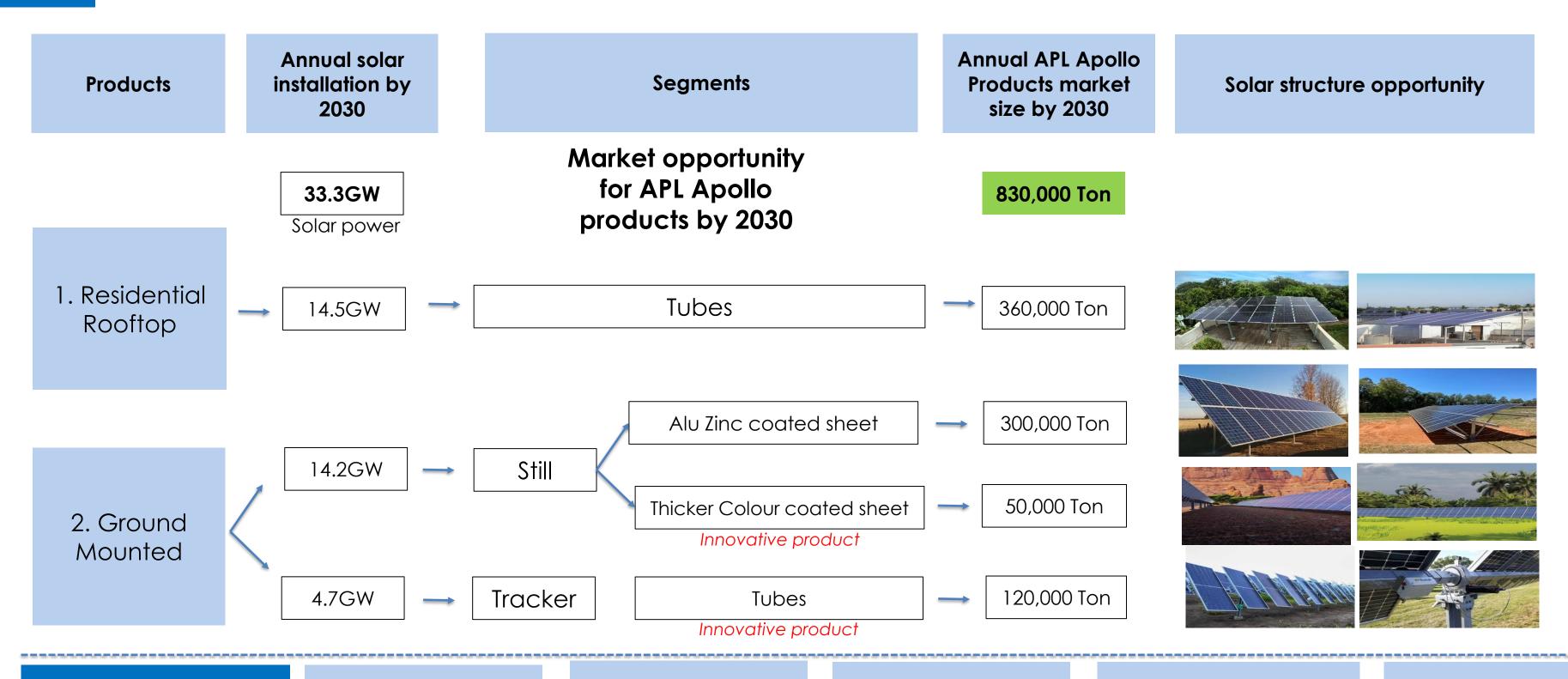
HR Coil based steel tube market (APL Apollo's addressable market) to grow faster vs scrap steel based tube market due to:

- Superior quality
- Better cost efficiencies for blast furnace HRC mills over local scrap steel melting mills
- Commissioning of new blast furnace HR mills in next 3-4 years which will increase supply of HR coil in India

New proposed plants for higher market penetration



Solar structure opportunity for structural tubes



Why structural steel tube is a preferred solution

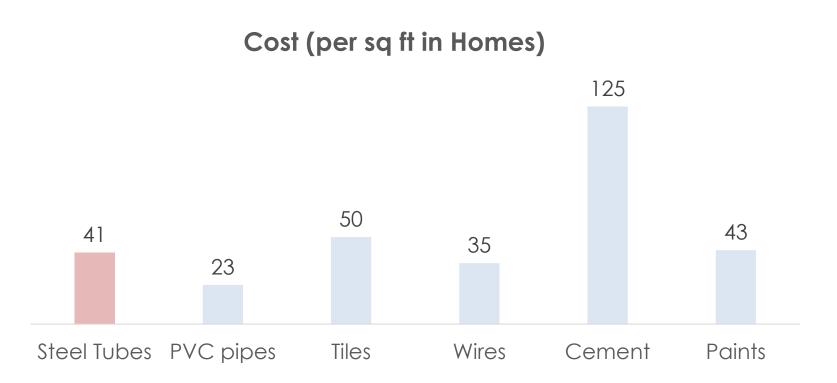
Cost Effective, Eco-Friendly Higher Strength Faster Construction Lower steel consumption

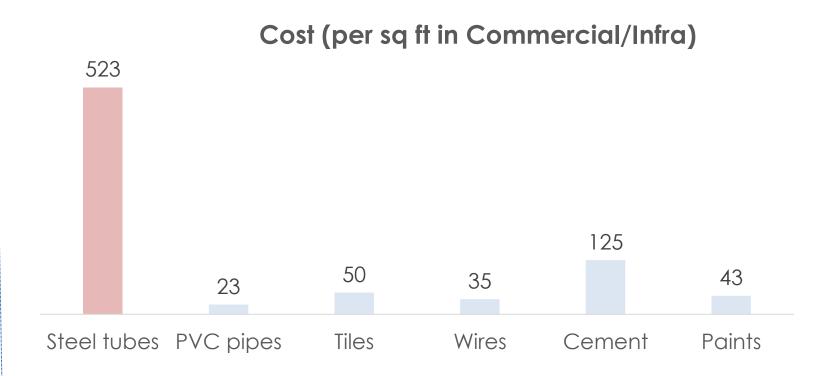
Reduces overall project cost

Steel Tube usage in housing/commercial buildings

Housing

Commercial/Infrastructure





Steel Tube applications in homes



Steel Tube applications in commercial/infra



Tubes are well positioned to play the real estate construction cycle

Diversified product offering

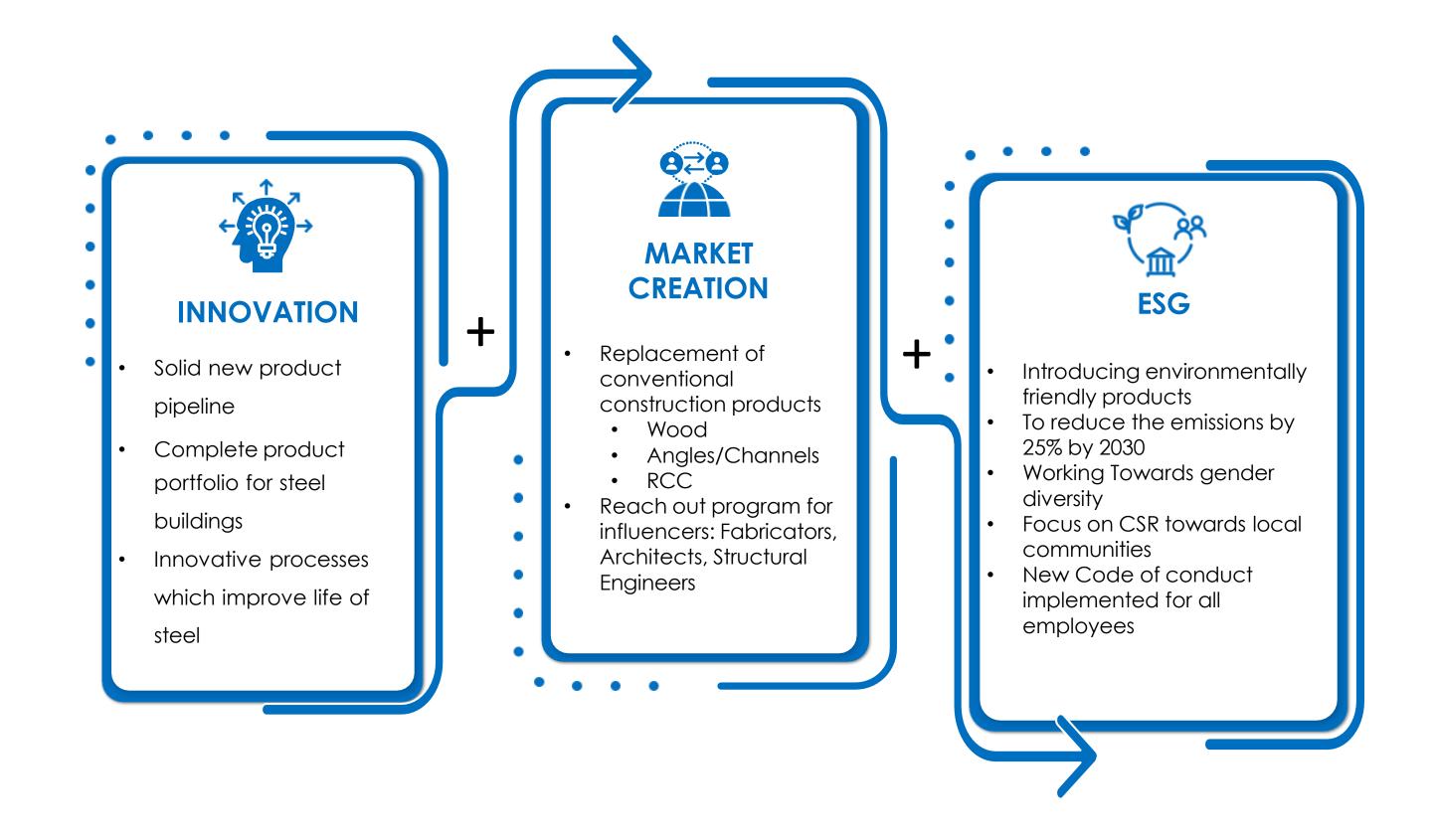
Created through continuous innovation

Product Category	Application	Product – visual overview	Key USPs	Applications	Applications – visual overview
		NET THE PERSON NAMED IN COLUMN TWO IS NOT THE PERSON NAMED IN COLUMN TO THE PERSON NAMED IN COLU	rst company to introduce DFT echnology in India	High-rise, Warehousing, Infrastructure	
	Super Heavy		• Offers columns of 300mm x 300mm, 500mm x 500mm and 1000mm x 1000mm*	Column, Beams, Heavy structural erections	
Apollo Structural	Light	Gran S	 First company in India to introduce Door frame and Plank 	Door Frame, Staircase Steps, Furniture & fencing	
			Light weight tubes for furniture	Electrical Conduits	
	General		 First company in India to introduce square, rectangular structural teel tubes 	Sheds & Gates, Handrails & Fencing, Balcony Grills Staircase etc.	
Apollo Z	Rust-proof	COAST-DURRO COAST-DURRO	-galvanized sections, replacing vanized tubes	Roofing Structures, Fabrication Work, Purlins Rafters	
	Coated		High tensile light structural application; bendable; superior rust proof properties	Warehousing Factory Sheds	
Apollo Galv	Agri/Industri al	SHEEM SHEEM	Effective for use in water applications, being highly non-corrosive in nature	Greenhouse structures Plumbing Firefighting	

BUSINESS STRATEGY



APL Apollo Vision



INNOVATION


World's only company to make steel tubes with size range of 8x8mm to 1000x1000mm and thickness range of 0.18 mm to 40mm



What we have done so far as the first company

Indian Markets

Structural steel square and rectangular tubes:



Structural application in construction Industry

Pre-galvanized structural steel tubes (**Apollo Z**):



Corrosive resistant structural applications

DFT (Direct Forming Technology)



Faster TAT with tailor made sizes

300x300mm dia structural steel tubes:



Heavy structural application in Construction industry

Inline galvanizing (ILG)



Superior corrosive resistant product strong demand in coastal market

What we have done so far as the first company

Global Markets

Chaukhat (Door frame shape tubes)



Replacing Conventional wooden door frames

Rectangular section of 1:11 (Length to Breadth)



Replacing Conventional wooden sections

REGISTERED PATENTS **PRODUCTS**



Double Door Frame




Single Door Frame



Apollo Signature



Elliptical Tube



Four door Frame



D Section



Handrail



Window Frame Tube (L)



Window Frame Tube (T)



Window Frame Tube (Z)



Reflector Tube



Oval Tube



Plank Tube



Octagon



Fencing Tube



Checkered Sheets

New Product Pipeline from Raipur plant

World's 1st thicker color coated products



Superior corrosion resistant, high load bearing with aesthetics

World's 1st Color coated structural steel tubes



Superior corrosion resistant with aesthetics

India's 1st 500x500mm dia structural steel tubes




Replacing RCC structures/columns in heavy construction

India's 1st and World's 2nd 1,000x1,000mm



India's 1st CRCA Black annealed tube




High tensile light structural application; bendable; superior rust proof properties

India's 1st AluZinc tubes



Superior rust proof properties and better life

MARKET CREATION



How Have We Created Market..


Conventional Construction Products	Applications	Why Structural Steel Tube replaces these products?
Steel Angle/Channels	Structural support, Towers infrastructure	Uniform Strength, Lower steel consumption
Wood	Furniture, Door Frames, Planks	Cost Effective, Termite Proof, Environmental Friendly
Aluminum Profiles	Facades & Glazing	Cost Effective, Higher Strength
Reinforced Cement Concrete	Construction of Buildings	Faster Construction Environmental Friendly
Fabricated Metal Sheet	Pre-Engineered Steel Buildings	Lower steel consumption Reduces overall project cost

How to replace the conventional products??

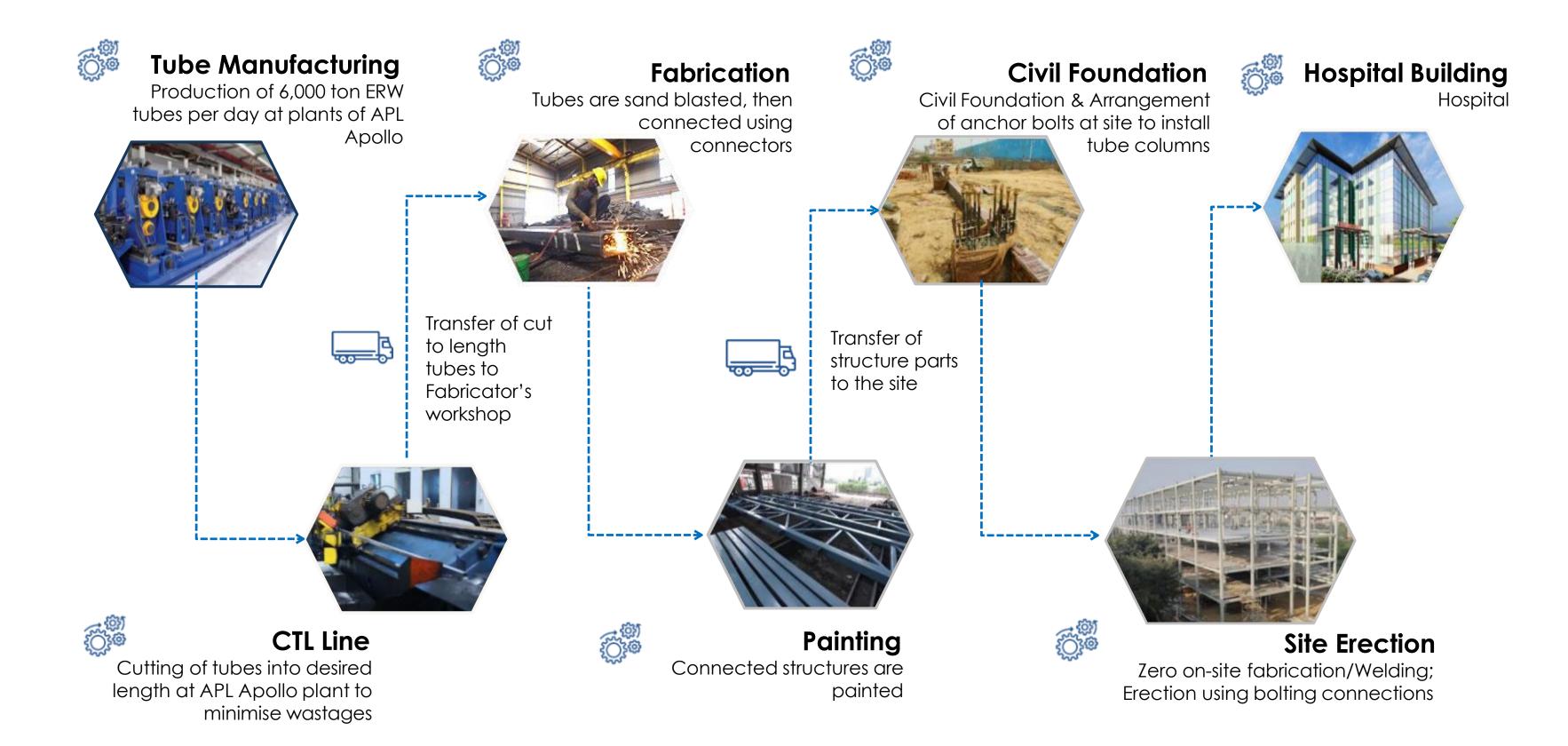
Low Diameter Steel Tubes/Low Load Bearing

> High Diameter Steel Tubes/High Load Bearing

REVOLUTIONIZING CONSTRUCTION INDUSTRY



Tubular Construction Process flow



Completed Delhi Hospitals

- GTB Nagar
- Shalimar Bagh
- Sultanpuri
- Geeta Colony
- Sarita Vihar
- Raghuvir Nagar














Ongoing Hospitals

- Mumbai
- Imphal
- Shillong
- New Delhi
- Mathura







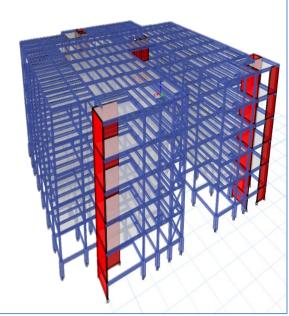













Educational Projects

- National Sports University
- IIT Roorkee
- IP University
- Amity University



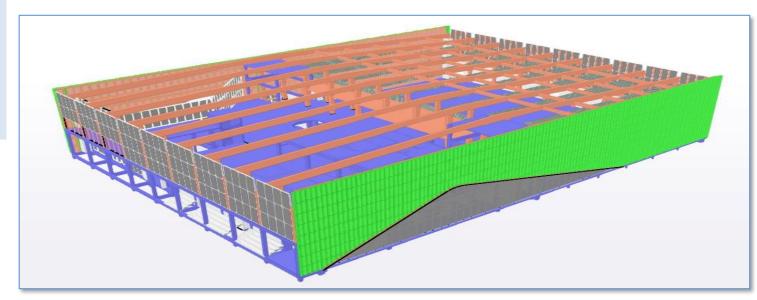




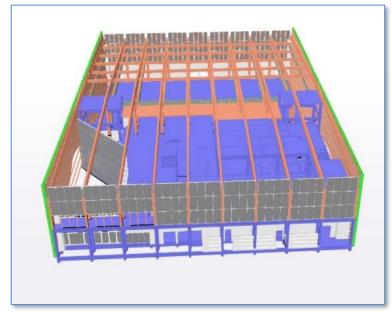


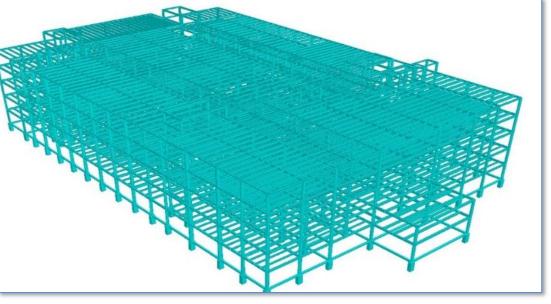
Educational Projects (contd..)

- IILM University
- Mathura Medical College
- GLA University
- Thapar University
- Modern School







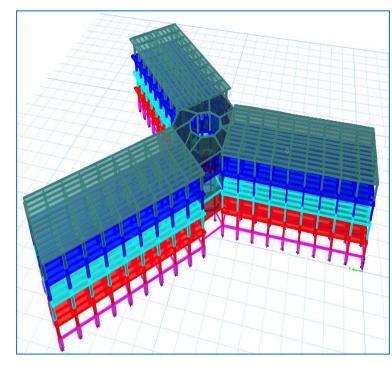




Residential Projects

Army Housing, Delhi











PL APOLLO TUBES


Commercial Projects

- Orissa Tower 1
- Orissa Tower 2
- Triveni Mall, Bangaluru
- Faridabad
- Experience Centre, Noida















Railway Stations

- Andhra Pradesh
- Karnataka
- Maharashtra 1
- Maharashtra 2
- Telangana
- Rajasthan 1
- Uttar Pradesh 1
- Bihar









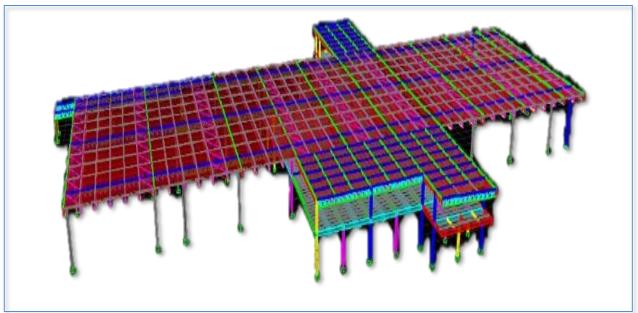


Railway Stations (contd..)

- Rajasthan 2
- Uttar Pradesh 2
- West Bengal
- Madhya Pradesh
- Gujarat
- Tamil Nadu
- Maharashtra 3
- Uttar Pradesh 3











Airports Projects

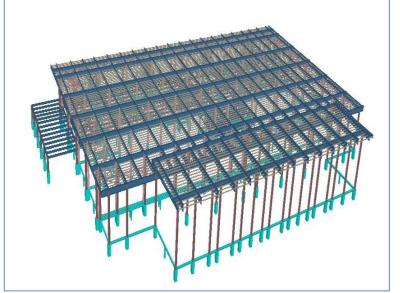
- Rajasthan 1
- Uttar Pradesh 1
- Rajasthan 2
- Jammu Kashmir
- Andhra Pradesh 1
- West Bengal











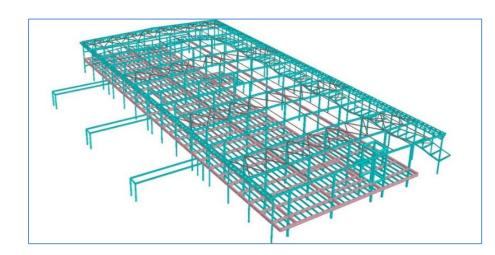


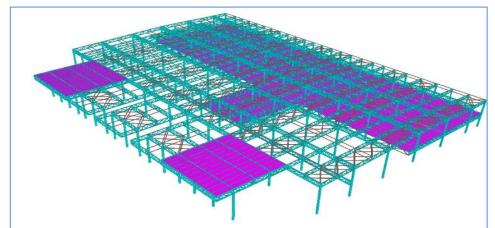




Airports Projects (contd..)

- Bihar
- Uttar Pradesh 2
- Karnataka 1
- Karnataka 2
- Gujarat
- Uttar Pradesh 3
- Haryana
- Orissa
- Andhra Pradesh 2














Industrial Projects

- Shakya Warehouse
- Star Cement
- Joyce Agro
- ABPL Shed













Industrial Projects (contd..)

- Dujana Shed
- Birla Cement
- Carbon Circle









Applications

- High Rise Buildings
 - Hospitals, Housing, Schools, Courts, Hotels/Malls/Offices
- Warehouses/Cold Storage/Food Parks
- Factory Buildings/Process Structures
- Aviation Hangers
- Data Centres

45 projects

42mn sq. ft. Visibility

220,000 ton heavy structural steel tubes

Ongoing enquiries





Vision FY27

Dominant position with 60%+ market share

Company aims to continue its dominant position in Indian Market

✓ Capacity: 5 Mn Tons
with Capacity
Utilization of 80%+

2 Product innovation

Create formidable position in newer product category (Super Heavy and Coated)

✓ Revenue 2X

3 Strengthen presence in Global Markets

Aim to enhance global presence and have 10% share of the overall sales

✓ EBITDA 2.5X

4 Customer Centricity

With Investment in B2C app, use of Bollywood and Sports for brand pull, we have strong focus on customer centricity

✓ 70%+ revenue from

Value Added

Products

Recognized Player on ESG Front

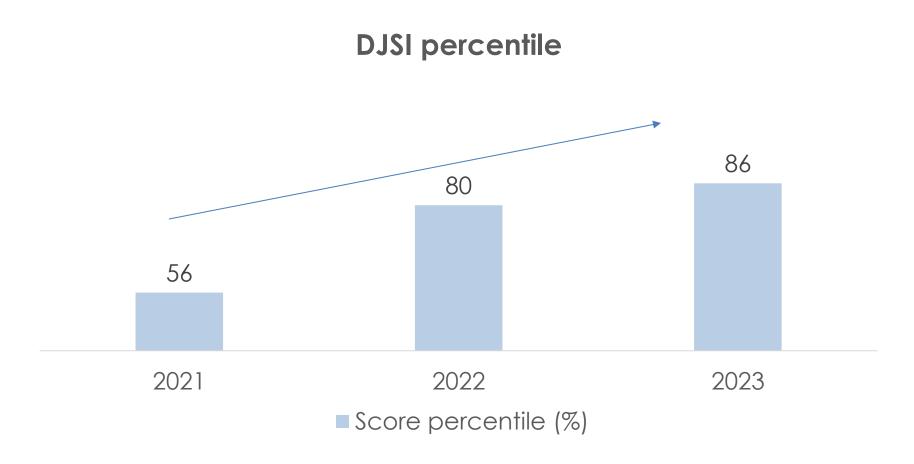
Significant focus on ESG

✓ 10%+ of sales from Exports



ESG-DJSI Scoring

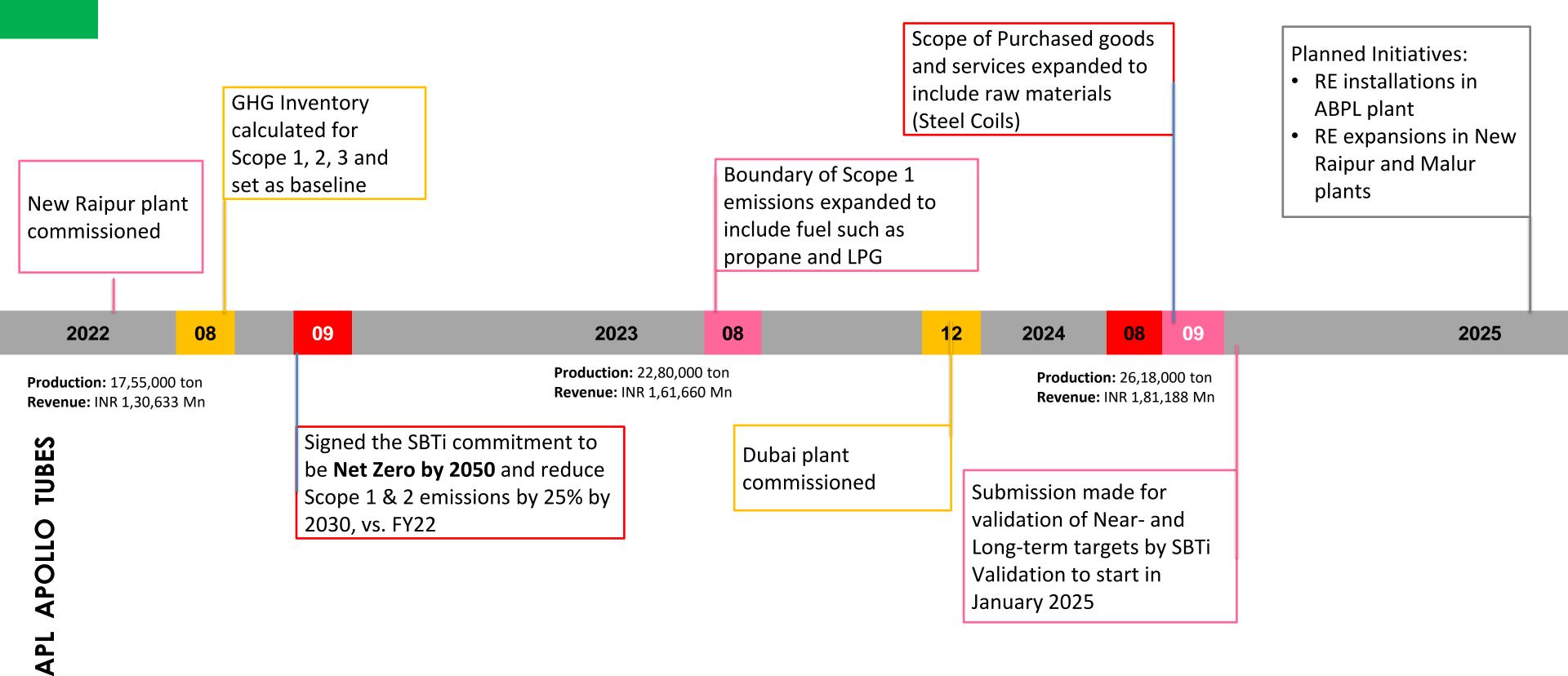




APL APOLLO SCORED 86TH PERCENTILE IN 2023

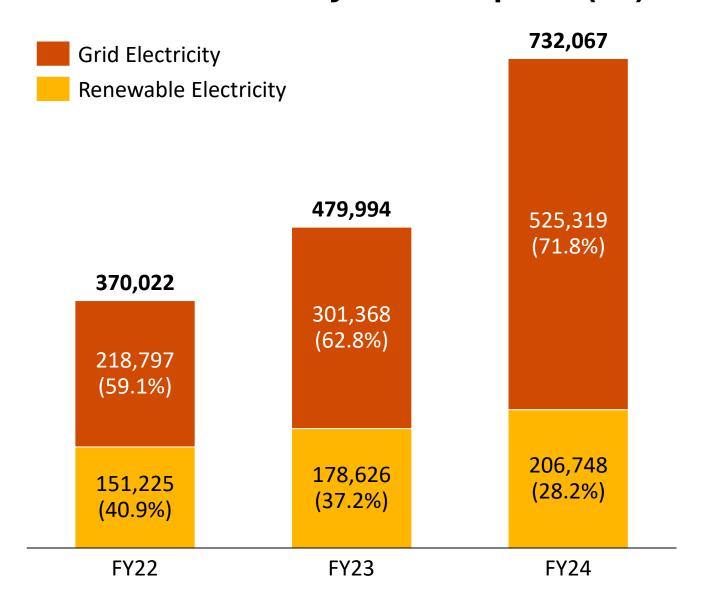
We expect better score next year as we are improving on ESG parameters

Scope 1 & 2 emissions reduction by 25% by 2030; Net Zero by 2050



Scope 1 & 2 emissions reduction by 25% by 2030; Net Zero by 2050

Renewable Electricity Consumption (GJ)



The decrease in share of renewable electricity in FY24 vs. FY23 is attributed to the addition of the New Raipur plant.

This plant relies solely on grid electricity, which is non-renewable. As a result, the percentage of renewable electricity has declined. However, if the New Raipur plant is excluded from the calculation, the renewable electricity share would be 41% for FY24.

Trend of GHG Emissions over past 3 years

	Scope 1 (MTCO ₂ e)	Scope 2 (MTCO ₂ e)	Scope 3 (MTCO ₂ e)
FY 2021-22	24,486	66,349ª	42,661
FY 2022-23	29,260	59,436	47,535
FY 2023-24	52,852	1,01,830	11,78,908 ^b

- a. Scope 1 Emission from FY 2022 onward includes diesel, LPG, Furnace Oil, and Propane
- b. In FY24, emissions from raw material purchase (Stel) were added to the Purchased Goods and Services category, resulting in increase in Scope 3 emissions

Commitment and achievements

Commitments

- Committed to reducing Scope 1&2 emissions by 25% by 2030
- Committed to set near term and Net Zero targets by 2050
- Renewable energy contribution to be 47% by 2030 from 38%
- Targeted to increase the female workforce by 1% every year
- CSR initiatives in the local communities to uplift their lifestyle
- Skill development trainings and safety trainings
- Occupational Health and safety assessment of all work force
- Training on code of conduct to educate each employee

Achievements

E

B

S

S

S

S

G

- Introduced new, environmentally friendly products
- All plants have access to green energy, 2 plants have more than 85% dependency on green energy
- Almost all plants have rainwater harvesting facilities
- Zero accidents by providing safety training at sites
- Attrition rate below 5%
- Hiring female workforce to achieve gender diversity targets
- Given emphasis to CSR initiatives in local communities
- New Code of conduct implemented for all employees














G



ESG Developments



Assessed **Scope 3 emissions** (in addition to Scope 1 & Scope 2)



- 1) Safety Manual formulated for all the production facilities and offices
- 2) New Human Rights policy incorporated



Code of Conduct: New Code of conduct is formulated for all employees

Front runner for Steel for Green

- APL Apollo is the 1st Company to innovate readymade Chaukhat, Fence, Plank and Hand rails as Steel for Green Concept which replaced conventional wood application in building construction
- Our Products are saving 250,000 trees every year, going ahead we will be saving more and more trees to keep the planet greener
- Keeping the Steel for Green as priority APL is the 1st Company to innovate narrow and thicker color coated galvanized sheets which will save more trees









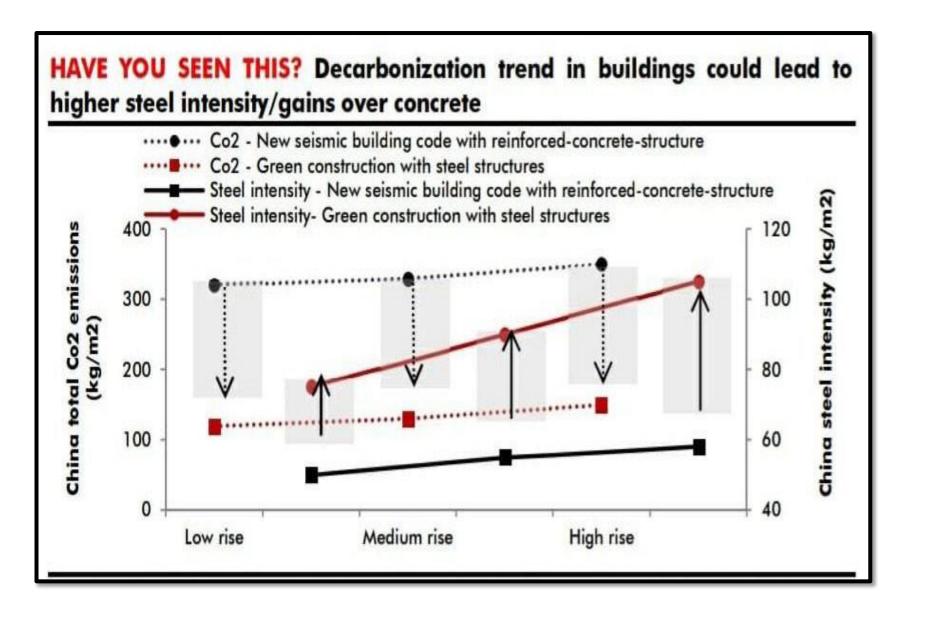


Steel Buildings = Decarbonization


- Construction sector contributes 30% of direct and indirect Co2 emissions
- Structural steel is preferred for steel buildings because steel is
 - Infinitely recyclable
 - Easy to pre-fabricate
 - High volume to weight ratio
 - Lighter/ stronger structure allow gains inn vertical space

Research indicates replacing reinforced concrete with steel structures can reduce emission by 60%

Steel Structure - RCC Structure



FINANCIAL PRIORITIES & PERFORMANCE



Financial Priorities Under Strong Governance

Growth

- Profitable Organic Growth
- Commitment to R&D and Talent
- Innovate products to replace conventional construction methods

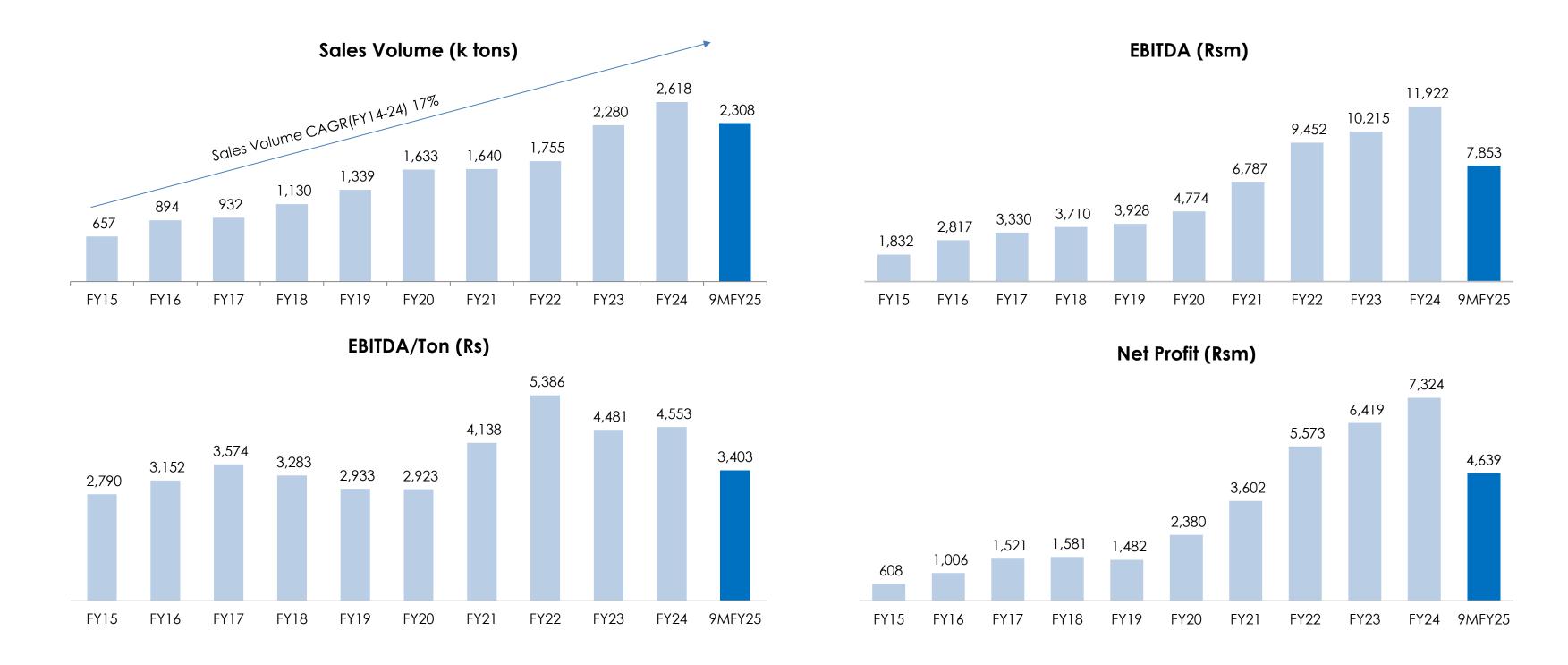


Earnings

- Drive sustainable EPS growth
- Attain earnings objectives across economic cycles

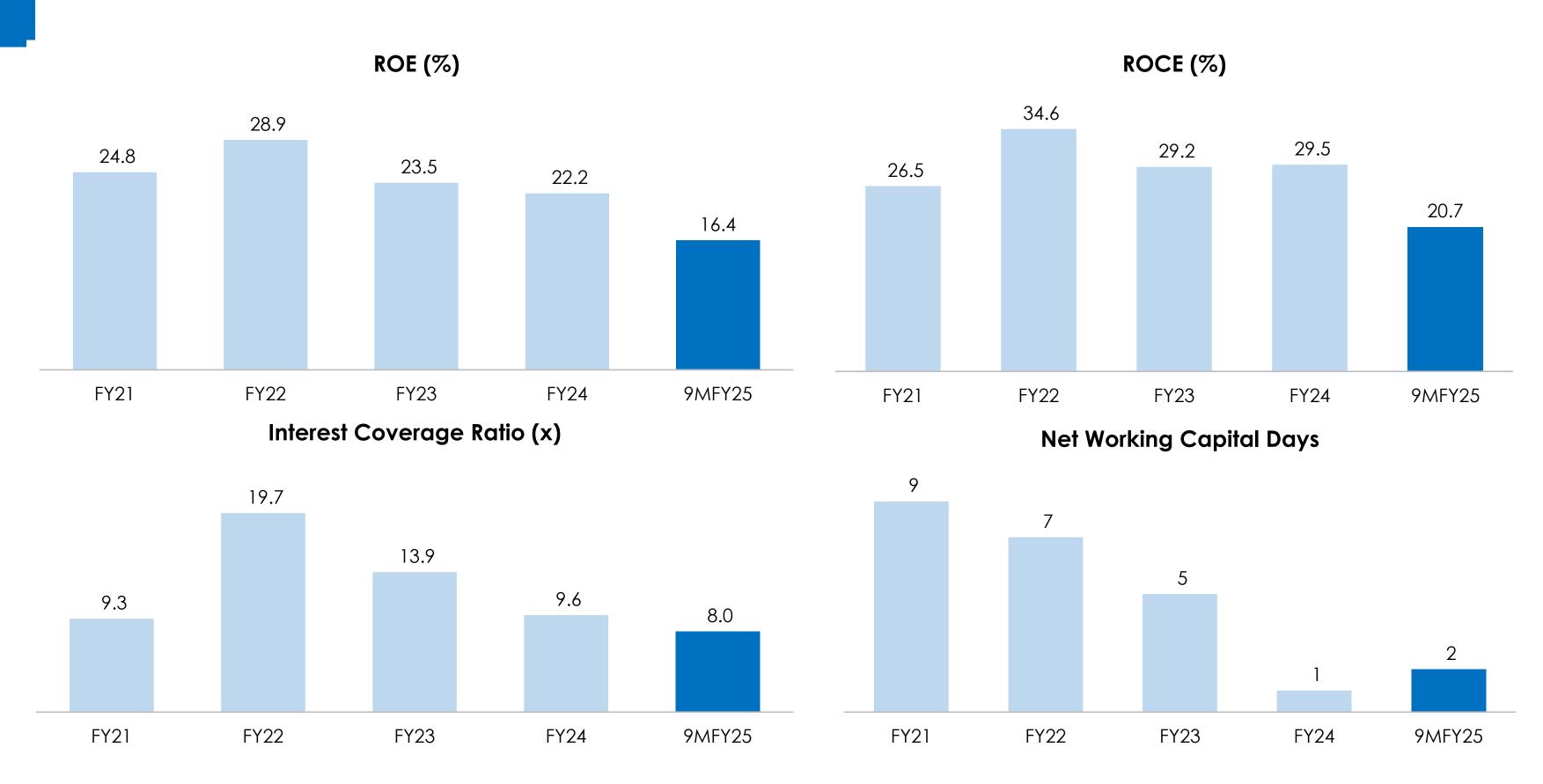
Capital Allocation

- Drive sustainable EPS growth
- Attain earnings objectives across economic cycles
- Achieve ROCE ≥ 30%

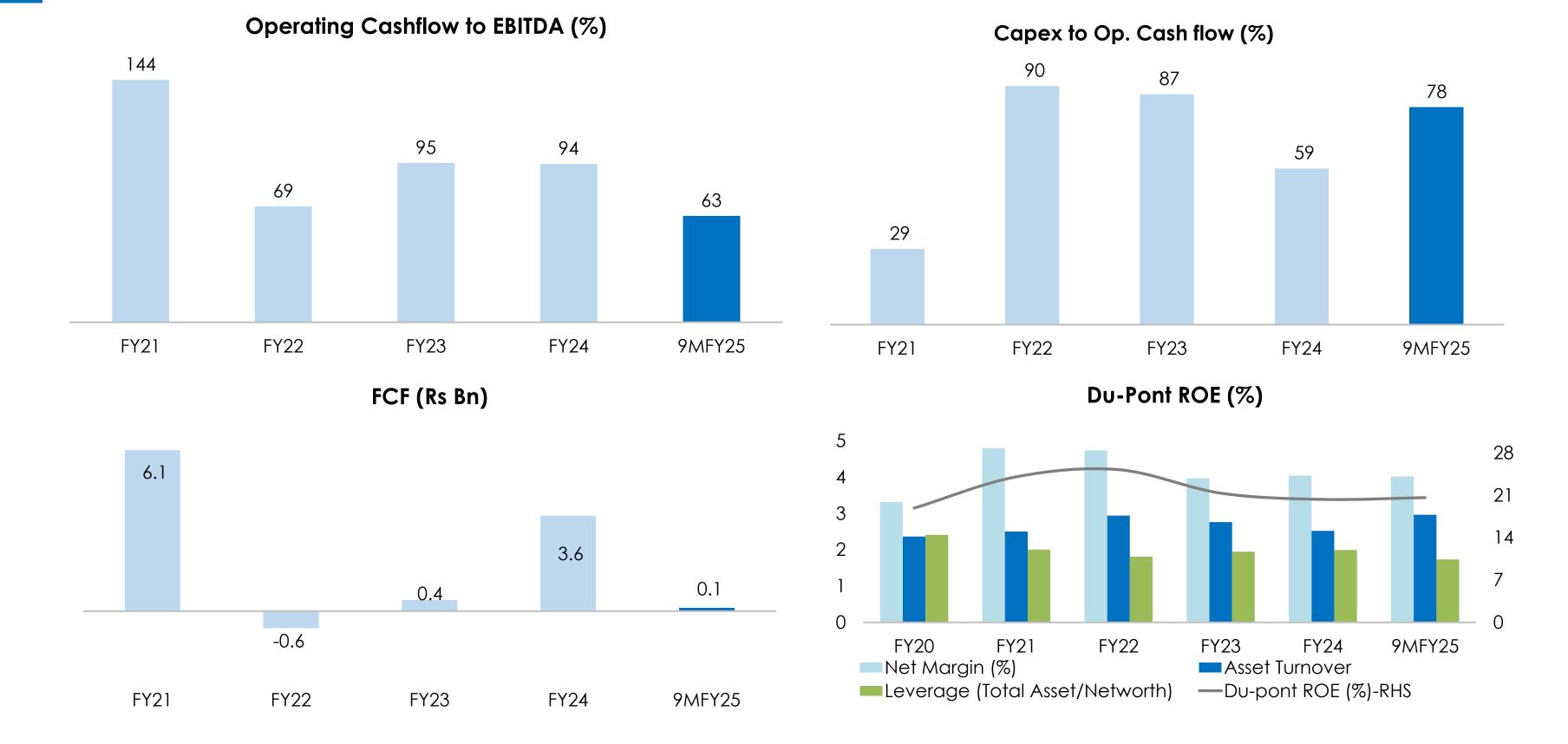


Note 1: This data is based on the Consolidated Financial data of the Company;

Note 2: Sales Volume and Financials are on consolidated basis and Net Profit is after Minority Interest







De-commoditizing Product Portfolio

Product Category	Application	FY21		FY22		FY23		FY24		9MFY25			Existing capacity	Proposed Capacity**				
		Sales Mix	Vol.	EBITDA/Ton	Sales Mix		EBITDA/Ton	Sales Mix	Vol.	EBITDA/Ton	Sales Mix	Vol.	EBITDA/Ton	Sales Mix	Vol.	EBITDA/Ton	(KTon)	(KTon)
		(%)	(KTon)	(Rs)	(%)	(KTon)	(Rs)											
Apollo Structural	Heavy*	6	95	4,721	7	121	7,422	7	162	7,534	9	247	8,188	9	212	7,544	748	1,032
	Light	21	352	5,649	19	336	6,683	18	407	5,134	16	421	5,760	16	379	4,430	955	1,023
	General	43	713	1,658	37	647	2,212	44	1,005	2,015	42	1,103	2,005	43	987	1,279	1,375	1,500
Apollo Z	Rust-proof	25	409	6,692	33	575	7,710	25	567	7,214	23	593	6,120	21	484	4,299	675	825
	Coated	-			0	0		2	39	5,731	5	125	6,483	6	149	4,995	300	300
Apollo Galv	Agri/Industrial	4	71	6,040	4	76	6,442	4	99	5,667	5	129	6,372	4	97	5,032	240	320
Total		100	1,640	4,138	100	1,755	5,386	100	2,280	4,481	100	2,618	4,553	100	2,308	3,403	4,293	5,000

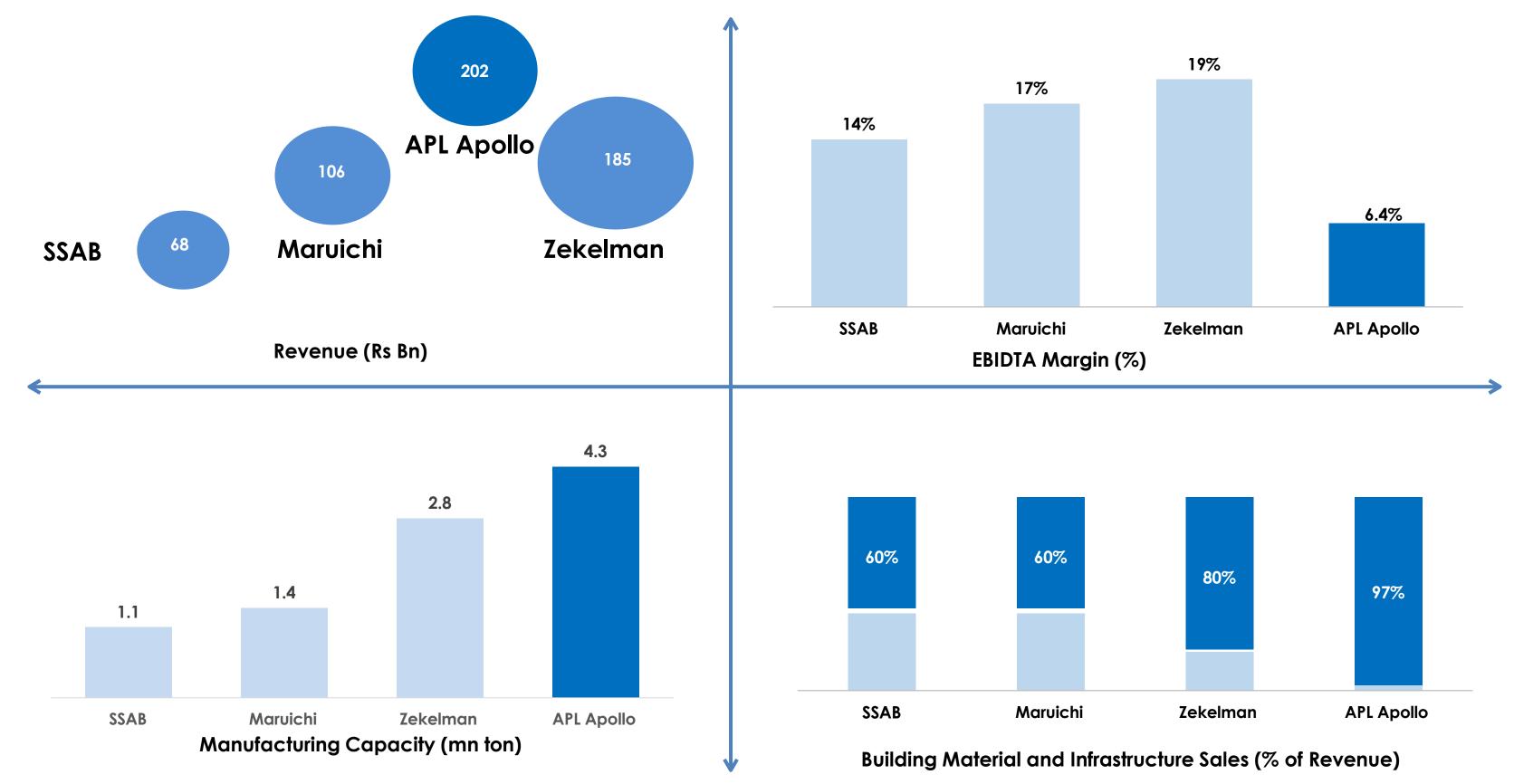
Standard products with EBITDA around Rs 2,000/ Ton

Value added products with EBITDA more than Rs 5,000/Ton

^{*}Heavy and super heavy segments has been combined into Heavy section

^{**} proposed capacity of 5Mn Ton to be completed by FY25

Global Peer Benchmarking



Profit & Loss Statement (Consol)

Particulars (Rs Mn)	Q3FY24	Q4FY24	Q1FY25	Q2FY25	Q3FY25	9MFY24	9MFY25
Sales Volume (K Ton)	604	679	721	758	828	1,940	2,308
Net Revenue	41,778	47,657	49,743	47,739	54,327	1,33,531	1,51,809
Raw Material Costs	35,854	41,326	42,697	42,419	46,623	1,14,846	1,31,739
Employee Costs	644	700	801	872	899	1,876	2,571
Other expenses	2,484	2,827	3,229	3,068	3,350	7,691	9,646
EBITDA	2,796	2,804	3,016	1,380	3,456	9,118	7,853
EBITDA/ton (Rs)	4,631	4,132	4,183	1,821	4,173	4,700	3,403
Other Income	150	186	247	148	216	563	611
Interest Cost	285	311	278	364	368	823	1010
Depreciation	471	466	465	469	503	1293	1437
Tax	535	508	589	158	631	1,945	1,378
Net Profit	1,655	1,704	1,932	538	2,170	5,620	4,639

Note 1: Sales Volume and Financials are on consolidated basis

Note 2: Trading revenue for Q3FY25 was Rs 4.5Bn

Balance Sheet & Cash flow (Consol)

Balance Sheet - Assets (Rs mn)	FY24	9MFY25
Cash & Bank Balance	11,430	5,471
Receivables	1,391	1,523
Inventories	16,379	14,672
Other current assets	4,237	4,200
Fixed assets (net)	32,336	35,840
Right to use Assets	1,103	1,583
Investments	1,027	1,426
Other assets/goodwill	3,964	3,705
Total Assets	71,868	68,421

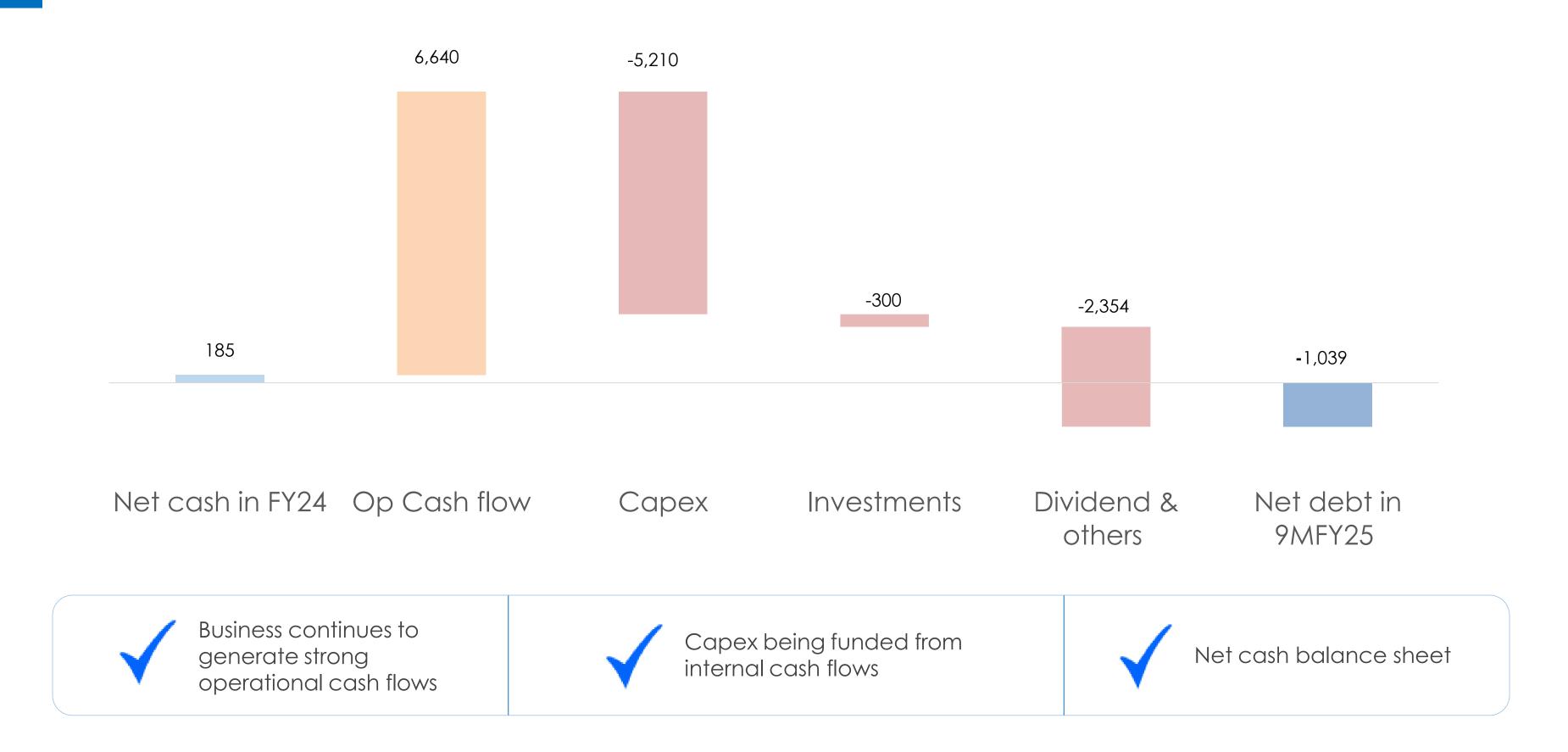
Balance Sheet - Liabilities (Rs mn)	FY24	9MFY25
Trade payables	19,816	17,728
Other current liabilities	1,757	1,492
Debt	11,245	6,510
Others	3,002	3,267
Minority Interest	0	0
Shareholders' funds	36,046	39,424
Total Equity & Liabilities	71,868	68,421

Cashflow Statement (Rs mn)	FY24	9MFY25
EBITDA	11,922	7,853
Change in receivables	-1	-132
Change in inventory	-1,595	1,708
Change in payables	3,846	-2,088
Change in other WC	-1,533	67
Tax	-2,180	-1,378
Others/Income	749	611
Operating cash flow	11,209	6,640
Capex	-6,618	-5,210
Investments	-44	-300
Interest	-941	-1,010
Free cash flow	3,605	120
Dividend payments	-1,387	-1,526
Capital increase	28	170
Others	372	12
Net change in cash flow	2,619	-1,224
Net debt beginning	-2,434	185
Net debt end	185	-1,039

^{*}Balance sheet and cash flow numbers for 9MFY25 are provisional

^{**} In this presentation we have classified Rs 0.23bn FD under cash and cash equivalents for 9MFY25 which has been classified under Other financial Assets due to maturity of less than 365 days

Cash Flow Bridge (Rs Mn)



APL APOLLO TUBES

Board of Directors

Sanjay Gupta
Chairman & Managing Director

Steel Industry veteran with 3 decades of experience



Vinay Gupta Director

More than 20 years of industry experience in the manufacturing and trading pipes, tubes and sheets.



Rahul Gupta Director

A promising entrepreneur with an experience of around 5 years in Steel Tubes

Manufacturing



Deepak Goyal Director-Operations

2 decades of professional experience in steel tube industry




Ashok Kumar Gupta Vice Chairman

Steel industry veteran with 4 decades of experience



Neeru Abrol Independent Director

A Chartered Accountant, having 4 decade of professional experience in various sectors | Worked for 26 Yr in SAIL



H.S. Upendra Kamath Independent Director

Former CMD of Vijaya
Bank. Having 4 decades
experience in the Indian
Banking Industry.



Asha Anil Agarwal Independent Director

Former Principal Chief Commissioner of Income Tax . Having 4 decades of rich experience in the Indian Revenue Service.



Dinesh Kumar Mittal

Independent Director


Former Indian Administrative Service (IAS) officer of 1977 batch (UP cadre) and Ex Secretary in Department of Financial Services (Ministry of Finance),



Rajeev Anand

Independent Director

Board member of DIC India Ltd. | Ex-Executive Chairman of Goodyear India limited



Our Leadership



Sanjay Gupta Chairman & Managing Director



Vinay Gupta Director



Rahul Gupta Director



Director-Operations



Chief Strategy Officer



Ravindra Tiwari Chief Sales & Marketing Officer



Chetan Khandelwal Chief Financial Officer



CK Singh Chief Operating Officer



Vaibhaav Sharma **Chief Information** Officer



Pankaj Sharma Chief Human Resources Officer



Vipul Jain Company Secretary



Utkarsh Dwivedi CEO **Dubai Operations**

APL APOLLO TUBES

Thank You

For further information, please contact:

Anubhav Gupta

APL Apollo Tubes Ltd Tel: +91 120 691 8000

Email: anubhav@aplapollo.com

Shubham Mittal

APL Apollo Tubes Ltd Tel: +91 120 691 8000

Email: shubhammittal@aplapollo.com

Deepak Goyal

APL Apollo Tubes Ltd Tel: +91 120 691 8000

Email: <u>deepakgoyal@aplapollo.com</u>

