#### SHRI LAKSHMI METAL UDYOG LIMITED

Corporate Identity Number: U85110DL1994PLC224835

Registered Office: 37, Hargobind Enclave, Vikas Marg, Delhi – 110092

#### Telephone: 91-11-22373437. Fax: 91-11-22373537.

Website: www.aplapollo.com; Email: shivam@aplapollo.com

Notice of Meeting of Unsecured Creditors of Shri Lakshmi Metal Udyog Limited scheduled to be held through Video Conferencing / Other Audio Visual Means ("VC"/ "OAVM") under the supervision of the Hon'ble National Company Law Tribunal

Day	Monday
Date	07 February, 2022
Time	12:30 P.M. IST
Venue*	Since the meeting is proposed to be held through Video Conferencing, physical venue of the meeting is not relevant/applicable

\* Please note that there shall be no meeting requiring physical presence at a common venue in view of the present circumstances on account of COVID-19 pandemic.

S. no.	Contents	Page No.
	Notice of the Meeting of Unsecured Creditors of Shri Lakshmi Metal Limited	4-14
1.	("the Company" or "the Amalgamating Company 1") along with	
	Instructions for attending the meeting through VC/ OAVM	
	Explanatory Statement under sections 230 and 232 of the Companies Act,	15-44
2.	2013 and the Companies (Compromises, Arrangements and Amalgamations)	
	Rules, 2016, and other applicable provisions, if any	
	Annexure-I - Scheme of Amalgamation and Arrangement between Shri	45-80
3.	Lakshmi Metal Udyog Limited, Apollo Tricoat Tubes Limited and APL	
	Apollo Tubes Limited and their respective shareholders and creditors ("Scheme")	
	("Scheme") Annexure-II – Copy of order of the Hon'ble National Company Law Tribunal	81-90
4.	in pursuance of which the meeting is to be convened	81-90
		01 101
5.	Annexure-III - Valuation Report issued by SSPA & Co., Chartered Accountants dated February 27, 2021.	91-101
6.	Annexure-IV - Fairness Opinion issued by Fortress Capital Management	102-108
0.	Services Private Limited dated February 27, 2021.	
	Annexure-V - Complaints Report dated July 07, 2021 submitted to BSE	109-114
7.	Limited by Amalgamating Company 2 and Amalgamated Company and	
	Complaints Report dated July 22, 2021 submitted to National Stock Exchange	
	of India Limited by Amalgamated Company.	
	Annexure-VI – Observation Letter/No Objection Letter dated August 02,	115-120
8.	2021 obtained from BSE Limited and National Stock Exchange of India	
	Limited.	101 100
	Annexure-VII – Report adopted by the respective Board of Directors Shri	121-132
9.	Lakshmi Metal Udyog Limited, Apollo Tricoat Tubes Limited and APL	
	Apollo Tubes Limited under Section 232(2)(c) of the Companies Act, 2013 as per the provisions of Section 232(2)(c) of the Companies Act, 2013.	
	Annexure-VIII - Copy of audited financial statements of Shri Lakshmi Metal	133-271
10.	Udyog Limited, Apollo Tricoat Tubes Limited and APL Apollo Tubes Limited	155-271
10.	as at March 31, 2021	
	Annexure-IX - Copy of financial statements of Apollo Tricoat Tubes Limited	272-288
	and APL Apollo Tubes Limited (provisional) as at September 30, 2021	00
11.	subjected to limited review by the Statutory Auditors and management	
	certified financial statements (provisional) of Shri Lakshmi Metal Udyog	
	Limited as on September 30, 2021	

S. no.	Contents	Page No.
12.	<b>Annexure-X-</b> Information in the format prescribed for abridged prospectus pertaining to the unlisted entity i.e., Shri Lakshmi Metal Udyog Limited involved in the Scheme as provided in Part E of Schedule VI of SEBI (Issue of Capital and Disclosure Requirements) Regulations, 2009	

Sd/-

# Ms. Deepa Krishan, Former Member (Technical) NCLT

# Chairperson of the meeting of Unsecured Creditors of

# Shri Lakshmi Metal Udyog Limited

Date: 27<sup>th</sup> day of December, 2021

Place: Delhi

#### Form No. CAA 2

#### (Pursuant to Section 230(3) of the Companies Act, 2013 and Rule 6 and 7 of the Companies (Compromises, Arrangements & Amalgamations) Rules, 2016)

### BEFORE THE NATIONAL COMPANY LAW TRIBUNAL,

#### **NEW DELHI BENCH**

#### COMPANY APPLICATION NO. CA(CAA) /107/(ND)/ OF 2021

In the Matter of the Companies Act, 2013 (18 of 2013)

And

In the matter of Scheme of Amalgamation and Arrangement between

Shri Lakshmi Metal Udyog Limited (hereinafter referred to as "Shri Lakshmi")

Company registered under the Companies Act, 1956

Having its registered office at:

37, Hargobind Enclave, Vikas Marg, Delhi – 110092

CIN: U85110DL1994PLC224835

#### And

Apollo Tricoat Tubes Limited (hereinafter referred to as "Apollo Tricoat")

Company registered under the Companies Act, 1956

Having its registered office at:

37, Hargobind Enclave, Vikas Marg, Delhi – 110092

CIN: L74900DL1983PLC014972

(Amalgamating Company 2 / Applicant Company 2)

(Amalgamating Company 1 /

Applicant Company 1)

And

APL Apollo Tubes Limited (hereinafter referred to as "APL Apollo") Company registered under the Companies Act, 1956 Having its registered office at: 37, Hargobind Enclave, Vikas Marg, Delhi – 110092 CIN: L74899DL1986PLC023443 (Amalgamated Company / Applicant Company 3)

And

Their Respective Shareholders and Creditors

# NOTICE CONVENING THE MEETING OF THE UNSECURED CREDITORS OF SHRI LAKSHMI METAL UDYOG LIMITED

To,

The Unsecured Creditors of Shri Lakshmi Metal Udyog Limited

Notice is hereby given that the Hon'ble National Company Law Tribunal, New Delhi ("NCLT") vide its Order dated November 30, 2021 (date of pronouncement), inter alia, has directed for convening of a meeting of Unsecured Creditors of Shri Lakshmi Metal Udyog Limited through VC / OAVM with the facility of E-voting during the meeting in compliance with the General Circular No. 17/2020 dated April 13, 2020 read with General Circular No. 22/2020 dated June 15, 2020 read with General Circular No. 33/2020 dated September 28, 2020 read with General Circular No. 39/2020 dated December 31, 2020 read with General Circular No. 10/2021 dated June 23, 2021 and General Circular No. 20/2021 dated December 8, 2021issued by the Ministry of Corporate Affairs, Government of India (collectively referred to as "MCA Circulars"), for the purpose of considering and, if thought fit, approving, with or without modification, the proposed Scheme of Amalgamation and Arrangement between Shri Lakshmi, Apollo Tricoat and APL Apollo and their respective shareholders and creditors. In the said meeting the following business will be transacted:

In pursuance of the said NCLT Order and as directed therein, further notice is hereby given that a meeting of unsecured creditors of the Amalgamating Company 1 will be held on Monday, February 07, 2022 at 12:30 P.M IST by way of VC / OAVM ("**Meeting**") following the operating procedures (with requisite modifications as may be required) referred to in MCA Circulars. At the Meeting, the following resolution will be considered and if thought fit, be passed under section 230 to 232 and other applicable provisions of the Companies Act, 2013 by requisite majority:

"RESOLVED THAT pursuant to the provisions of Sections 230 to 232 and other applicable provisions of the Companies Act, 2013 read with the Companies (Compromises, Arrangements and Amalgamations) Rules, 2016 and related circulars and notifications thereto as applicable under the Companies Act, 2013 (including any statutory modification or re-enactment or amendment thereof) and subject to the relevant provisions of any other applicable laws and the clauses of the Memorandum and Articles of Association of Shri Lakshmi Metal Udyog Limited and subject to the approval by the requisite majority of the equity shareholders of Shri Lakshmi Metal Udyog Limited, and subsequent approval of the NCLT and subject to such other consents, approvals, permissions and sanctions being obtained from appropriate authorities to the extent applicable or necessary and subject to such conditions and modifications as may be prescribed or imposed by NCLT or by any regulatory or other authorities, while granting such consents, approvals, permissions and sanctions, which may be agreed to by the Board of Directors of the Company (hereinafter referred to as "the Board", which term shall be deemed to mean and include one or more Committee(s) constituted/to be constituted by the Board or any person(s) which the Board may nominate to exercise its powers including the powers conferred by this resolution), approval of the unsecured creditors be and is hereby accorded to the Scheme.

**RESOLVED FURTHER THAT** Restructuring Committee as constituted by the Board of the Amalgamating Company 1, be and is hereby authorized to do all such acts, deeds, matters and things, as it may, in its absolute discretion deem requisite, desirable, appropriate or necessary to give effect to this resolution and effectively implement the arrangements embodied in the Scheme and to accept such modifications, amendments, limitations and/or conditions, if any, which may be required and/or imposed by the NCLT and/or any other authority(ies) while sanctioning the Scheme or by any authority(ies) under law, or as may be required for the purpose of resolving any doubts or difficulties that may arise including

passing of such accounting entries and/or making such adjustments in the books of accounts as considered necessary in giving effect to the Scheme, as the Restructuring Committee may deem fit and proper without being required to seek any further approval of the members or otherwise to the end and intent that the members shall be deemed to have given their approval thereto expressly by the authority of this resolution."

**Take Further Notice** that in pursuance of the said order, a meeting of the unsecured creditors of Shri Lakshmi Metal Udyog Limited is scheduled to be held through VC / OAVM on Monday, February 07, 2022 at 12:30 P.M IST, when you are requested to attend.

**TAKE FURTHER NOTICE** that in compliance with the NCLT Order and the provisions of (a) Section 230(4) read with Section 108 of the Companies Act, 2013 and the rules made thereunder; and (b) Secretarial Standards – 2 issued by the Institute of Company Secretaries of India, the Amalgamating Company 1 has provided the facility of voting through electronic voting system ("**e-voting**") during the Meeting, so as to enable the unsecured creditors to consider and approve the Scheme by way of the aforesaid resolution. Accordingly, voting by unsecured creditors of the Amalgamating Company 1 to the Scheme shall be carried out through e-voting during the Meeting to be held on Monday, February 07, 2022.

**TAKE FURTHER NOTICE** that Central Depository Services (India) Limited ("CDSL") shall be providing the facility of e-voting during the Meeting, and participation in the Meeting through VC/ OAVM.

**TAKE FURTHER NOTICE** that in terms of the said NCLT Order, the voting rights of unsecured creditors shall be in proportion to the principal amount due to them as on *June 30*, *2021*, being the cut-off date ("**Cut-off Date**"). The unsecured creditors are requested to read the instructions for e voting during the meeting in the Notes below carefully.

**TAKE FURTHER NOTICE** that since the physical attendance of unsecured creditors has been dispensed with in pursuance to NCLT Order, there is no requirement of appointment of proxies. Accordingly, the facility of appointment of proxies by unsecured creditors will not be available for the Meeting and hence, the Proxy Form and Attendance Slip are not annexed to this Notice. However, in pursuance of Section 112 and 113 of the Companies Act, 2013 authorized representatives of the unsecured creditors may be appointed for the purpose of participation in the meeting through VC/ OAVM facility and e-voting during the Meeting provided an authority letter/ power of attorney by the Board of Directors or a certified copy of the resolution passed by its Board of Directors or other governing body authorizing such representative to attend and vote at the Meeting through VC/ OAVM on its behalf along with the attested specimen signature of the duly authorized signatory(ies) who are authorized to vote is emailed to the Scrutinizer at <u>corpsrassociates@gmail.com</u> with a copy marked to <u>shivam@aplapollo.com</u> before the commencement of the Meeting.

A copy of the Scheme, the Explanatory Statement under Sections 230, 232 and 102 of the Companies Act, 2013 read with Rule 6 of the Companies (Compromises, Arrangements and Amalgamations) Rules, 2016, along with the enclosures as indicated in the Index, are enclosed herewith. A copy of this Notice and the accompanying documents will be placed on the website of the Company viz. www.aplapollo.com and will also be available on the website of BSE Limited (BSE) and National Stock Exchange of India Limited (NSE) at <u>www.bseindia.com</u> and <u>www.nseindia.com</u> and also on the website of CDSL at <u>www.evotingindia.com</u>.

Copies of this Notice which include Scheme and Explanatory Statement under Section 230, 232 and 102 of the Companies Act, 2013 can be obtained free of charge from the Registered Office of the Amalgamating Company 1 and/or from the office of the Advocate at Agarwal Law Associates, 34, FF, Babar Lane, Bengali Market, New Delhi-110001.

NCLT has appointed Ms. Deepa Krishan to act as the Chairperson of the said Meeting including any adjournment(s) thereof.

The Scheme of Amalgamation and Arrangement, if approved at the Meeting, will be subject to the subsequent approval of the NCLT and any other approvals as may be required.

The voting results of the meeting shall be announced by the Chairperson not later than 48 (forty eight) hours of the conclusion of the Meeting upon receipt of Scrutinizer's report and the same shall be displayed on the website of the Company www.aplapollo.com and on the website of CDSL <u>www.evotingindia.com</u>, being the agency appointed by the Company to provide the voting facility to the unsecured creditors, as aforesaid, as well as on the notice board of the Amalgamating Company 1 at its Registered Office and Corporate Office besides being notified to NSE and BSE, the stock exchanges, where shares of the Amalgamating Company 1 are listed.

In accordance with the provisions of Sections 230-232 of the Act, the Scheme shall be considered approved by the unsecured creditors only if the Scheme is approved by majority of persons representing three-fourth in value of the unsecured creditors, of the Amalgamating Company 1, voting through e voting facility during the meeting to be conducted through VC/OAVM.

Sd/-

Ms. Deepa Krishan

Former Member (Technical) NCLT

The Chairperson appointed for the Meeting of Unsecured Creditors of Shri Shri Lakshmi Metal Udyog Limited

Dated: 27<sup>th</sup> day of December, 2021

Place: Delhi

#### Notes:

- In view of the ongoing COVID-19 pandemic, social distancing norms to be followed and pursuant to MCA Circulars, and in compliance with the provisions of the Companies Act, 2013 read with the NCLT Order, this Meeting is being held by VC/ OAVM without physical presence of the Unsecured Creditors at a common venue, as per applicable procedures mentioned in the MCA Circulars, for the purpose of considering, and if thought fit, approving, the Scheme of Amalgamation and Arrangement under the provisions of sections 230 to 232 of the Companies Act, 2013 and rules made thereunder.
- Explanatory Statement under sections 230, 232 and 102 of the Companies Act, 2013 read with the Companies (Compromise, Arrangements and Amalgamations) Rules, 2016 to the Notice, is annexed hereto and forms part of the Notice.
- 3. Central Depository Services (India) Limited (CDSL) is appointed to provide the facility for convening the meeting through VC and to provide e-voting facility during the meeting; to handle and supervise the entire process of holding the meeting through VC and e-voting during the meeting in a secured manner.
- Unsecured Creditors will be able to attend the Meeting on Monday, February 07, 2022 at 12:30 P.M IST through VC/ OAVM or view the live webcast by logging on to the evoting website of CDSL at <u>www.evotingindia.com</u> by using their e-voting login credentials.
- 5. Voting rights shall be reckoned on the basis of the proportion of the principal amount due to Unsecured Creditors as on *June 30, 2021* being the cut-off date ("**Cut-off Date**").
- 6. In compliance with the NCLT Order, the attendance of the Unsecured Creditors participating through VC/ OAVM shall be counted for the purpose of reckoning the quorum.
- 7. In terms of the directions contained in the Order, "the quorum of the meeting shall be 40 Unsecured Creditors of the Amalgamating Company 1). In case the required quorum for the Meeting is not present at the commencement of the Meeting, then the Meeting shall be adjourned by half an hour (i.e., 30 minutes) and thereafter, the persons present shall be deemed to constitute the quorum, however, the requirement of Section 230(6) of the Act

shall be complied with regard to the agreement to the scheme by majority of persons representing 75% in value.

- 8. In terms of the MCA Circulars since the physical attendance of Unsecured Creditors has been dispensed with, there is no requirement of appointment of proxies. Accordingly, the facility of appointment of proxies by Unsecured Creditors will not be available. However, in pursuance of Section 112 and Section 113 of the Act, representatives of the institutional/ corporate Unsecured Creditors may be appointed for the purpose of voting through e-Voting, for participation in the meeting through VC Facility.
- 9. Institutional/ Corporate Unsecured Creditors (i.e. other than individuals/HUF, NRI, etc) of Amalgamating Company 1 are entitled to appoint an authorized representative for the purpose of participating and / or voting during the Meeting held through VC. Further, such Institutional/ Corporate Unsecured Creditors (i.e. other than individuals, HUF, NRI, etc.) are required to send scanned certified copy (.pdf file) of the relevant resolution/ authority letter / power of attorney together with attested specimen signature of the duly authorized representatives who are authorized to vote, to the Scrutinizer at corpsrassociates@gmail.com from their registered email address with a copy marked to shivam@aplapollo.com, no later than 48 hours before the scheduled time of the Meeting.
- 10. The authorized representative of the Unsecured Creditor (in case such Unsecured Creditor is a corporate member) should additionally e-mail copy of their valid and legible identity proof (.pdf file) issued by a statutory authority (i.e. PAN Card / Aadhaar Card / Passport / Driving License / Voter ID Card) to the Scrutinizer at corpsrassociates@gmail.com from their registered email address with a copy marked to shivam@aplapollo.com, no later than 48 hours before the scheduled time of the Meeting.
- 11. Ms. Shruti Rawat, PCS has been appointed by the NCLT, as the Scrutinizer to scrutinize the votes cast through e-voting during the Meeting.
- 12. The Scrutinizer's decision on the validity of e-voting during the meeting will be final. The Scrutinizer appointed for Voting Process will submit his report to the NCLT appointed Chairman of the meeting or a person authorized by him upon completion of scrutiny, in a fair and transparent manner, of voting not later than forty eight hours from the conclusion of the voting. The Chairperson or a person authorized by her shall announce the results of e-voting and the results shall be placed on the website of

Company and at the Registered Office of the Company. The Resolution, if approved by the requisite majority, shall be deemed to have been passed on February 07, 2022.

- 13. The Notice convening the meeting, the date of dispatch of the Notice and the Explanatory Statement, amongst others, will be published through advertisement in Delhi editions of "Business Standard" both English and Hindi edition.
- 14. The relevant documents referred in the Notice and the Explanatory Statement are open for inspection by the Unsecured Creditors electronically up to the conclusion of the Meeting and physically at the Registered Office of the Amalgamating Company 1 on all working days, except Saturdays and Sundays, between 11:00 A.M. IST and 1:00 P.M. IST up to the date of the Meeting. Those Unsecured Creditors who wish to inspect such documents electronically may write an e-mail to <u>shivam@aplapollo.com</u>.
- 15. Unsecured Creditors who would like to express their views at the Meeting may register themselves as a speaker by sending their request from their registered email id mentioning their name, address and PAN at <a href="mailto:shivam@aplapollo.com">shivam@aplapollo.com</a> by February 01, 2021. The Unsecured Creditors who do not wish to speak during the Meeting but have queries may send their queries from their registered email id mentioning their name, address and PAN at shivam@aplapollo.com. These queries will be replied to by the Company suitably by email.
- 16. Those Unsecured Creditors who have registered themselves as speakers will only be allowed to express their views/ask questions during the meeting for a maximum time of 3 (three) minutes each, once the floor is open for queries. The Company reserves the right to restrict the number of speakers and number of questions depending on the availability of time for the Meeting.
- 17. This Notice is being sent to the Unsecured Creditors by electronic mode to those whose e-mail address are registered with the Company. However, in case a Unsecured Creditor wishes to receive a physical copy of the Notice, he/she is requested to send an e-mail from their registered email ID to <a href="mailto:shivam@aplapollo.com">shivam@aplapollo.com</a> or a letter addressed to Ms. Surbhi Arora CS, Compliance Officer of the Amalgamating Company 1, at 37, Hargobind Enclave, Vikas Marg, Delhi 110092 by duly quoting his/her name, address and PAN. For Unsecured Creditors whose e-mail address is registered but who have

requested for physical copy of the Notice or whose e-mail address is not registered, the physical copy of the Notice is being sent by permitted mode.

- 18. In compliance with the NCLT Order, the Notice is being sent to all the Unsecured Creditors of the Amalgamating Company as on *June 30, 2021*, i.e. cut-off date for dispatch of Notice. This Notice of the Meeting is also displayed / posted on the website of the Amalgamating Company 1 at www.aplapollo.com, Stock Exchanges' website (www.bseindia.com and www.nseindia.com) and on the website of CDSL at www.evotingindia.com.
- 19. The Instructions to attend and vote electronically are as under:-

i. Unsecured Creditors should log on to the e-voting website <u>www.evotingindia.com</u> by using their e-voting login credentials (*To be sent separately*), to attend the Meeting on Monday, February 07, 2022 at 12:30 P.M IST and vote.

ii. Click on Shareholders/ Members.

iv. Enter your User ID (To be sent separately)

v. Next enter the Image Verification as displayed and Click on Login.

vi. Enter your password (To be sent separately)

vii. After entering these details appropriately, click on "SUBMIT" tab.

viii. Select the EVSN of the Company as registered in the e-Voting system (<u>www.evotingindia.com</u>) on which you choose to vote.

ix. On the voting page, you will see "RESOLUTION DESCRIPTION" and against the same the option "YES/NO" for voting. Select the option YES or NO as desired. The option YES implies that you assent to the Resolution and option NO implies that you dissent to the Resolution.

x. Click on the "RESOLUTIONS FILE LINK" if you wish to view the entire Resolution details.

xi. After selecting the resolution you have decided to vote on, click on "SUBMIT". A confirmation box will be displayed. If you wish to confirm your vote, click on "OK", else to change your vote, click on "CANCEL" and accordingly modify your vote.

xii. Once you "CONFIRM" your vote on the resolution, you will not be allowed to modify your vote.

xiii. You can also take out print of the voting done by you by clicking on "Click here to print" option on the Voting page.

If you have any queries or issues regarding e-Voting from the CDSL e-Voting System, you can write an email to helpdesk.evoting@cdslindia.com or contact at 022- 23058738 and 022- 23058542/43.

All grievances connected with the facility for voting by electronic means may be addressed to Mr. Rakesh Dalvi, Sr. Manager, (CDSL) Central Depository Services (India) Limited, A Wing, 25th Floor, Marathon Futurex, Mafatlal Mill Compounds, N M Joshi Marg, Lower Parel (East), Mumbai

**Enclosures:** as above

# BEFORE THE NATIONAL COMPANY LAW TRIBUNAL, NEW DELHI BENCH

#### COMPANY APPLICATION NO. CA(CAA)-107/(ND)/2021

In the Matter of the Companies Act, 2013 (18 of 2013)

And

In the Matter of Sections 230 – 232 and other applicable provisions of the Companies Act, 2013 read with Companies (Compromises, Arrangements, Amalgamations) Rules, 2016

And

In the matter of Scheme of Amalgamation and Arrangement between

Shri Lakshmi Metal Udyog Limited (hereinafter referred to as "Shri Lakshmi")

Company registered under the Companies Act, 1956

Having its registered office at:

37, Hargobind Enclave, Vikas Marg, Delhi – 110092

CIN: U85110DL1994PLC224835

#### And

Apollo Tricoat Tubes Limited (hereinafter referred to as "Apollo Tricoat")

Company registered under the Companies Act, 1956

Having its registered office at:

37, Hargobind Enclave, Vikas Marg, Delhi – 110092

CIN: L74900DL1983PLC014972

(Amalgamating Company 1 /

Applicant Company 1)

(Amalgamating Company 2 / Applicant Company 2)

And

APL Apollo Tubes Limited (hereinafter referred to as "APL Apollo")
Company registered under the Companies Act, 1956
Having its registered office at:
37, Hargobind Enclave, Vikas Marg, Delhi – 110092
CIN: L74899DL1986PLC023443

(Amalgamated Company /

Applicant Company 3)

And

Their Respective Shareholders and Creditors

# EXPLANATORY STATEMENT UNDER SECTION 230 to 232 AND SECTION 102 OF THE COMPANIES ACT, 2013 READ WITH RULE 6 OF THE COMPANIES (COMPROMISES, ARRANGEMENTS AND AMALGAMATIONS) RULES, 2016 TO THE NOTICE OF THE NATIONAL COMPANY LAW TRIBUNAL CONVENED MEETING OF THE UNSECURED CREDITORS OF SHRI LAKSHMI METAL UDYOG LIMITED

Pursuant to the NCLT Order dated November 30, 2021 (date of pronouncement) in Company Scheme Application No. CA(CAA)-107/(ND)/2021 passed by the Hon'ble National Company Law Tribunal, New Delhi Bench ("NCLT"), a meeting of the unsecured creditors of Shri Lakshmi Metal Udyog Limited, is being convened by way of VC/ OAVM on Monday, February 07, 2022 at 12:30 P.M IST ("Meeting"), for the purpose of considering and if thought fit, approving with or without modification, the arrangement embodied in the Scheme of Amalgamation and Arrangement between Shri Lakhsmi, Apollo Tricoat and APL Apollo and their respective members and creditors ("Scheme") for amalgamation and Arrangement is enclosed as Annexure I.

The meeting of equity shareholders and secured creditors of the Amalgamating Company 1 is being held on Monday, February 07, 2022 at 10:00 A.M IST and 11:30 A.M IST respectively for approval of Scheme as per NCLT Order dated November 30, 2021.

This statement explaining the terms of the Scheme is being furnished, inter alia, as required under section 230(3) of the Companies Act, 2013 along with the Notice dated December 27, 2021 of the Meeting.

- The Board of Directors of the Amalgamating Company 1 at its meeting held on February 27, 2021, approved the Scheme.
- 2. List of the companies/parties involved in the Scheme of Amalgamation and Arrangement:
  - A. Shri Lakshmi Metal Udyog Limited
  - B. Apollo Tricoat Tubes Limited
  - C. APL Apollo Tubes Limited
- 3. Details of the companies/parties to the Scheme:

#### A. Shri Lakshmi Metal Udyog Limited

- a. Shri Lakshmi Metal Udyog Limited ("Shri Lakshmi" or "Amalgamating Company 1") was incorporated on the 25th day of April 1994 under the provisions of the Companies Act, 1956 as a private limited company which was later on converted into public limited company on 13<sup>th</sup> day of January 1995. Registered Office of Shri Lakshmi is currently situated at 37, Hargobind Enclave, Vikas Marg, Delhi 110092. Amalgamating Company 1 is engaged in the business of production of ERW steel tubes and GP coils.
- b. The main objects of the Amalgamating Company 1 are set out in the Memorandum of Association which are as under:
  - i. "To carry on the business as manufacturers, exporters, importers, commission Agent, buying and selling agents, representatives of manufacturer, sellers and dealers in all kinds and varieties of Iron and Steel, Scraps, Steel converters, Steel tubes, plastic tubes, rollers, ferrous and non ferrous metal founders, fabricators, Sheet metal grinders, P S Tanks, Tubular poles, steel structures, stamping and pressing of sheet metal."

**c**. The authorised, issued, subscribed and paid-up share capital of the Amalgamating Company 1 as on September 30, 2021 was as set out below:

Particulars	Amount (in Rs.)
Authorised Share Capital	
70,00,000 Equity Shares of Rs.10/- each	7,00,00,000
Total	7,00,00,000
Issued, Subscribed and Paid-up Share	
Capital	
58,95,000 Equity Shares of Rs.10/- each	5,89,50,000
Total	5,89,50,000

There is no change in the authorised, issued, subscribed and paid-up share capital of the Amalgamating Company 1 subsequent to September 30, 2021.

d. The details of the present promoter(s) and directors of the Amalgamating Company 1 along with their addresses are as follows:

#### i. Promoter(s) and Promoter Group

S. No.	Name	Address
1	APL Apollo Tubes Ltd	37, Hargobind Enclave, Vikas Marg, Delhi – 110092

#### ii. Directors

S. No.	Name	Address	DIN No.	Date of Appointment
1	Sanjay Gupta	G-8, Maharani Bagh, , Delhi-110065	00233188	28/04/2008
2	Vinay Gupta	H-5, Maharani Bagh, ,	00005149	29/09/2009

S. No.	Name	Address	DIN No.	Date of Appointment
		Delhi-110065		
3	Neeru Abrol	K-3 Lajpat Nagar –III, New Delhi-110024	01279485	08/11/2019
4	Romi Sehgal	E-103, The Residency, Ardee City, Sector 5, Gurgaon, Haryana	03320454	24/05/2018

e. The amount due to Secured Creditors and Unsecured Creditors of the Amalgamating Company 1 as on June 30, 2021 is INR 2,34,89,129/- and INR 2,53,76,89,657/-

#### **B.** Apollo Tricoat Tubes Limited

- a. Apollo Tricoat Tubes Limited ("Apollo Tricoat" or "Amalgamating Company 2") was incorporated on the 12<sup>th</sup> day of January 1983 under the provisions of the Companies Act, 1956 as a public limited company. Registered Office of Shri Lakshmi is currently situated at 37, Hargobind Enclave, Vikas Marg, Delhi 110092. Amalgamating Company 2 is primarily engaged in business of production of steel designer roofing, fencing, steel door-frames, designer hand railing etc.
- b. The equity shares of Amalgamating Company 2 are listed on BSE Limited ("BSE").
- c. The main objects of the Amalgamating Company 2 are set out in the Memorandum of Association which are as under:
  - i. "To manufacture the TriCoat Tubes in three variants SureCoat, DureCoat and SuperCoat with the advanced Galvant Technology and to carry on in India and elsewhere the trade or business of manufacturing, prospecting, raising, operating, buying, selling, importing, exporting, purchasing, factoring, otherwise dealing in iron & steel and ferrous and non-ferrous metals of all qualities, grades, types and kinds, as iron mongers, iron masters,

steel makers and steel converters and/or all products made of Iron and Steel, Iron-ore and other alloys including zinc or/ and colour quoted steel, coils, sheets, pipes and tubes and other materials in any variants, using advanced technology, machinery or equipments required for manufacture of such item.

- ii. To carry on the business as manufacturers of Iron, steel or other metal pipes, seamless pipes, sheets, rods and other products of iron, steel or other metals now known or that may hereafter be invented as also to carry on the business of ironmasters, iron founders, metal workers, steel makers and steel converters and to purchase or otherwise acquire, set up, erect, maintain, reconstruct and adapt any offices, workshops, plant, machinery and other things found necessary or convenient for the purpose of the Company.
- iii. To provide the technical and management consultancy services, both in India and abroad, for design, application, development, production, fabrication, operation, promotion, marketing and use of products out of stainless steel, aluminum sheets, ceramic, wood, leather, glass, acrylic, plastic, wax and other metal / alloys sheet required and/or used in the house hold / official goods, architectural, construction automobiles, railway transport and other allied sectors."
- d. The authorised, issued, subscribed and paid-up share capital of the Amalgamating Company 2 as on September 30, 2021 was as set out below:

Particulars	Amount (in Rs.)
Authorised Share Capital	
7,50,00,000 Equity Shares of Rs.2/- each	15,00,00,000
Total	15,00,00,000
Issued, Subscribed and Paid-up Share	
Capital	
6,08,00,000 Equity Shares of Rs.2/- each	12,16,00,000

Total	12,16,00,000

There is no change in the authorised, issued, subscribed and paid-up share capital of the Amalgamating Company 2 subsequent to September 30, 2021.

e. The details of the present promoter(s) and directors of the Amalgamating Company 2 along with their addresses are as follows:

#### i. Promoter(s) and Promoter Group

S. No.	Name	Address
1	Shri Lakshmi Metal Udyog Limited	37, Hargobind Enclave, Vikas Marg, Delhi – 110092
2	Rahul Gupta	G-8, Maharani Bagh, Delhi-110065

#### ii. Directors

S.	Name	Address	DIN No.	Date of
No.				Appointment
1	Vinay Gupta	H-5, Maharani Bagh, , Delhi-110065	00005149	23/10/2020
2	Bharat Bhushan Sahny	B-22, Dayanand Colony, Lajpat Nagar- 4, New Delhi- 110024	00014334	28/02/2014
3	Neeru Abrol	K-3, Lajpat Nagar-3, Delhi- 110024	01279485	20/01/2020
4	Romi Sehgal	E-103, The Residency, Adree City, Sector 52 Gurgaon122003	03320454	01/02/2020
5	Anilkumar Bansal	S-34, Greater Kailash-II, Delhi-110048	06752578	11/06/2018
6	Rahul Gupta	G-8, Maharani Bagh, Delhi- 110065	07151792	04/05/2018

f. The amount due to Secured Creditors and Unsecured Creditors of the Amalgamating Company 2 as on June 30, 2021 is INR 59,04,73,624/- and INR

1,45,59,46,728/-

#### C. APL Apollo Tubes Limited

- a. APL Apollo Tubes Limited ("APL Apollo" or "Amalgamated Company") was incorporated on the 24th day of February 1986 under the provisions of the Companies Act, 1956 as a private limited company which was later on converted into public limited company on 19<sup>th</sup> day of October 1993. Registered Office of Shri Lakshmi is currently situated at 37, Hargobind Enclave, Vikas Marg, Delhi – 110092. Amalgamated Company is primarily engaged in the business of production of ERW steel tubes.
- b. The equity shares of Amalgamated Company are listed on BSE and National Stock Exchange of India Limited ("NSE").
- c. The main objects of the Amalgamated Company are set out in the Memorandum of Association which are as under:
  - *i. "To manufacture, fabricate, forging, produce export, import, buy sell, let on hire, exchange, alter, improve, prepare for market and deal in all kinds of steel tubes and pipes.*
  - *ii.* To carry on the business of iron masters, steel, makers, steel converters, melters, iron and steel founders and iron manufacturers.
  - *iii.* To carry on the business of manufacture, exporter, importers, buying, selling and dealers in all raw materials used in the manufacture, of all type of steel tube and pipes.
  - *iv.* To acquire and utilize machinery plant and equipment for the manufacture of *iron and steel products.*"
- d. The authorised, issued, subscribed and paid-up share capital of the Amalgamated Company as on September 30, 2021 was as set out below:

|--|

Authorised Share Capital	
37,50,00,000 Equity Shares of Rs.2/- each	75,00,00,000
Total	75,00,00,000
Issued, Subscribed and Paid-up Share	
Capital	
24,97,92,000 Equity Shares of Rs.2/- each	49,95,84,000
Total	49,95,84,000

There is no change in the authorised share capital subsequent to September 30, 2021. However, the issued, subscribed and paid-up share capital of the Amalgamated Company has increased to Rs. 50,02,11,000 pursuant to issue of 313500 equity shares of Rs, 2 each to eligible employees under ESOP scheme on November 17, 2021.

e. The details of the present promoter(s) and directors of the Amalgamated Company along with their addresses are as follows:

S. No.	Name	Address
1	Sanjay Gupta	G-8, Maharani Bagh, , Delhi-110065
2	Veera Gupta	C-380, Yojna Vihar, Delhi, 110092, Delhi
3	Rahul Gupta	G-8, Maharani Bagh, Delhi-110065
4	Rohan Gupta	G-8, Maharani Bagh, , Delhi-110065
5	APL Infrastructure Private Limited	36, Kaushambi, Near Anand Vihar Terminal behind Wave Cinema Ghaziabad UP 201010

i. Promoter(s) and Promoter Group

ii. Directors

<b>S.</b>	Name	Address	DIN No.	Date of
No.				Appointment
1	Sanjay Gupta	G-8, Maharani Bagh, , Delhi-110065	00233188	02/09/2003
2	Vinay Gupta	H-5, Maharani Bagh, , Delhi-110065	00005149	16/05/2008
3	Virendra Singh Jain	B-12, 'Saket', 2nd Floor Gyan Bharti School Lane, South Delhi-110017	00253196	28/01/2017
4	Neeru Abrol	K-3 Lajpat Nagar –III, New Delhi-110024	01279485	24/03/2015
5	Abhilash Lal	H. No. C-192, DLF Ph-2, Belvedere Park Towers, Gurgaon-122002	03203177	12/02/2014
6	Romi Sehgal	E-103, The Residency, Ardee City, Sector 5, Gurgaon, Haryana	03320454	13/08/2016
7	Anilkumar Bansal	S-34, Greater Kailash, New Delhi – 110048	06752578	04/08/2014
8	Ashok Kumar Gupta	C-380, Yojna Vihar, Delhi, 110092, Delhi	01722395	19/10/2011
9	Ameet Kumar Gupta	78-A/1, Friends Colony (East), New Delhi-110065	00002838	06/08/2021
10	Rahul Gupta	G-8, Maharani Bagh, Delhi- 110065	07151792	06/08/2021

f. The amount due to Secured Creditors and Unsecured Creditors of the Amalgamated Company as on June 30, 2021 is INR 2,50,66,99,767/- and INR 10,80,75,19,857/-

#### 4. Relationship subsisting between the companies who are parties to the Scheme

The Amalgamating Company 1 is wholly-owned subsidiary of the Amalgamated Company. The Amalgamating Company 2 is subsidiary of Amalgamating Company 1 and step down subsidiary of Amalgamated Company.

- 5. Details of the Board meeting at which the Scheme was approved by the Board of Directors of the Amalgamating Company 1, Amalgamating Company 2 and Amalgamated Company respectively, including the names of the Directors who voted in favour of the resolution, who voted against the resolution and who did not vote or participate on such resolution
  - A. All directors of the Amalgamating Company 1, namely, Mr. Sanjay Gupta, Mr. Vinay Gupta, Mrs. Neeru Abrol and Mr. Romi Sehgal had attended the Board meeting held on February 27, 2021 and had unanimously approved the Scheme.
  - B. All directors of the Amalgamating Company 2 except Shri Vinay Gupta had attended the Board meeting held on February 27, 2021 and had unanimously approved the Scheme. The directors who attended the meeting are: Mr. Bharat Bhushan Sahny, Ms. Neeru Abrol, Mr. Romi Sehgal, Mr. Anilkumar Bansal and Mr. Rahul Gupta.
  - C. All directors of the Amalgamated Company except Shri Vinay Gupta had attended the Board meeting held on February 27, 2021 and had unanimously approved the Scheme. The directors who attended the meeting are: Mr. Sanjay Gupta, Mr. Virendra Singh Jain, Ms. Neeru Abrol, Mr. Abhilash Lal, Mr. Romi Sehgal, Mr. Anilkumar Bansal and Mr. Ashok Kumar Gupta.

#### 6. Salient features / details / extract of the Scheme

#### The salient features / details / extract of the Scheme are, interalia, as under:

- i. The proposed Scheme is among Shri Lakshmi (Amalgamating Company 1), Apollo Tricoat (Amalgamating Company 2) and APL Apollo (Amalgamated Company) and their respective members and pursuant to the provisions of Sections 230 to 232 of Companies Act, 2013 and other relevant provisions of the Companies Act, 2013.
- ii. The Appointed Date for the purpose of Scheme to be April 01, 2021 or such other date as may be fixed by the Hon'ble Tribunal of Judicature at Delhi or any other Competent authority, as may be applicable.
- iii. The Effective Date means the later of the dates on which certified copy of the order of the NCLT sanctioning this Scheme is filed with the Registrar of Companies, NCT

of Delhi and Haryana by the all the companies, as required under the provisions of the Act. Any references in the Scheme to "upon the Scheme becoming effective" or "effectiveness of the Scheme" or "Scheme coming into effect" shall mean the "Effective Date"

iv. The Scheme provides that upon the coming into effect of this Scheme and with effect from Appointed Date, the Amalgamating Company 1 and Amalgamated Company 2 shall, pursuant to the provisions of Sections 230 to 232 of the Act and sanction of this Scheme by NCLT and other applicable provisions of the law for the time being in force and without any further act, instrument or deed, stand transferred to and vested in or deemed to have been transferred to and vested in the Amalgamated Company on and from the Appointed Date, on a going concern, in such a way that from the Appointed Date, the assets and liabilities of the Amalgamating Company 1 and Amalgamating Company 2 along with all the rights, title, interest or obligations of the Amalgamating Company and Amalgamating Company 2 therein become that of the Amalgamated Company.

#### v. Consideration:

Since the Amalgamating Company 1 is the wholly owned subsidiary of the Amalgamated Company, upon the Scheme becoming effective, all the equity shares held by the Amalgamated Company and its nominees in the Amalgamating Company 1 shall stand cancelled and extinguished as on Appointed Date. Accordingly, there will be no issue and allotment of equity shares of the Amalgamated Company to the shareholders of the Amalgamating Company 1 upon the Scheme being effective.

Upon this Scheme becoming effective Amalgamated Company shall, without any further application, act or deed, issue and allot equity shares to the Eligible Members of Amalgamating Company 2 whose names appear in the register of its members on the Record Date or to such of their respective heirs, executors, administrators or other legal representatives or other successors in title as aforesaid in the following manner (hereinafter referred as Share Exchange Ratio):-

"one fully paid up equity share of face value of INR 2/- (Indian Rupees Two) of the Amalgamated Company to be issued and allotted to the Eligible Members of the Amalgamating Company 2 against one fully paid up equity share of face value of INR 2/- (Indian Rupees Two) each held in the Amalgamating Company 2."

Upon the Scheme being effective, and in consideration to the Amalgamating Company 1, being shareholder of the Amalgamating Company 2, in terms of the Scheme, 3,39,40,000 equity shares held by the Amalgamating Company 1 i.e. approximately 55.82% of the total equity shares of the Amalgamating Company 2, shall stand cancelled and extinguished and in lieu thereof, no allotment of any shares in the Amalgamated Company shall be made against those 55.82% of the total equity shares of the Amalgamated Company 2.

#### vi. Accounting treatment:

#### In the books of Amalgamated Company

Upon the Scheme becoming effective the Amalgamated Company shall account for the amalgamation of the Amalgamating Company 1 and Amalgamating Company 2 in its books of accounts in accordance with 'Pooling of Interest Method' of accounting as laid down in Appendix-C of IND-AS 103 (Business Combinations of entities under common control) read with ICAI ITFG Clarification.

#### In the books of Amalgamating Company 1 and Amalgamating Company 2

As the Amalgamating Company 1 and Amalgamating Company 2 shall stand dissolved without being wound up upon the Scheme becoming effective as mentioned in clause 23 of the Scheme and all the assets and liabilities shall be transferred to Amalgamated Company, hence there is no accounting treatment prescribed under this Scheme in the books of the Amalgamating Company 1 and Amalgamating Company 2.

#### vii. Purpose and Rationale for the Scheme of Amalgamation and Arrangement

a. Combined business under "APL Apollo" brand with wide product offerings and geographical footprint leading to a stronger market presence, to be best suitable for long term growth market;

- b. Amalgamation shall result in consolidation of the respective operations served by one platform thereby leveraging the capability of the Amalgamated Company;
- c. Amalgamating Company 1 and Amalgamating Company 2 operate businesses that complement each other, the combination to result in stronger consolidated revenue and profitability, with diversification in product portfolio thereby reducing business risks for mutual benefit of the shareholders of the companies;
- d. Ensuring a streamlined group structure by reducing the number of legal entities in the group structure, and thereby eliminating inter-company transactions, administrative duplications and consequently reducing the administrative costs of maintaining separate companies;
- e. Pooling of assets, proprietary information, personnel, financial, managerial and technical resources of the companies, thereby contributing to the future growth of the Amalgamated Company; and
- f. Overall reduction in administrative, managerial and other expenditure and achieving productivity gains and logistical advantages by pooling technologies for optimum utilization of various resources.
- viii. Scheme coming into effect, the Amalgamating Company 1 and Amalgamating Company 2 shall, without any further act or deed, stand dissolved without winding up.
  - ix. As an integral part of the Scheme, the face value of 1 (One) equity share of the Amalgamating Company 1 amounting to INR 10/- (Indian Rupees Ten Only) shall be sub-divided into face value of INR 2/- (Indian Rupees Two only) comprising 5 equity shares of the Amalgamating Company 1; accordingly, authorised share capital of the Amalgamating Company 1 shall be restructured as under:

"The authorised share capital of the Amalgamating Company 1 is INR 7,00,00,000/-(Indian Rupees Seven crore only) divided into 3,50,00,000 (Thee Crore Fifty Lacs) equity shares of INR 2 each (Indian Rupees Two only)."

x. Valuation report

Since the Amalgamating Company 1 is wholly-owned subsidiary of the Amalgamated Company, no shares are required to be issued as part of the Scheme. Accordingly, there is no requirement of a Valuation Report with respect to shares of Amalgamating Company 1.

Valuation report for the purpose of valuing equity shares of the Amalgamated Company and Amalgamating Company 2 has been obtained from SSPA & Co., Chartered Accountants (Registered Valuer) dated February 27, 2021.

#### xi. Effect of the Scheme

#### A. Directors, Key Managerial Personnel and their Relatives

The Directors and Key Managerial Personnel ("KMP") of the Amalgamated Company, Amalgamating Company 1, Amalgamating Company 2 and their respective relatives do not have any material interest, concern or any other interest in the Scheme except to the extent of their shareholding in the Amalgamated Company, if any, or to the extent the said Directors and KMP(s) are the partners, directors, members and/or beneficiaries of the companies, firms, association of persons, bodies corporate and/or trust, as the case may be, that hold shares in the Amalgamated Company. There will be no adverse effect of the Scheme on the Directors and KMP of the Amalgamated Company.

Details of the Directors and KMP(s) of the Amalgamated Company, Amalgamating Company 1, Amalgamating Company 2 and their respective equity shareholding as on September 30, 2021 in the Amalgamated Company, Amalgamating Company 1 and Amalgamating Company 2 are as follows:

S.No.	Name	Shareholding as on September 30, 2021		
		Amalgamating Company 1	Amalgamating Company 2	Amalgamated Company
1	Sanjay Gupta	1*	NIL	3,50,000
2	Vinay Gupta	1*	NIL	NIL

#### a. Amalgamated Company

S.No.	Name	Shareholding as on September 30, 2021		
		Amalgamating Company 1	Amalgamating Company 2	Amalgamated Company
3	Virendra Singh Jain	NIL	500	520
4	Neeru Abrol	NIL	NIL	NIL
5	Abhilash Lal	NIL	NIL	NIL
6	Romi Sehgal	NIL	7,938	1,54,427
7	Anilkumar Bansal	NIL	1,600	10,000
8	Ashok Kumar Gupta	NIL	NIL	NIL
9	Ameet Kumar Gupta	NIL	NIL	NIL
10	Rahul Gupta	NIL	NIL	30,02,000

# b. Amalgamating Company 1

S.No.	Name	Shareholding as on September 30, 2021		
		Amalgamating Company 1	Amalgamating Company 2	Amalgamated Company
1	Sanjay Gupta	1*	NIL	3,50,000
2	Vinay Gupta	1*	NIL	NIL
3	Neeru Abrol	NIL	NIL	NIL
4	Romi Sehgal	NIL	7,938	NIL

#### c. Amalgamating Company 2

S.No.	Name	Shareholding as on September 30, 2021			
		Amalgamating Company 1	Amalgamating Company 2	Amalgamated Company	
1	Vinay Gupta	1*	NIL	NIL	
2	Bharat Bhushan Sahny	NIL	NIL	NIL	
3	Neeru Abrol	NIL	NIL	NIL	
4	Romi Sehgal	NIL	7,938	1,15,427	
5	Anilkumar Bansal	NIL	1,600	10,000	
6	Rahul Gupta	NIL	NIL	30,02,000	

\* Share held in Amalgamating Company 1 in representative capacity

#### **B.** Promoter and Non-Promoter Members

C. The shareholding of promoter and promoter group shall be reduced from 36.84% to 33.26% approximately post issuance of shares as mentioned in the Scheme. Accordingly, public shareholding shall be increased from 63.16% to 66.74% approximately post issuance of shares. Creditors

The rights and interests of creditors (secured and unsecured) of the Amalgamated Company are not likely to be prejudicially affected as the Amalgamated Company is a company with high Net Worth and sound financial background. Further, no compromise is offered to any of the creditors of the Amalgamated Company nor their rights are sought to be modified in any manner and the Amalgamated Company undertakes to meet with all such liabilities in the regular course of business.

#### **D.** Employees

The rights and interest of the Employees of the Amalgamated Company will not be prejudicially affected by the Scheme. The employees of the Amalgamating Company 1 and Amalgamating Company 2 shall become the employees of the Amalgamated Company upon the Scheme becoming effective.

#### E. Depositors, Debenture Holders, Deposit Trustee or Debenture Trustee

None of the Amalgamating Company 1, Amalgamating Company 2 and the Amalgamated Company has any depositors, debenture holders, deposit trustee or debenture trustee. Hence, no rights and interests will be affected on effectiveness of Scheme.

# Report of the Directors of the Amalgamating Company 1, Amalgamating Company 2 and Amalgamated Company

Further a report of the Directors of the Amalgamating Company 1, Amalgamating Company 2 and Amalgamated Company, explaining effect of the Scheme on each class of shareholders, KMP, promoters and non-promoter shareholders, forms part of this Notice and is annexed herewith as **Annexure VII**.

xii. No investigation proceedings have been instituted or are pending in relation to the Amalgamating Company 1, Amalgamating Company 2 and Amalgamated Company under the Companies Act, 2013 or erstwhile Companies Act, 1956.

# xiii. Details of approvals, sanctions or no-objection(s) from regulatory or any other governmental authorities required, received or pending:

The Amalgamated Company may be required to seek approvals / sanctions / noobjections from certain regulatory and governmental authorities for the Scheme such as the concerned Registrar of Companies, Regional Director and will obtain the same at the relevant time.

- xiv. The detailed pre scheme and post scheme (expected) capital structure and shareholding pattern of Amalgamated Company, Amalgamating Company 1 and Amalgamating Company 2 are given herein below:
  - A. Capital Structure
  - a. Pre-scheme & Post-scheme capital structure of Amalgamated Company as on September 30, 2021:

**Pre-scheme:** 

Particulars	Amount (in Rs.)	
Authorised Share Capital		
37,50,00,000 Equity Shares of Rs.2/- each	75,00,00,000	
Total	75,00,00,000	
Issued, Subscribed and Paid-up Share Capital		
24,97,92,000 Equity Shares of Rs.2/- each	49,95,84,000	
Total	49,95,84,000	

Post-scheme:

Particulars	Amount (in Rs.)
Authorised Share Capital	
48,50,00,000 Equity Shares of Rs.2/- each	97,00,00,000
Total	97,00,00,000
Issued, Subscribed and Paid-up Share Capital	
27,66,52,000 Equity Shares of Rs.2/- each	55,33,04,000
Total	55,33,04,000

b. Pre-scheme & Post-scheme shareholding pattern of Amalgamated Company as on September 30, 2021:

Category of shareholder	No. of shares held		Total shareholding as a of total no. of shares	
	Pre-Scheme	Post-Scheme	Pre-Scheme	Post- Scheme
Promoter and Promoter Group	9,20,23,870	9,20,23,870	36.84%	33.26%
Total shareholding of Promoter and Promoter Group (A)	9,20,23,870	9,20,23,870	36.84%	33.26%
Public Shareholding	15,77,68,130	18,46,28,130	63.16%	66.74%
Total Public Shareholding (B)	15,77,68,130	18,46,28,130	63.16%	66.74%
Total (A)+(B)	24,97,92,000	27,66,52,000	100.00%	100.00%

c. Pre-scheme & Post-scheme capital structure of Amalgamating Company 1 as on September 30, 2021: **Pre-scheme:** 

Particulars	Amount (in Rs.)	
Authorised Share Capital		
70,00,000 Equity Shares of INR 10/- each	7,00,00,000	
Total	7,00,00,000	
Issued, Subscribed and Paid-up Share Capital		
58,95,000 Equity Shares of INR 10/- each	5,89,50,000	
Total	5,89,50,000	

d. Pre-scheme & Post-scheme shareholding pattern of Amalgamating Company 1 as on September 30, 2021:

**Pre-Scheme:** 

Category Code	Category of Shareholders	Pre Scheme Shareholding Pattern	
		Total No. of Shares	As a percentage of total Capital
(A)	Promoter and Promoter Group	5,895,000	100.00%
	APL Apollo Tubes Limited	5,895,000	100.00%
<b>(B)</b>	Public Shareholders	-	0.00%
(C)	Non-Promoter Non - Public Shareholders	-	0.00%
	TOTAL $(A) + (B) + (C)$	5,895,000	100.00%

**Post-scheme** capital structure and shareholding pattern of the Amalgamating Company 1 is not applicable, as the Amalgamating Company 1 shall be dissolved upon the Scheme becoming effective. e. Pre-scheme & Post-scheme capital structure of Amalgamating Company 2 as on September 30, 2021:

Particulars	Amount (in Rs.)
Authorised Share Capital	
7,50,00,000 Equity Shares of Rs.2/- each	15,00,00,000
Total	15,00,00,000
Issued, Subscribed and Paid-up Share	
Capital	
6,08,00,000 Equity Shares of Rs.2/- each	12,16,00,000
Total	12,16,00,000

f. Pre-scheme & Post-scheme shareholding pattern of Amalgamating Company 2 as on September 30, 2021:

**Pre-Scheme:** 

Category of shareholder	No. of shares held	Total shareholding as a % of total no. of shares
Promoter and Promoter Group	3,39,40,000	55.82%
TotalshareholdingofPromoterandPromoterGroup (A)	3,39,40,000	55.82%
Public Shareholding	2,68,60,000	44.18%
Total Public Shareholding (B)	2,68,60,000	44.18%

Total (A)+(B)	60,800,000	100.00%

**Post-scheme** capital structure and shareholding pattern of the Amalgamating Company 2 is not applicable, as the Amalgamating Company 2 shall be dissolved upon the Scheme becoming effective.

- 7. The copy of Scheme of Amalgamation and Arrangement has been filed with the Registrar of Companies, Delhi.
- 8. No winding up proceedings or proceedings under the Insolvency and Bankruptcy Code are pending against the Amalgamating Company 1, Amalgamating Company 2 and Amalgamated Company as on date.
- **9.** The certificate is issued by the Statutory Auditor of the Amalgamating Company 1, Amalgamating Company 2 and Amalgamated Company to the effect that the accounting treatment, proposed in the Scheme is in conformity with the applicable Accounting Standards/Indian Accounting Standards prescribed under the Companies Act, 2013 read with relevant rules thereto. The auditor's certificate stated above is available for inspection.
- **10.** National Stock Exchange of India Limited vide its observation letter issued to Amalgamated Company dated August 02, 2021 had provided, *inter alia*, below comments on the Scheme:-

"The Company shall ensure that following information pertaining to the promoters of APL Apollo Tubes Limited is brought to the notice of shareholders and Hon'ble NCLT:

i. SEBI had vide orders dated June 23, 2020, restrained APL Infrastructure Private Limited, Promoter of APL Apollo Tubes Limited, and Sanjay Gupta, Director and Promoter of APL Apollo Tubes Limited, from accessing the securities market for a period of two years from the date of order for alleged contravention of provisions relating to SEBI (Prohibition of Fraudulent and Unfair Trade Practices relating to Securities Market) Regulations, 2003." It may be noted that the operation of the said SEBI orders have since been stayed by the Hon'ble Securities Appellate Tribunal vide orders dated July 14, 2020 on the respective appeals filed by the above promoters.

11. The following documents will be open for inspection by the unsecured creditors electronically up to the date of the ensuing Meeting and during the Meeting hours and physically at the Registered Office of Amalgamating Company 1 situated at 37, Hargobind Enclave, Vikas Marg, Delhi – 110092 on all working days except Saturdays and Sundays between 11:00 A.M. IST and 1:00 P.M. IST up to the date of the ensuing Meeting:

## (I) Annexures to this Notice:

- Annexure-I Scheme of Amalgamation and Arrangement between Shri Lakshmi Metal Udyog Limited, Apollo Tricoat Tubes Limited and APL Apollo Tubes Limited and their respective shareholders and creditors
- Annexure-II Copy of order of the Hon'ble National Company Law Tribunal in pursuance of which the meeting is being convened
- c. Annexure-III Valuation Report issued by SSPA & Co., Chartered Accountants dated February 27, 2021
- d. Annexure-IV Fairness Opinion issued by Fortress Capital Management Services Private Limited dated February 27, 2021
- e. Annexure-V Complaints Report dated July 07, 2021 submitted to BSE Limited by Amalgamating Company 2 and Amalgamated Company and Complaints Report dated July 22, 2021 submitted to National Stock Exchange of India Limited by Amalgamated Company
- f. Annexure-VI Observation Letters both dated August 02, 2021 obtained from BSE Limited and National Stock Exchange of India Limited

- g. Annexure-VII Report adopted by the Board of Directors Shri Lakshmi Metal Udyog Limited, Apollo Tricoat Tubes Limited and APL Apollo Tubes Limited as per the provisions of Section 232(2)(c) of the Companies Act, 2013
- Annexure-VIII Copy of audited financial statements of Shri Lakshmi Metal Udyog Limited, Apollo Tricoat Tubes Limited and APL Apollo Tubes Limited as at March 31, 2021
- Annexure-IX Copy of limited reviewed financial statements of Apollo Tricoat Tubes Limited and APL Apollo Tubes Limited (provisional) as on September 30, 2021 and management certified financial statements (provisional) of Shri Lakshmi Metal Udyog Limited as on September 30, 2021
- j. Annexure-X-Information in the format prescribed for abridged prospectus pertaining to the unlisted entity i.e., Shri Lakshmi Metal Udyog Limited involved in the Scheme as provided in Part E of Schedule VI of SEBI (Issue of Capital and Disclosure Requirements) Regulations, 2009

## (II) Other documents:

- a. Copy of the Statutory Auditors' certificate of Amalgamating Company 1, Amalgamating Company 2 and Amalgamated Company to the effect that the accounting treatment in the Scheme of Amalgamation and Arrangement is in conformity with the Accounting Standards prescribed under Section 133 of the Companies Act, 2013
- b. Copies of the Memorandum of Association, Articles of Association and Certificate of Incorporation of the Amalgamating Company 1, Amalgamating Company 2 and Amalgamated Company
- c. Copy of Audit Committee Report dated February 27, 2021 of Amalgamating Company 2 recommending Scheme of the Amalgamating Company 2
- d. Copy of Audit Committee Report dated February 27, 2021 of Amalgamated Company recommending Scheme of the Amalgamated Company

- e. Copy of Audit Committee Report dated February 27, 2021 of Amalgamating Company 2 recommending Scheme of the Amalgamating Company
- f. Copy of Committee of Independent Directors Report dated February 27, 2021 of Amalgamated Company recommending Scheme of the Amalgamated Company
- g. Copy of Committee of Independent Directors Report dated February 27, 2021 of Amalgamating Company 2 recommending Scheme of the Amalgamating Company
- h. Copies of the resolutions passed by the respective Board of Directors of the Amalgamating Company 1, Amalgamating Company 2 and Amalgamated Company on February 27, 2021 approving the Scheme
- i. A copy of the Scheme of Amalgamation and Arrangement and Explanatory Statement may also be obtained from the Registered Office of the Amalgamating Company 1 and / or at the office of the Advocate at Agarwal Law Associates, 34, FF, Babar Lane, Bengali Market, New Delhi-110001.

Sd/-**Ms. Deepa Krishan** 

Former Member (Technical), NCLT

The Chairperson for the Meeting

Date : 27<sup>th</sup> day of December, 2021

Place : Delhi

## **Registered Office:**

37, Hargobind Enclave,

Vikas Marg, Delhi – 110092

India

This page is intertionally left blank

This page is intentionally left blank

This page is intertionally left blank

This page is intentionally left blank

## SCHEME OF AMALGAMATION AND ARRANGEMENT

OF

## SHRI LAKSHMI METAL UDYOG LIMITED (AMALGAMATING COMPANY 1)

AND

## APOLLO TRICOAT TUBES LIMITED (AMALGAMATING COMPANY 2)

#### WITH

## APL APOLLO TUBES LIMITED (AMALGAMATED COMPANY)

## AND

## THEIR RESPECTIVE SHAREHOLDERS AND CREDITORS

## UNDER SECTIONS 230 TO 232 AND OTHER RELEVANT PROVISIONS OF THE COMPANIES ACT, 2013

#### PREAMBLE

## 1. DESCRIPTION OF THE AMALGAMATING COMPANIES AND THE AMALGAMATED COMPANY

1.1. Shri Lakshmi Metal Udyog Limited (hereinafter referred to as "Shri Lakshmi" or "Amalgamating Company 1") was incorporated on the 25<sup>th</sup> day of April 1994 as a company limited by shares. The Corporate Identification Number of Amalgamating Company 1 is U85110DL1994PLC224835.

The Registered Office of Amalgamating Company 1 is situated at 37, Hargobind Enclave, Vikas Marg, Delhi – 110092 and having permanent account number ('PAN') as AAHCS9174M. Email id of its authorized representative is comsec@aplapollo.com.

Amalgamating Company 1 is primarily engaged in the business of production of ERW steel tubes and GP coils.

1.2. Apollo Tricoat Tubes Limited (hereinafter referred to as "Apollo Tricoat" or "Amalgamating Company 2") was incorporated on the 12<sup>th</sup> day of January 1983 as a company limited by shares. The Corporate Identification Number of Amalgamating Company 2 is L74900DL1983PLC014972. The equity shares of Amalgamating Company 2 are listed on BSE Limited.

The Registered Office of Amalgamating Company 2 is situated at 37, Hargobind Enclave, Vikas Marg, Delhi – 110092 and having PAN as AAFCP5174L. Email id of its authorized representative is surbhiarora@apollotricoat.com.

Amalgamating Company 2 is primarily engaged in business of production of steel designer roofing, fencing, steel door-frames, designer hand railing etc.

1.3. APL Apollo Tubes Limited (hereinafter referred to as "APL Apollo" or "Amalgamated Company"), was incorporated on the 24<sup>th</sup> day of February 1986 as a company limited by shares. The Corporate Identification Number of Amalgamated Company is L74899DL1986PLC023443. The equity shares of APL Apollo are listed on National Stock Exchange of India Limited (hereinafter called 'NSE') and BSE Limited (hereinafter called 'BSE')

The Registered Office of Amalgamated Company is situated at 37, Hargobind Enclave, Vikas Marg, Delhi – 110092 and having PAN as AAACB0906D. Email id of its authorized representative is comsec@aplapollo.com.

Amalgamated Company is primarily engaged in in the business of production of ERW steel tubes.

## 2. DESCRIPTION OF THE SCHEME

- 2.1 This Scheme (as defined hereunder) provides, inter alia, for:
  - (i) the amalgamation of Amalgamating Companies (as defined hereunder) into Amalgamated Company, by way of merger by absorption and dissolution of Amalgamating Companies without winding up and cancellation of shares in Amalgamating Companies and consequent issuance of Amalgamated Company Shares (as defined hereunder) in accordance with the Share Exchange Ratio (as defined hereunder) to Eligible Members (as defined hereunder), in respect of each share of the Amalgamating Company 2 held by them in accordance with this Scheme ("Amalgamation"); and
  - (ii) various other matters incidental, consequential or otherwise integrally connected therewith, including increase in the share capital of Amalgamating Companies

pursuant to Sections 230 to 232 and other relevant provisions of The Act (as defined hereunder) in the manner provided for in this Scheme and in compliance with the provisions of the IT Act (as defined hereunder).

- 2.2 Amalgamation of Amalgamating Companies into Amalgamated Company shall be in full compliance with the conditions relating to "amalgamation" as provided under Section 2(1B) and other related provisions of the IT Act such that, inter alia:
  - (i) all the properties of Amalgamating Companies, immediately before Amalgamation, shall become the properties of Amalgamated Company, by virtue of Amalgamation;
  - (ii) all the liabilities of Amalgamating Companies, immediately before Amalgamation, shall become the liabilities of Amalgamated Company, by virtue of Amalgamation; and

(iii) shareholders holding at least three fourths in value of the shares in Amalgamating Companies (other than shares already held therein immediately before the amalgamation by, or by a nominee for, Amalgamated Company or its subsidiary), will become shareholders of Amalgamated Company by virtue of Amalgamation.

# 3. PURPOSE AND RATIONALE FOR THE SCHEME OF AMALGAMATION AND ARRANGEMENT

This scheme of amalgamation and arrangement ("Scheme" or "the Scheme" or "this Scheme") provides for amalgamation of Amalgamating Company 1 and Amalgamating Company 2 (Collectively referred to as "Amalgamating Companies") into and with Amalgamated Company in the manner set out in the Scheme, in accordance with sections 230 to 232 and other applicable provisions of The Act (as defined hereunder) and the rules or regulations framed thereunder.

Amalgamating Company 1 is a wholly owned subsidiary of Amalgamated Company and Amalgamating Company 2 is a subsidiary of Amalgamating Company 1. The Scheme seeks to undertake the amalgamation of Amalgamating Company 1 and Amalgamating Company 2 with Amalgamated Company.

The proposed amalgamation of Amalgamating Companies with Amalgamated Company is in the interest of shareholders and creditors on account of following reasons:

- (a) Combined business under "APL Apollo" brand resulting in wider product offerings and geographical footprint thereby leading to stronger market presence which is best suitable for long term growth market;
- (b) Amalgamation shall result in consolidation of the respective operations served by one platform thereby leveraging the capability of Amalgamated Company;
- (c) Amalgamating Companies operate businesses that complement each other, the combination to result in stronger consolidated revenue and profitability, with diversification in product portfolio thereby reducing business risks for mutual benefit of the shareholders of the companies;
- (d) Ensuring a streamlined group structure by reducing the number of legal entities in the group structure, and thereby eliminating inter-company transactions, administrative duplications and consequently reducing the administrative costs of maintaining separate companies;

- (e) Pooling of assets, proprietary information, personnel, financial, managerial and technical resources of the companies, thereby contributing to the future growth of Amalgamated Company; and
- (f) Overall reduction in administrative, managerial and other expenditure and achieving productivity gains and logistical advantages by pooling technologies for optimum utilization of various resources.

The Scheme would, thus, have beneficial results for Amalgamating Companies and Amalgamated Company, their shareholders, and all concerned and will not be prejudicial to the interests of any concerned shareholders or general public at large.

Under the Scheme, there is no arrangement proposed to be entered into with the creditors, either secured and/or unsecured of Amalgamating Companies and/or Amalgamated Company. No compromise is offered under this Scheme to any of the creditors of Amalgamating Companies and/or Amalgamated Company. The liability of the creditors of Amalgamating Companies and/or Amalgamated Company, under the Scheme, is neither being reduced nor being extinguished but shall be assumed and discharged by Amalgamated Company in its ordinary course of business.

Accordingly, to achieve the above objectives, the Board of Directors of Amalgamating Companies and Amalgamated Company have considered and proposed to make requisite application(s) and/or petition(s) before the NCLT (as defined hereunder), New Delhi under sections 230 to 232 and other applicable provisions of The Act (as defined hereunder) (as may be in force) for the sanction of this Scheme to amalgamate Amalgamating Companies into and with Amalgamated Company.

#### 4. PARTS OF THE SCHEME OF AMALGAMATION AND ARRANGEMENT

The Scheme is divided into the following parts:

**Part I**, which deals with the definitions and interpretations of the terms used in the Scheme; the Effective Date of the Scheme; and the Share Capital of Amalgamating Companies and Amalgamated Company;

**Part II**, deals with amalgamation of Amalgamating Companies with APL Apollo in accordance with Section 2(1B) of the Income-tax Act, 1961 and Sections 230 to 232 and other applicable provisions of the Companies Act, 2013, as may be applicable;

Part III, which deals with the consideration, changes in share capital and matters relating to accounting;

**Part IV**, which deals with the general terms and conditions that would be applicable to the Scheme.

The Scheme also provides for various other matters consequential or otherwise integrally connected herewith.

## PART – I

## 5. **DEFINITIONS**

In this Scheme, unless repugnant to the meaning or context thereof, the following words and expressions shall have the following meaning:

- 5.1 "Act" or "The Act" means the Companies Act, 2013, to the extent applicable, including the rules and regulations made thereunder and will include circulars, notifications, guidelines and any statutory modifications, re-enactments and / or amendments thereof for the time being in force;
- 5.2 **"Amalgamating Companies"** means Shri Lakshmi and Apollo Tricoat collectively, which are proposed to be amalgamated into APL Apollo;
- 5.3 **"Amalgamating Company 2 Shares"** means fully paid up equity shares of Amalgamating Company 2, each having a face value of INR 2 (Indian Rupees Two only) and one vote per equity share;
- 5.4 "Amalgamated Company" means APL Apollo;
- 5.5 **"Amalgamated Company Shares"** means fully paid up equity shares of Amalgamating Company, each having a face value of INR 2 (Indian Rupees Two only) and one vote per equity share;
- 5.6 **"Applicable Laws"** mean any statute, law, regulation, ordinance, rule, judgment, rule of law, order, decree, ruling, bye-law, approval of any governmental authority, directive, guideline, policy, clearance, requirement or other governmental restriction or any similar form of decision of or determination by, or any interpretation or administration having the force of law of any of the foregoing by any governmental authority having jurisdiction over the matter in question, whether in effect as of the date of this Scheme or at any time thereafter;
- 5.7 **"Appointed Date"** means the 1<sup>st</sup> day of April, 2021 or such other date as may be fixed by the Hon'ble NCLT of judicature at Delhi, or such other competent authority, as may be applicable;
- 5.8 **"Appropriate Authority"** means any applicable central, state or local government, legislative body, regulatory, administrative or statutory authority, agency or commission or department or public or judicial body or authority, including, but not limited, to Securities and

Exchange Board of India, Stock Exchanges, Regional Director, Official Liquidator, Registrar of Companies and National Company Law Tribunal;

- 5.9 **"Board of Directors" or "Board"** means the Board of Directors of Amalgamating Companies or Amalgamated Company, as the case may be and includes any committee thereof or persons authorised by the Board or committee thereof;
- 5.10 **"BSE"** means BSE Limited;
- 5.11 **"Effective Date"** means the later of the dates on which certified copy of the order of the NCLT sanctioning this Scheme is filed with the Registrar of Companies, NCT of Delhi and Haryana by Amalgamated Company and Amalgamating Companies, as required under the provisions of the Act. Any references in the Scheme to "upon the Scheme becoming effective" or "effectiveness of the Scheme" or "Scheme coming into effect" shall mean the "Effective Date";
- 5.12 **"Eligible Member"** shall mean each person (other than Shri Lakshmi) whose name appears in the register of members of Amalgamating Company 2 and/or whose name appears as the beneficial owner of Amalgamating Company 2 Shares in the record of depositories on the Record Date at the Record Time;
- 5.13 **"IT Act"** shall mean the Income Tax Act, 1961 or any modifications or re-enactments or amendments thereof from time to time;
- 5.14 **"IND-AS"** means the accounting standards prescribed under the Companies (Indian Accounting Standards) Rules, 2015, as amended
- 5.15 **"Intellectual Property Rights"** means rights of any patent, copyright, trademark or service mark, trade secret, trade dress and packaging material and styles, logos, colour schemes, product registrations owned by or licensed to Amalgamating Companies or any other proprietary rights protection legally available under common law or otherwise.
- 5.16 "NCLT" or "Tribunal" means the National Company Law Tribunal, New Delhi or any other Bench of the NCLT having jurisdiction in relation to both Amalgamating Companies and Amalgamated Company;
- 5.17 "NSE" means the National Stock Exchange of India Limited;

- 5.18 "Record date" shall mean the date fixed by the respective Board of Amalgamating Company
  2 and Amalgamated Company for the purpose of determining the shareholders of
  Amalgamating Company 2 to whom Amalgamated Company Shares shall be allotted under
  this Scheme;
- 5.19 "Record Time" means 6:00 pm (Indian Time) on the Record Date;
- 5.20 **"Scheme of Amalgamation and Arrangement"** or **"Scheme"** means this scheme of amalgamation and arrangement involving the amalgamation of Amalgamating Companies with Amalgamated Company as approved, with or without any amendments/modifications;
- 5.21 "SEBI" means Securities and Exchange Board of India;
- 5.22 "SEBI Circular" means the circular issued by the SEBI, being Circular Ref. No. CFD/DIL3/CIR/2017/21 dated March 10, 2017, SEBI/HO/CFD/DIL1/CIR/P/2020/215 dated November 3, 2020, SEBI/HO/CFD/DIL1/CIR/P/2020/249 dated December 22, 2020 and any amendments thereof or modifications issued pursuant to Regulations 11, 3 7 and 94 of the SEBI (Listing Obligations and Disclosure Requirements) Regulations, 2015 ("SEBI LODR");
- 5.23 "Share Exchange Ratio" shall have the meaning ascribed to it in Clause 16.2;
- 5.24 "Stock Exchanges" means BSE Limited and National Stock Exchange of India Limited.

#### **EXPRESSIONS NOT DEFINED IN THIS SCHEME**

The expressions which are used in this Scheme and not defined in this Scheme, shall, unless repugnant or contrary to the context or meaning hereof, have the same meaning ascribed to them under the Act and other applicable laws, rules, regulations, bye-laws, as the case may be, or any statutory modification or re-enactment thereof from time to time.

## 6. DATE OF COMING INTO EFFECT

The Scheme set out herein in its present form or with any modification(s) approved or imposed or directed by the Tribunal or any other appropriate authority shall come into legal operation from the Appointed Date, but the same shall become effective on and from the Effective Date.

## 7. DETAILS OF SHARE CAPITAL, DIRECTORS AND PROMOTERS

## 7.1 Shri Lakshmi Metal Udyog Limited ('Shri Lakshmi' or 'Amalgamating Company 1')

7.1.1 The share capital of Amalgamating Company 1 as on December 31, 2020 is as under:

Particulars	(Amount in INR)	
Authorised Share Capital		
70,00,000 Equity Shares of INR 10/- each	7,00,00,000	
Total	7,00,00,000	
Issued, Subscribed and Paid-up Share Capital		
58,95,000 Equity Shares of INR 10/- each	5,89,50,000	
Total	5,89,50,000	

Subsequent to December 31, 2020 and till the date of the Scheme being approved by the Board of Directors of Amalgamating Company 1, there has been no change in the issued, subscribed or paid up capital of Amalgamating Company 1.

The entire paid up share capital of Amalgamating Company 1 is held by Amalgamated Company and its nominees.

## 7.1.2 List of directors as on date

S.	Name	Address	DIN No.	Date of
No.				Appointment
1	Sanjay Gupta	106, Hargobind Enclave, Vikas Marg, Delhi 110092	00233188	28/04/2008
2	Vinay Gupta	106, Hargobind Enclave, Vikas Marg, Delhi 110092	00005149	29/09/2009
3	Neeru Abrol	K-3 Lajpat Nagar –III, New Delhi-110024	01279485	08/11/2019
4	Romi Sehgal	E-103, The Residency, Ardee City, Sector 5, Gurgaon, Haryana-122003	03320454	24/05/2018

## 7.1.3 List of promoters as on date

S. No.	Name	Address
1	APL Apollo Tubes Ltd	37, Hargobind Enclave, Vikas Marg, Delhi –
		110092

## 7.2 Apollo Tricoat Tubes Limited ('Apollo Tricoat' or 'Amalgamating Company 2')

7.2.1 The share capital of Amalgamating Company 2 as on December 31, 2020 is as under:

Particulars	(Amount in INR)	
Authorised Share Capital		
3,25,00,000 Equity Shares of INR 2/- each	6,50,00,000	
Total	6,50,00,000	
Issued, Subscribed and Paid-up Share Capital		
3,04,00,000 Equity Shares of INR 2/- each	6,08,00,000	
Total	6,08,00,000	

Subsequent to December 31, 2020 and till date of the Scheme being approved by the Board of Directors of Amalgamating Company 2, there has been no change in the issued, subscribed or paid up capital of Amalgamating Company 2.

Amalgamating Company 1 holds 55.82% in paid up share capital of Amalgamating Company 2.

## 7.2.2 List of directors as on date

S.	Name	Address	DIN No.	Date of
No.				Appointment
1	Rahul Gupta	G-8, Maharani Bagh, Phase I, Delhi-110065	07151792	04/05/2018
2	Vinay Gupta	106, Hargobind Enclave, Vikas Marg, Delhi 110092	00005149	23/10/2020

S.	Name	Address	DIN No.	Date of
No.				Appointment
3	Bharat Bhushan	B-22, Dayanand Colony,	00014334	28/02/2014
	Sahny	Lajpat Nagar- 4, New Delhi-		
		110024		
4	Neeru Abrol	K-3, Lajpat Nagar-3, Delhi-	01279485	20/01/2020
		110024		
5	Romi Sehgal	E-103, The Residency, Adree	03320454	01/02/2020
		City, Sector 52 Gurgaon,		
		Haryana122003		
6	Anilkumar Bansal	S-34, Greater Kailash-II,	06752578	11/06/2018
		Delhi-110048		

## 7.2.3 List of promoters as on date

S. No.	Name	Address
1	Shri Lakshmi Metal Udyog Limited	37, Hargobind Enclave, Vikas Marg, Delhi –
		110092
2	Rahul Gupta	G-8, Maharani Bagh, Phase I, Delhi-110065

## 7.3 APL Apollo Tubes Ltd ('APL Apollo' or 'Amalgamated Company')

7.3.1 The share capital of Amalgamated Company as on December 31, 2020 is as under

Particulars	(Amount in INR)
Authorised Share Capital	
22,50,00,000 Equity Shares of INR 2/- each	45,00,00,000
Total	45,00,00,000
Issued, Subscribed and Paid-up Share Capital*	
12,47,84,125 Equity Shares of INR 2/- each	24,95,68,250
Total	24,95,68,250

Subsequent to December 31, 2020 and till the date of Scheme being approved by the Board of Directors of Amalgamated Company, there has been no change in the issued, subscribed or paid up capital of Amalgamated Company.

\* Certain employee stock options granted to the employees of APL Apollo may get exercised before the effectiveness of the Scheme, as the case may be. The details of the unexercised employee stock options (net of cancellation) of employees of APL Apollo as on December 31, 2020 are set out below:

Unexercised Employee Stock Options	(Amount in INR)
5,49,875 options entitling equivalent Equity Shares of INR 2	10,99,750
each	
Total	10,99,750

## 7.3.2 List of directors as on date

S.	Name	Address	DIN No.	Date of
No.				Appointment
1	Sanjay Gupta	106, Hargobind Enclave, Vikas Marg, Delhi 110092	00233188	02/09/2003
2	Vinay Gupta	106, Hargobind Enclave, Vikas Marg, Delhi 110092	00005149	16/05/2008
3	Virendra Singh Jain	B-12, 'Saket', 2nd Floor Gyan Bharti School Lane, South Delhi-110017	00253196	28/01/2017
4	Neeru Abrol	K-3 Lajpat Nagar –III, New Delhi-110024	01279485	24/03/2015
5	Abhilash Lal	H. No. C-192, DLF Ph-2, Belvedere Park Towers, Gurgaon-122002	03203177	12/02/2014
6	Romi Sehgal	E-103, The Residency, Ardee City, Sector 5, Gurgaon,	03320454	13/08/2016

S.	Name	Address	DIN No.	Date of
No.				Appointment
		Haryana -122003		
7	Anilkumar Bansal	S-34, Greater Kailash, New	06752578	04/08/2014
		Delhi – 110048		
8	Ashok Kumar	C-380, Yojna Vihar, Delhi,	01722395	19/10/2011
	Gupta	110092		

## 7.3.3 List of promoters as on date

S. No.	Name	Address
1	Sanjay Gupta	106, Hargobind Enclave, Vikas Marg, Delhi 110
		092
2	Veera Gupta	C-380, Yojna Vihar, Delhi, 110092, Delhi
3	Rahul Gupta	G-8, Maharani Bagh, Phase I, Delhi-110065
4	Rohan Gupta	106, Hargobind Enclave, Vikas Marg, Delhi 110
		092
5	APL Infrastructure Private Limited	36, Kaushambi, Near Anand Vihar Terminal
		behind Wave Cinema Ghaziabad UP 201010
6	Ashok Kumar Gupta	C-380, Yojna Vihar, Delhi, 110092

#### PART – II

## AMALGAMATION OF SHRI LAKSHMI METAL UDYOG LIMITED AND APOLLO TRICOAT TUBES LIMITED WITH AND INTO APL APOLLO TUBES LIMITED

## 8. TRANSFER AND VESTING OF THE AMALGAMATING COMPANIES

- 8.1 Upon the coming into effect of this Scheme and with effect from Appointed Date (after giving effect to the clause 8 of this Scheme), Amalgamating Companies shall, pursuant to the provisions of Sections 230 to 232 of the Act and sanction of this Scheme by Tribunal and other applicable provisions of the law for the time being in force and without any further act, instrument or deed, stand transferred to and vested in or deemed to have been transferred to and vested in Amalgamated Company on and from the Appointed Date, on a going concern, in such a way that from the Appointed Date, the assets and liabilities of Amalgamating Companies along with all the rights, title, interest or obligations of Amalgamating Companies therein become that of Amalgamated Company.
- 8.2 Without prejudice to sub-clause 8.1 above, upon the coming into effect of the Scheme and with effect from the Appointed Date, the transfer and vesting shall be effected as follows
  - (a) All the movable assets including investments, cash in hand, bank balances and deposits any, of Amalgamating Companies capable of being transferred by delivery, shall be handed over by physical delivery to Amalgamated Company along with such other documents as may be necessary towards the end and intent that the property therein passes to Amalgamated Company on such delivery, without requiring any deed or instrument of conveyance for the same and shall become the property of Amalgamated Company accordingly.
  - (b) All debts, loans and advances recoverable in cash or in kind or for value to be received, if any, with Government, Customs, Port, local and other authorities and bodies, customers and other persons, outstanding and receivables of Amalgamating Companies other than the movable assets specified in sub-clause (a) above, shall on and from Appointed Date stand transferred to and vested in Amalgamated Company without any notice or other intimation to the debtors (although Amalgamated Company may, if so deems appropriate, give notice to the third party that the debts, outstanding and receivables do stand transferred to and vested in Amalgamated Company), and the

debtors shall be obliged to make payments to Amalgamated Company on and after the Effective Date.

All immovable properties including land together with the buildings and structures (c) standing thereon or under construction (whether free hold, leasehold, leave and licensed or otherwise, including tenancies in relation to warehouses, office space and guest houses and residential premises occupied by the staff and employees of Amalgamating Companies), and all documents of title, rights and easements in relation thereto and all rights, covenants, continuing rights, title and interest in connection with the said immovable properties of Amalgamating Companies, if any, shall be vested in and transferred to and/or be deemed to have been and stand transferred to and vested in Amalgamated Company and shall belong to Amalgamated Company in the same and like manner as was entitled to Amalgamating Companies. The mutation of the title to the immovable properties shall be made and duly recorded by the appropriate authorities pursuant to the sanction of the Scheme and upon the Scheme becoming effective, in accordance with the terms hereof, in favour of Amalgamated Company. Any inchoate title or possessory title of Amalgamating Companies shall be deemed to be the title of Amalgamated Company.

For purposes of taking on record the name of Amalgamated Company in the records of the Governmental Authorities in respect of transfer of immovable properties to Amalgamated Company pursuant to this Scheme, the Boards of Directors of Amalgamating Companies and Amalgamated Company may approve the execution of such documents or deeds as may be necessary, including deed of assignment of lease or leave or license (as the case may be) by Amalgamating Companies in favor of Amalgamated Company.

(d) All the licenses, permits, approvals, permissions, registrations, incentives (including service tax refunds and accumulated, Goods and Services Tax Credit, Integrated Goods and Services Tax Credit and Cenvat Credit), tax deferrals and benefits (including income tax, sales tax, customs duty, advance tax, withholding tax receivables, other tax exemptions and/or deferments, amount of tax deposited under protest, bonds with the custom authorities), concessions, grants, rights, claims, leases, tenancy rights, special status and other benefits or privileges enjoyed or conferred upon or held or availed of by Amalgamating Companies and all rights and benefits that have accrued or which may accrue to Amalgamating Companies, whether before or after the Appointed Date,

shall, without any further act, instrument or deed, be and stand transferred to and vested in and or be deemed to have been transferred to and vested in and be available to Amalgamated Company so as to become as and from the Appointed Date licenses, permits, approvals, permissions, registrations, incentives (including Goods and Services Tax, 2017, Integrated Goods and Services Tax, 2017, Central Goods and Services Tax, 2017, State Goods and Services Tax, 2017 and Cenvat credit, service tax refunds and accumulated Cenvat credit), tax deferrals and benefits (including income tax, sales tax, customs duty, advance tax, withholding tax receivables, concessions, rights, claims, leases, tenancy rights, special status and other benefits or privileges) of Amalgamated Company and shall remain valid, effective and enforceable on the same terms and conditions.

- (e) All assets and properties including memberships, franchises, rights, permissions, quotas, rights, entitlements, licenses, certificate of registrations, copyrights, patents, trade names, trademarks, any other intellectual property, whether registered or otherwise, of Amalgamating Companies as on the Appointed Date, whether or not included in the books of Amalgamating Companies, shall be deemed to be and shall become the assets and properties of Amalgamated Company by virtue of and in the manner provided in this Scheme without any further act, instrument or deed, and stand transferred to and vested in and be deemed to have been transferred to and vested in Amalgamated Company upon the coming into effect of this Scheme.
- (f) Upon the coming into effect of this Scheme and subject to the provisions of this Scheme, all contracts, deeds, bonds, agreements, schemes, arrangements and other instruments of whatsoever nature, to which Amalgamating Companies are a party or to the benefit of which Amalgamating Companies may be eligible or for the obligations of which Amalgamating Companies may be liable, and which are subsisting or have effect immediately before the Appointed Date, shall continue in full force and effect on or against or in favour, as the case may be, of Amalgamated Company and may be enforced as fully and effectually as if, instead of Amalgamating Companies, Amalgamated Company had been a party or beneficiary or obligee thereto.
- (g) All debts, liabilities, contingent liabilities, duties, indemnifications given pursuant to any agreement entered into by Amalgamating Companies and obligations of every kind, nature and description of Amalgamating Companies shall also, without any further act, instrument or deed, be transferred to or be deemed to be transferred to Amalgamated Company so as to become as and from Appointed Date the debts, liabilities, contingent

liabilities, duties and obligations of Amalgamated Company and it shall not be necessary to obtain the consent of any third party or other person who is a party to any contract or arrangement by virtue of which such debts, liabilities, contingent liabilities, duties, indemnifications and obligations have arisen, in order to give effect to the provisions of this sub-clause.

(h) The transfer and vesting of Amalgamating Companies as aforesaid, shall be subject to the existing securities, charges and mortgages, if any, subsisting over or in respect of the property and assets or any part thereof of Amalgamating Companies. Provided however that the securities, charges and mortgages (if any subsisting) over and in respect of the assets or any part thereof of Amalgamated Company shall continue with respect to such assets or part thereof and this Scheme shall not operate to enlarge such securities, charges or mortgages to the end and intent that such securities, charges and mortgages shall not extend or be deemed to extend, to any of the assets of Amalgamating Companies vested in Amalgamated Company.

Provided further that this Scheme shall not operate to enlarge the security for any loan, deposit or facility created by Amalgamating Companies which shall vest in Amalgamated Company by virtue of the amalgamation of Amalgamating Companies with Amalgamated Company and Amalgamated Company shall not be obliged to create any further or additional security therefore after the Scheme has become operative.

- (i) Without prejudice to the provisions of the foregoing clauses, Amalgamated Company shall execute any instrument/s and/or document/s and/or do all the acts and deeds as may be required, including the filing of necessary particulars and/or modification(s) of charge, with the jurisdictional registrar of companies to give formal effect to the above provisions, if required.
- (j) It is hereby clarified that, unless expressly provided for, it shall not be necessary to obtain the consent of any third party or other person who is a party to any contract or arrangement by virtue of which such debts and liabilities, have arisen, in order to give effect to the provisions of this clause.
- (k) Subject to the necessary consents being obtained, if required, in accordance with the terms of this Scheme, the provisions of this clause shall operate, notwithstanding anything to the contrary contained in any instrument, deed or writing or the terms of

sanction or issue or any security document, all of which instruments, deeds or writings shall stand modified and/or superseded by the foregoing provisions.

- 8.3 Without prejudice to the other provisions of this Scheme, Amalgamated Company may, at any time after the coming into effect of this Scheme in accordance with the provisions hereof, if so required under any law or otherwise, execute deeds (including deeds of adherence), confirmations or other writings or tripartite arrangements with any party to any contract or arrangement to which Amalgamating Companies are a party or any writings as may be necessary to be executed in order to give formal effect to the above provisions. Amalgamated Company shall, under the provisions of Clause 8 of this Scheme, be deemed to be authorised to execute any such writings as a successor of Amalgamating Companies and to carry out or perform all such formalities or compliances referred to above on the part of Amalgamating Companies to be carried out or performed.
- 8.4 For the avoidance of doubt and without prejudice to the generality of the foregoing, it is clarified that upon the coming into effect of this Scheme and subject to Applicable Law, all consents, permissions, licenses, certificates, clearances, authorities, powers of attorney given by, issued to or executed in favour of Amalgamating Companies shall stand transferred to Amalgamated Company as if the same were originally given by, issued to or executed in favour of Amalgamated Company, and Amalgamated Company shall be bound by the terms thereof, the obligations and duties thereunder, and the rights and benefits under the same shall be available to Amalgamated Company. Amalgamated Company shall make applications to any Governmental Authority as may be necessary in this behalf.
- 8.5 Where any of the liabilities and obligations of Amalgamating Companies as on the Appointed Date, deemed to have been transferred to Amalgamated Company have been discharged by Amalgamating Companies after the Appointed Date and prior to the Effective Date, such discharge shall be deemed to have been for and on account of Amalgamated Company and all loans raised and used and all liabilities and obligations incurred by Amalgamating Companies for the operation of Amalgamating Companies after the Appointed Date and prior to the Effective Date shall be deemed to have been raised, used or incurred for and on behalf of Amalgamated Company and to the extent they are outstanding on the Effective Date, shall also without any further act or deed, be and shall stand transferred to Amalgamated Company and shall become its liabilities and obligations from such date.

## 9. BUSINESS AND PROPERTY IN TRUST

Upon the coming into effect of the Scheme and from the Appointed Date and up to and including the Effective Date:

- (a) Amalgamating Companies shall carry on and be deemed to have carried on the business and activities and shall stand possessed of all the assets and properties, in trust for Amalgamated Company and shall account for the same to Amalgamated Company.
- (b) Any income or profit accruing or arising to Amalgamating Companies, as the case may be, and all costs, charges, expenses and losses or taxes (including deferred tax balances, if any) incurred by Amalgamating Companies shall for all purposes be treated as the income, profits, costs, charges, expenses and losses or taxes (including deferred tax balances, if any), as the case may be, of Amalgamated Company.
- (c) Any of the rights, powers, authorities and privileges attached or related or pertaining to and exercised by or available to Amalgamating Companies shall be deemed to have been exercised by Amalgamating Companies for and on behalf of and as agent for Amalgamated Company. Similarly, any of the obligations, duties and commitments attached, related or pertaining to Amalgamating Companies that have been undertaken or discharged by Amalgamating Companies shall be deemed to have been undertaken or discharged for and on behalf of and as agent for Amalgamated Company.
- (d) All the acts done by Amalgamating Companies after the Appointed Date shall be done in trust for and on behalf of Amalgamated Company.

## **10.** CONDUCT OF BUSINESS TILL THE EFFECTIVE DATE

- 10.1 With effect from the Appointed Date and up to and including the Effective Date:
  - (a) Amalgamating Companies shall carry on their business with reasonable diligence and in the same manner as it had been doing hitherto.
  - (b) Amalgamating Companies shall not alter or substantially expand the business except with the written concurrence of Amalgamated Company.
  - (c) Amalgamating Companies shall not, without the written concurrence of Amalgamated Company, transfer, alienate, charge, mortgage or encumber any of its assets or properties, except in the ordinary course of business or pursuant to any pre-existing

obligation undertaken prior to the date of acceptance of the Scheme by the Board of Directors of Amalgamating Companies.

- (d) Amalgamating Companies shall not undertake any additional financial commitments of any nature whatsoever, borrow any amounts or incur any other liabilities or expenditure, issue any guarantees, indemnities, letters of comfort or commitment either for itself or on behalf of its group companies or any third party, save and except, in each case, in the following circumstances:
  - i. If the same is in the ordinary course of business as carried on by Amalgamating Companies as on the date of filing this Scheme with Tribunal; or
  - ii. If the written consent of Amalgamated Company, as the case may be, has been obtained.
- (e) Amalgamating Companies shall be entitled, pending the sanction of the Scheme by Tribunal, to apply to the Central Government and all other agencies, departments and authorities concerned as are necessary under any law for such consents, approvals and sanctions which Amalgamated Company may require to own and carry on the business of Amalgamating Companies.
- 10.2 On the Effective Date but with effect from the Appointed Date, Amalgamated Company shall be authorized to carry on the businesses carried on by Amalgamating Companies

#### 11. COMPLIANCE WITH TAX LAWS

This provisions of this Scheme as they relate to the amalgamation of Amalgamating Companies into and with Amalgamated Company, have been drawn up to comply with the conditions relating to "Amalgamation" as defined under the income-tax laws, specifically section 2(1B) of IT Act. If any terms or provisions of the Scheme are found to be or interpreted to be inconsistent with any of the said provisions at a later date, whether as a result of any amendment of law or any judicial or executive interpretation or for any other reason whatsoever, the aforesaid provisions of the income-tax laws shall prevail. The Scheme shall then stand modified to the extent determined necessary to comply with the said provisions. Such modification will however not affect other parts of the Scheme. Notwithstanding the other provisions of this Scheme, the power to make such amendments as may become necessary shall vest with the Board of Amalgamated Company, which power shall be exercised reasonably in the best interests of the companies and their stakeholders, and which power can be exercised at any time, whether before or after the Effective Date.

#### 12. LEGAL AND TAXATION PROCEEDINGS

- (i) Upon the coming into effect of this Scheme, all legal, taxation or other proceedings, whether civil or criminal (including before any statutory or quasijudicial authority or tribunal or courts), by or against Amalgamating Companies, under any statute, pending on the Appointed Date, shall be continued and enforced by or against Amalgamated Company as effectually and in the same manner and to the same extent as if the same had been instituted by or against, as the case may be, Amalgamated Company.
- (ii) Amalgamated Company shall have all legal, taxation or other proceedings initiated by or against Amalgamating Companies referred to in Clause 12 (i) above transferred to its name as soon as is reasonably possible after the Appointed Date and to have the same continued, prosecuted and enforced by or against Amalgamated Company, as a successor of Amalgamating Companies.

## **13. CONTRACTS AND DEEDS**

Subject to the other provisions of this Scheme, all contracts, deeds, bonds, agreements, insurance policies and other instruments, if any, of whatsoever nature to which Amalgamating Companies is a party and subsisting or having effect on the Effective Date shall be in full force and effect against or in favour of Amalgamated Company, as the case may be, and may be enforced by or against Amalgamated Company as fully and effectually as if, instead of Amalgamating Companies, Amalgamated Company had been a party thereto. Amalgamated Company may enter into and/ or issue and/ or execute deeds, writings or confirmations or enter into any tripartite arrangements, confirmations or novations, to which Amalgamating Companies will, if necessary, also be party in order to give formal effect to the provisions of this Scheme, if so required or if so considered necessary. Amalgamated Company shall be deemed to be authorised to execute any such deeds, writings or confirmations on behalf of Amalgamating Companies and to implement or carry out all formalities required on the part of Amalgamating Companies to give effect to the provisions of this Scheme. It is clarified that any inter-se contracts between Amalgamating Companies and Amalgamated Company, as on the Effective Date shall stand cancelled and cease to operate in Amalgamated Company.

#### 14. STAFF AND EMPLOYEES

- 14.1 On the Scheme coming into effect, all staff and employees of Amalgamating Companies in service on such date shall be deemed to have become staff and employees of Amalgamated Company without any break, discontinuance or interruption in their service and on the basis of continuity of service and the terms and conditions of their employment with Amalgamated Company shall not be less favourable than those applicable to them with reference to Amalgamating Companies on the Effective Date.
- 14.2 Upon the Scheme coming into effect, the existing balances of Provident Fund, Gratuity Fund, Leave Encashment scheme and/ or other schemes, created by Amalgamating Companies for its employees shall be transferred to Amalgamated Company. Amalgamating Companies shall take all steps necessary for the transfer of balances, where applicable, of the Provident Fund, Gratuity Fund, Leave Encashment scheme and/ or other schemes, to Amalgamated Company. All obligations of Amalgamating Companies with regard to the said fund or funds as defined in the relevant rules shall be taken over by Amalgamated Company from the Effective Date to the end and intent that all rights, duties, powers and obligations of Amalgamating Companies in relation to such Fund or Funds shall become those of Amalgamating Companies under such Funds shall be fully protected, subject to the provisions of law for the time being in force. It is clarified that the services of the staff, workmen and employees of Amalgamating Companies will be treated as having been continuous for the purpose of the said Fund or Funds.

## **15. TREATMENT OF TAXES**

15.1 Any tax liabilities under the Income-tax Act, 1961, Customs Act, 1962, State Sales Tax laws, Central Sales Tax Act, 1956, Central Excise Act 1944, Service Tax laws, Goods and Services Tax Act, 2017, Integrated Goods and Services Tax Act, 2017, State Goods and Services Tax Act, 2017 and Central Goods and Services Tax Act, 2017 or other applicable laws/ regulations dealing with taxes/ duties/ levies (hereinafter in this Clause referred to as "Tax Laws") allocable or related to the business of Amalgamating Companies to the extent not provided for or covered by tax provision in the accounts made as on the date immediately preceding the Appointed Date shall be transferred to Amalgamated Company. Any surplus in the provision for taxation/ duties/ levies account including advance tax, withholding tax, service tax and any tax credit entitlements as on the date immediately preceding the Appointed Date will also be transferred to the account of e Amalgamated Company. Any

refund under the Tax Laws due to Amalgamating Companies consequent to the assessments made on Amalgamating Companies and for which no credit is taken in the accounts as on the date immediately preceding the Appointed Date shall also belong to and be received by Amalgamated Company.

- 15.2 All taxes (including income tax, sales tax, Goods and Services tax, CENVAT, excise, customs duty, service tax, VAT, etc) paid or payable by Amalgamating Companies in respect of the operations and/or the profits of the business before the Appointed Date, shall be on account of Amalgamated Company and, insofar as it relates to the tax payment (including, without limitation, sales tax, goods and services tax, custom duty, income tax, service tax, excise, value added tax, etc.), whether by way of deduction at source, advance tax, duty under protest or otherwise howsoever, by Amalgamating Companies in respect of the profits or activities or operation of the business after the Appointed Date, the same shall be deemed to be the corresponding item paid by Amalgamated Company, and, shall, in all proceedings, be dealt with accordingly.
- 15.3 Amalgamated Company is expressly permitted to file/ revise its income tax, wealth tax, Goods and Services tax, VAT, sales tax, excise, CENVAT and other statutory returns, consequent to this Scheme becoming effective, notwithstanding that the period for filing/revising such returns may have lapsed. However, upon the Scheme becoming effective subsequently, Amalgamated Company shall have the right to revise and consolidate its financial statements and returns along with prescribed forms, filings and applications/ annexures under the IT Act, indirect taxes and other Tax Laws. Amalgamated Company is expressly permitted to amend TDS/ TCS and other statutory certificates and shall have the right to claim refunds, advance tax credits, foreign tax credits, set offs and adjustments relating to its respective incomes/ transactions from the Appointed Date. It is specifically declared that all the taxes/ duties paid by Amalgamating Companies shall be deemed to be the taxes/ duties paid by Amalgamated Company and Amalgamated Company shall be entitled to claim credit for such taxes deducted/ paid against its tax/ duty liabilities notwithstanding that the certificates/ challans or other documents for payment of such taxes/ duties are in the name of Amalgamating Companies.
- 15.4 All tax assessment proceedings / appeals of whatsoever nature by or against Amalgamating Companies pending and/or arising at the Appointed Date and relating to Amalgamating Companies shall be continued and/or enforced until the Effective Date as desired by Amalgamated Company. As and from the Effective Date, the tax proceedings shall be continued and enforced by or against Amalgamated Company in the same manner and to the

same extent as would or might have been continued and enforced by or against Amalgamating Companies.

Further, the aforementioned proceedings shall neither abate or be discontinued nor be in any way prejudicially affected by reason of amalgamation of Amalgamating Companies with Amalgamated Company or anything contained in the Scheme.

Furthermore, on or after the Effective Date, all rights, entitlements and powers to revise returns and filings of Amalgamating Companies under the tax laws, and to claim refunds and/ or credits for the taxes paid, etc. and for matters incidental thereto, shall be available to and vest with Amalgamated Company.

15.5 Upon the coming into effect of this Scheme, all tax compliances under any tax laws by Amalgamating Companies on or after Appointed Date shall be deemed to be made by Amalgamated Company.

#### PART - III

#### **16. CONSIDERATION**

- 16.1 Since Amalgamating Company 1 is the wholly owned subsidiary of Amalgamated Company, upon the Scheme becoming effective, all the equity shares held by Amalgamated Company and its nominees in Amalgamating Company 1 shall stand cancelled and extinguished as on Appointed Date. Accordingly, there will be no issue and allotment of equity shares of Amalgamated Company to the shareholders of Amalgamating Company 1 upon the Scheme being effective.
- 16.2 Upon this Scheme becoming effective Amalgamated Company shall, without any further application, act or deed, issue and allot equity shares to Eligible Members of Amalgamating Company 2 whose names appear in the register of its members on the Record Date or to such of their respective heirs, executors, administrators or other legal representatives or other successors in title as aforesaid in the following manner (hereinafter referred as Share Exchange Ratio):-

"one fully paid up equity share of face value of INR 2/- (Indian Rupees Two) of the Amalgamated Company to be issued and allotted to the Eligible Members of the Amalgamating Company 2 against one fully paid up equity share of face value of INR 2/- (Indian Rupees Two) each held in the Amalgamating Company 2."

- 16.3 Upon the Scheme being effective, and in consideration to Amalgamating Company 1, being shareholder of Amalgamating Company 2, in terms of the Scheme, 1,69,70,000 equity shares held by Amalgamating Company 1 i.e. approximately 55.82% of the total equity shares of Amalgamating Company 2, shall stand cancelled and extinguished and in lieu thereof, no allotment of any shares in Amalgamated Company shall be made against those 55.82% of the total equity shares of Amalgamating Company 2.
- 16.4 Upon the coming into effect of this Scheme, the share certificates, if any, and/or the shares in electronic form representing the shares held by Amalgamating Company 1 in Amalgamating Company 2 shall be deemed to be cancelled without any further act or deed for cancellation thereof by Amalgamated Company.
- 16.5 In the event of there being any pending share transfers, whether lodged or outstanding, of any member of Amalgamating Company 2, the Board of Amalgamated Company shall be empowered in appropriate cases, prior to or even subsequent to the Record Date, to effectuate such a transfer as if such changes in registered holder were operative as on the Record Date,

in order to remove any difficulties arising to the transferor of the shares in Amalgamating Company 2 and in relation to the shares issued by Amalgamated Company, after the effectiveness of the Scheme. The Board of Amalgamated Company shall be empowered to remove such difficulties as may arise in the course of implementation of this Scheme and registration of new shareholders in Amalgamated Company on account of difficulties faced in the transaction period.

- 16.6 The issue and allotment of Amalgamated Company Shares by Amalgamated Company to Eligible Members as provided in this Scheme is an integral part thereof and shall be deemed to have been carried out as if the procedure laid down under Section 62 read with Section 42 of The Act and any other applicable provisions of The Act were duly complied with.
- 16.7 Where Amalgamated Company Shares are to be allotted to heirs, executors or administrators or, as the case may be, to successors of deceased equity shareholders of Amalgamating Company 2, the concerned heirs, executors, administrators or successors shall be obliged to produce evidence of title satisfactory to the Board of Amalgamated Company.
- 16.8 Promptly upon the issuance of Amalgamated Company Shares pursuant to this Clause 16, Amalgamated Company shall prepare and file applications, along with all supporting documents, to obtain approval from SEBI and the Stock Exchanges, for listing of such Amalgamated Company Shares. Immediately upon receipt of such approval, Amalgamated Company shall take all necessary steps to obtain trading approval for Amalgamated Company Shares. Amalgamated Company shall ensure that steps for listing of Amalgamated Company Shares are completed, and trading of Amalgamated Company Shares are completed, and trading of Amalgamated Company Shares commences within the period prescribed the time period under the SEBI Circular. Amalgamated Company Shares allotted pursuant to this Scheme shall remain frozen in the depositories system till relevant directions in relation to listing/trading are given by the relevant Stock Exchanges.
- 16.9 Amalgamated Company Shares to be issued and allotted by Amalgamated Company in terms of this Scheme shall be subject to the provisions of the memorandum and articles of association of Amalgamated Company and shall rank pari passu in all respects and shall have the same rights attached to the then existing equity shares of Amalgamated Company.
- 16.10 Amalgamated Company Shares shall be issued in dematerialized form to all Eligible Shareholders holding Amalgamating Company 2 Shares, in accordance with the Applicable Laws.

16.11 Amalgamated Company Shares to be issued by Amalgamated Company in respect of Amalgamating Company 2 Shares, the allotment or transfer of which is held in abeyance under Applicable Law shall, pending allotment or settlement of dispute by order of the appropriate court or otherwise, also be kept in abeyance in like manner by Amalgamated Company.

#### **17.** ACCOUNTING TREATMENT

#### 17.1 IN THE BOOKS OF AMALGAMATED COMPANY

Upon the Scheme becoming effective Amalgamated Company shall account for the amalgamation of Amalgamating Companies in its books of account in accordance with 'Pooling of Interest Method' of accounting as laid down in Appendix-C of IND-AS 103 (Business Combinations of entities under common control) read with Institute of Chartered Accountants of India Ind AS Technical Facilitation Group ('ICAI ITFG') Clarification as under:

- 17.1.1 All the assets, and liabilities in the books of Amalgamating Companies shall be recorded by Amalgamated Company in its books of account at their respective carrying amounts as appearing in the books of Amalgamating Companies. No adjustment shall be made to reflect fair values, or recognise any new assets or liabilities.
- 17.1.2 The identity of reserves shall be preserved and shall appear in the financial statements of Amalgamated Company, in the same form, in which they appeared in the financial statements of Amalgamating Companies.
- 17.1.3 Inter-company transactions and balances including loans, advances, amount receivable or payable inter-se between the Amalgamating Companies and the Amalgamated Company as appearing in their books of account, if any, shall stand cancelled.
- 17.1.4 The carrying amount of investments in the equity shares of Amalgamating Company 1 to the extent held by Amalgamated Company and carrying amount of investments in the equity shares of Amalgamating Company 2 to the extent held by Amalgamating Company 1, shall stand cancelled pursuant to Clause 16 of this Scheme and there shall be no further obligation in that behalf.

- 17.1.5 Amalgamated Company shall credit the aggregate face value of equity shares issued by it to the Eligible Members of Amalgamating Company 2 pursuant to Clause 16.2 of this Scheme to the equity share capital account in its books of account.
- 17.1.6 The difference, if any, between the net assets transferred to Amalgamated Company pursuant Clause 17.1.1 as reduced by reserves recorded in Amalgamating Companies pursuant to Clause 17.1.2 and after giving effect to adjustments mentioned in Clause 17.1.3 and Clause 17.1.4 and Clause 17.1.5, shall be adjusted in accordance with Appendix-C of IND-AS 103 (Business Combinations of entities under common control) read with ICAI ITFG Clarification.
- 17.1.7 In case of any differences in the accounting policies between Amalgamating Companies and Amalgamated Company, the impact of the same will be quantified and adjusted in the capital reserves of Amalgamated Company to ensure that the financial statements of Amalgamated Company reflect the true financial position on the basis of consistent accounting policies.
- 17.1.8 On the Scheme becoming effective, the financial statements of Amalgamated Company (including comparative period presented in the financial statements of Amalgamated Company, if required) shall be restated for the accounting impact of Amalgamation, as stated above, as if amalgamation had occurred from the acquisition date (date when common control was established) or beginning of the said comparative period; whichever is later.

### 17.2 IN THE BOOKS OF AMALGAMATING COMPANIES

17.2.1 As Amalgamating Companies shall stand dissolved without being wound up upon the Scheme becoming effective as mentioned in clause 22 of the Scheme and all the assets and liabilities shall be transferred to Amalgamated Company, hence there is no accounting treatment prescribed under this Scheme in the books of Amalgamating Companies.

# 18. SUB-DIVISION OF FACE VALUE OF EQUITY SHARES OF AMALGAMATING COMPANY 1 AND COMBINATION OF AUTHORISED SHARE CAPITAL

18.1. As an integral part of the Scheme, the face value of 1 (One) equity share of Amalgamating Company 1 amounting to INR 10/- (Indian Rupees Ten Only) shall be sub-divided into face value of INR 2/- (Indian Rupees Two only) comprising 5 equity shares of Amalgamating Company 1; accordingly, authorised share capital of Amalgamating Company 1 shall be restructured as under:

"The authorised share capital of Amalgamating Company 1 is INR 7,00,00,000/- (Indian Rupees Seven crore only) divided into 3,50,00,000 (Thee Crore Fifty Lacs) equity shares of INR 2 each (Indian Rupees Two only).

- 18.2. The members of Amalgamating Company 1, on approval of Scheme, shall be deemed to have given approval u/s 61 of the Act and all other applicable provisions of the said act for subdivision of the face value of equity shares and for amendment to the authorised share capital of Amalgamating Company 1 and no separate resolutions will be required to be passed for sub-division of the face value of equity shares of Amalgamating Company 1 and for amendment of authorised share capital of Amalgamating Company 1 and for amendment of authorised share capital of Amalgamating Company 1 under section 61 of the Act and no separate notice will be required to be given to the Registrar of Companies, for intimation of sub-division under section 64 of the Act.
- 18.3. Upon the Scheme becoming effective, the authorised share capital of Amalgamated Company in terms of its Memorandum of Association and Articles of Association shall automatically stand enhanced by the authorised share capital of Amalgamating Companies as on the Effective Date without any further act, instrument or deed on the part of Amalgamated Company and the Memorandum of Association and Articles of Association of Amalgamated Company (relating to the authorised share capital) shall, without any further act, instrument or deed, be and stand altered, modified and amended, and consent of the shareholders to the Scheme shall be deemed to be sufficient for the purposes of effecting this amendment and no further resolution(s) under section 13, section 14, section 61 and section 232 of The Act and any other applicable provisions of the Act, would be required to be separately passed and for this purpose the stamp duties and fees paid on the authorised share capital of Amalgamated Company on its authorised share capital subsequent to the amalgamation and no fee shall be payable by Amalgamated Company for increase in the authorised share capital to that extent.
- 18.4. The filing fees and stamp duty already paid by Amalgamating Companies on its authorised share capital shall be utilized and applied to increased share capital of Amalgamated Company, and shall be deemed to have been so paid by Amalgamated Company on such combined authorised share capital. Further, Amalgamated Company shall pay the requisite fee, if any, that arises due to the difference in maximum statutory fee as per the Act payable on such combined authorised share capital.

- 18.5. It is hereby clarified that Amalgamated Company through its Board, if required, would be entitled to make appropriate reclassification/ combination of its authorised share capital and provide suitable clarifications to the Registrar of Company with regard to the clubbing of the authorised share capital of Amalgamating Companies with Amalgamated Company.
- 18.6. Pursuant to this Scheme, Amalgamated Company shall file the requisite forms / documents with the Registrar of Companies, Delhi or any other Applicable Authority for such increase of the authorised share capital.

#### PART - IV

#### **19.** APPROVAL OF THE SCHEME THROUGH E-VOTING

The approval of shareholders of Amalgamating Company 2 and Amalgamated Company shall be obtained through e-Voting (after disclosure of all material facts in the explanatory statement sent to the shareholders in relation to this Scheme). The Scheme shall be acted upon only if the votes cast by public shareholders in favour of the resolution are more than the number of votes cast by public shareholders against it in accordance with the SEBI Circular.

#### **20. DIVIDENDS**

- 20.1 Notwithstanding the above clauses of the Scheme, Amalgamating Companies and Amalgamated Company shall be entitled to declare and pay dividends, whether interim or final, to their respective shareholders in respect of the accounting period prior to the Effective Date.
- 20.2 The holders of the shares of Amalgamating Companies and Amalgamated Company shall, save as expressly provided otherwise in this Scheme, continue to enjoy their existing rights under their respective Articles of Association including the right to receive dividends.
- 20.3 It is clarified that the aforesaid provisions in respect of declaration of dividends are enabling provisions only and shall not be deemed to confer any right on any shareholder to demand or claim any dividends which, subject to the provisions of the Act, shall be entirely at the discretion of the respective Boards, and subject to the approval, if required, of the shareholders of Amalgamating Companies and Amalgamated Company as the case may be.

### 21. SAVING OF CONCLUDED TRANSACTIONS

The transfer of properties and liabilities under Clause 8 and the continuance of proceedings by or against Amalgamated Company under Clause 12 shall not affect any transaction or proceedings already concluded by Amalgamating Companies on or before the date when Amalgamating Companies adopts the Scheme in its Board meeting, and after the date of such adoption till the Effective Date, to the end and intent that Amalgamated Company accepts and adopts all acts, deeds and things done and executed by Amalgamating Companies in respect thereto as done and executed on behalf of itself.

#### 22. DISSOLUTION OF THE AMALGAMATING COMPANIES

On the Scheme coming into effect, Amalgamating Companies shall, without any further act or deed, stand dissolved without winding up.

#### 23. APPLICATIONS TO THE TRIBUNAL/ OTHER AUTHORITY

- 23.1 Amalgamating Companies and Amalgamated Company shall, with all reasonable dispatch, make applications to Tribunal, seeking orders for dispensing with or convening, holding and conducting of the meetings of the shareholders and/ or creditors of Amalgamating Companies and Amalgamated Company as may be directed by the Tribunal.
- 23.2 Amalgamating Companies and Amalgamated Company shall, with all reasonable dispatch, apply to Tribunal for sanctioning the Scheme under the applicable provisions of the Act, and for such other order or orders, as the said Tribunal may deem fit for carrying this Scheme into effect.

#### 24. CONDITIONALITY OF SCHEME

The Scheme is conditional upon and subject to:

- (a) Amalgamating Companies and Amalgamated Company filing the Scheme approved by their respective Board of Directors with the designated Stock Exchanges fixed by the Board of Directors of Amalgamating Companies and Amalgamated Company respectively, in terms of the SEBI Circular and receiving a 'no objection' and/or 'observation' letter.
- (b) the Scheme being agreed to by the requisite majority in number and value of such classes of persons including the respective shareholders and secured and unsecured creditors of each of Amalgamating Companies and Amalgamated Company except to the extent exempted by the Tribunal;
- (c) Approval of the shareholders of Amalgamating Companies and Amalgamated Company through e-voting and/or any other mode as may be required under any Applicable Law and the SEBI Circular. The Scheme shall be acted upon only if the votes cast by the public shareholders in favour of the proposal are more than the number of votes cast by the public shareholders of Amalgamating Company 2 and Amalgamated Company, against it as required under the SEBI Circular. The term 'public' shall carry the same meaning as defined under Rule 2 of the Securities Contracts (Regulation) Rules, 1957;

- (d) The sanction of this Scheme by the NCLT under Sections 230 to 232 of The Act, and other applicable provisions, if any, of The Act in favour of Amalgamating Companies and Amalgamated Company;
- such other sanctions and approvals including sanctions of any statutory or regulatory authority including Stock Exchanges and SEBI, as may be required in respect of the Scheme, being obtained;
- (f) there not being any order from any Appropriate Authority that has the effect of making Amalgamation illegal or otherwise restraining or preventing its consummation;
- (g) there not being any order from any Appropriate Authority that has the effect of making the transfer of the intellectual property being used in relation to Amalgamating Companies' business illegal or otherwise restraining or preventing its transfer; and
- (h) filing of the certified copies of the order of the Tribunal sanctioning the Scheme under the applicable provisions of the Act with the Registrar of Companies, Delhi and Haryana.

### 25. EFFECT OF NON-APPROVALS

- 25.1 In the event the Scheme is not sanctioned by the Tribunal for any reason whatsoever or for any other reasons the Scheme cannot be implemented, the Scheme shall become null and void and shall be of no effect and in that event no rights and/or liabilities shall accrue to or be incurred *inter-se* by Amalgamating Companies and Amalgamated Company and each of Amalgamating Companies and Amalgamated Company shall bear and pay its respective costs, charges and expenses for and/or in connection with the Scheme.
- 25.2 It is expressly clarified, for the removal of doubt that if any of the components of this Scheme cannot be implemented or effected for any reason whatsoever, the remaining component(s) shall not in any way be affected or impaired and Scheme with the remaining component(s) shall be implemented.

# 26. AMENDMENT OR MODIFICATION AND OTHER MATTERS PERTAINING TO SCHEME

The Board of Amalgamating Companies and Amalgamated Company may assent to any modification(s) or amendment(s) in this Scheme which the Tribunal and/ or any other authorities may deem fit to direct or impose or which may otherwise be considered necessary or desirable for settling any question or doubt or difficulty that may arise for implementing and/ or carrying out the Scheme and the Board of Amalgamating Companies and Amalgamated Company and after the dissolution of Amalgamating Companies, the Board of Directors of Amalgamated Company be and are hereby authorised to take such steps and do all acts, deeds and things as may be necessary, desirable or proper to give effect to this Scheme and to resolve any doubts, difficulties or questions whether by reason of any orders of the Tribunal or of any directive or orders of any other authorities or otherwise howsoever arising out of, under or by virtue of this Scheme and Amalgamated Company may assent to withdrawal of the scheme at any stage even after sanctioning of the Scheme.

#### 27. REVOCATION AND SEVERABILITY

- 27.1 In the event of any of the said sanctions and approvals not being obtained and/or complied with and/or satisfied and/or this Scheme not being sanctioned by the Tribunal or such other appropriate authority and/or order or orders not being passed as aforesaid within such period as may be mutually agreed upon by the respective Board of Amalgamating Companies and Amalgamated Company, this Scheme shall stand revoked, cancelled and be of no effect.
- 27.2 In the event of any of the conditions that may be imposed by the Tribunal or other authorities and which Amalgamating Companies and Amalgamated Company may find unacceptable for any reason, then Amalgamating Companies and Amalgamated Company are at liberty to withdraw the Scheme.
- 27.3 The Board of Amalgamating Companies and Amalgamated Company shall be entitled to withdraw, revoke, cancel and declare the Scheme of no effect if they are of view that the coming into effect of the Scheme could have adverse implications on Amalgamating Companies and Amalgamated Company.
- 27.4 In the event of revocation under Clause 27.1, Clause 27.2 and Clause 27.3 above, no rights and liabilities whatsoever shall accrue to or be incurred inter se to Amalgamating Companies

and Amalgamated Company and their respective shareholders or creditors or employees or any other person save and except in respect of any act or deed done prior thereto as is contemplated hereunder or as to any right, liability or obligation which has arisen or accrued pursuant thereto and which shall be governed and be preserved or worked out in accordance with the applicable law and in such case, each of Amalgamating Companies and Amalgamated Company shall bear and pay its respective costs, charges and expenses for and/or in connection with the Scheme.

#### 28. COSTS, CHARGES AND EXPENSES

All costs, charges, taxes including duties (including the stamp duty and/ or transfer charges, if any, applicable in relation to this Scheme), levies and all other expenses, if any (save as expressly otherwise agreed) of Amalgamating Companies and Amalgamated Company arising out of or incurred in carrying out and implementing this Scheme and matters incidental thereto shall be borne and paid by Amalgamated Company.

FREE OF COST COPY

| 1

# IN THE NATIONAL COMPANY LAW TRIBUNAL COURT NO. IV, NEW DELHI CA (CAA)-107/(ND)/2021

{Sections 230-232 and Other Applicable Provisions of The Companies Act, 2013 Read with Companies (Compromises, Arrangements, And Arrangements) Rules, 2016}

# **IN THE MATTER OF:**

# SCHEME OF AMALGAMATION OF

Shree Lakshmi Metal Udyog Limited (Transferor Company No.1/Applicant Company-1) AND

Apollo Tricoat Tubes Limited (Transferor Company No.2/ Applicant Company-2)

# WITH

APL Apollo Tubes Limited (Transferee Company No.3/ Applicant Company-3) AND

THEIR RESPECTIVE CREDITORS AND SHAREHOLDERS

ORDER PRONOUNCED ON: 30.11,2021

CORAM: DR. DEEPTI MUKESH HON'BLE MEMBER (JUDICIAL)

MS. SUMITA PURKAYASTHA HON'BLE MEMBER (TECHNICAL)

# MEMO OF PARTIES

# Shri Lakshmi Metal Udhyog Limited

Having its registered office at: 37, Hargobind Enclave, Vikas Marg, Delhi – 110092.

... Transferor Company No.1/Applicant Company-1

AND

# Apollo Tricoat Tubes Limited

Having registered office at: 37, Hargobind Enclave.Vikas Marg, Delhi-110092

...Transferor Company No.2/ Applicant Company-2 WITH

# APL Apollo Tubes Limited

Having registered office at: 37, Hargobind Enclave,Vikas Marg, Delhi-110092

... Transferee Company/ Applicant Company-3

For the	Applicants
---------	------------

:Mr. Mahesh Agarwal, Adv. Mr. Rajeev Kumar, Adv.: Ms. Hemlata Rawat, Adv.

For The OL

Mr.Aayushmaan Vatsyayana, Adv.

### <u>ORDER</u> Per- Dr. Deepti Mukesh, Member (Judicial)



- 1. This is an application filed by Shri. Lakshmi Steel Metal Udyog (for brevity "Transferor Company No.1"), Apollo Tricoat Tubes Limited (for brevity "Transferor Company No.2") and APL Apollo Tubes Limited (for brevity "Transferee Company"), jointly under section 230-232 of Companies Act, 2013, and other applicable provisions of the Companies Act, 2013 read with Companies (Compromises, Arrangements and Amalgamations) Rules, 2016 in relation to the Scheme of Amalgamation (hereinafter referred to as the "SCHEME") proposed between the applicants.
- 2. An affidavit in support of the above application sworn by Mr. Shivam Maheshwari, Mr. Surbhi Arora and Mr. Deepak C S,being the authorized representative of the Transferor Company No.1, Transferor Company No.2 and Transferee Companyrespectively, who has been authorized vide board resolution dated 27.02.2021 passed at their respective board meetings. The copy of respective board resolutions dated 27.02.2021 have been annexed. It is also represented that the registered office of all the applicant companies is under the domain of Registrar of Companies, NCT of New Delhi & Haryana and within the territorial jurisdiction of this Tribunal.
- 3. The Transferor No.1 Company is a public limited company incorporated on 25.04.1994 under the provisions of Companies Act, 1986, bearing CIN: U85110DL1994PLC224835and having registered office at 37, Hargobind Enclave, Vikas Marg, Delhi- 110092. The company was initially incorporated in the name and style of "Estima Investment & Financial Services Private Limited."Thereafter on 13.01.1995 the company was converted from private limited company to Public limited company and the name of the company was changed from "Estima Investment & Financial Services Private Limited" to "Estima Investment & Financial Services Limited." Again on 16.09.2003, the name of the company was again changed from "Estima Investment & Financial

Services Limited" to "Shri Lakshmi Metal Udhyog Limited."The fresh certificates of incorporation issued by the Ministry of Corporate Affairs have been annexed. The Authorized Share Capital of the Companyis Rs. 7,00,00,000/- (divided into 70,00,000 Equity Shares of Rs. 10/- each) and the Issued, subscribedand Paid-Up Share Capital is Rs. 5,89,50,000/- (divided into 58,95,000 Equity shares of Rs. 10/- each).The company is engaged in the business of production of ERW steel Tubes and GP coils.

- 4. The Transferor No.2 Company is a public limited company incorporated on 12.01.1983 under the provisions of Companies Act, 1986, bearing CIN: L74900DL1983PLC014972 and having registered office at 37, Hargobind Enclave, Vikas Marg, Delhi- 110092. The company was initially incorporated in the name and style of "Best Steel Logistics Limited." On 21.08.2018 the name of the company was changed to "Apollo Tricoat Tubes Limited" On 28.07.2014, the company was listed on BSE limited. The fresh certificates of incorporation issued by the Ministry of Corporate Affairs have been annexed. The Authorized Share Capital of the Company is Rs. 6,50,00,000/- (divided into 3,25,00,000 Equity Shares of Rs. 2/- each) and the Issued, subscribed and Paid-Up Share Capital is Rs. 6,08,00,000/- (divided into 3,04,00,000 Equity shares of Rs. 2/- each). The company is engaged in the business of production of steel designer roofing, fencing, steel door frames, designer hand railing etc.
- 5. The Transferee Company is a public limited company, incorporated on 24.02.1986under the provisions of Companies Act, 1956, bearing CIN: L74899DL1986PLC023443 and having registered office at37, Hargobind Enclave, Vikas Marg, Delhi- 110092.The company was initially incorporated in the name and style of "*Bihar Tubes Private Limited*", on 19.10.1993, the company was converted from Private limited company to Public limited company and the name of the company was changed from "Bihar Tubes Private limited" to "Bihar Tubes limited." Thereafter, again on 07.07.2010 the name of the company was changed from "Bihar Tubes Private limited" to "APL Apollo Tubes

Limited." On 05.12.2011 the shares of the company were listed on BSE limited and on 14.12.2011 the shares of the company were listed on National Stock Exchange of India limited. The fresh certificates of incorporation issued by the Ministry of Corporate Affairs have been annexed. The Authorized Share Capital of the Companyis Rs.45,00,00,000 /- (divided into 22,50,00,000 Equity shares of Rs.2/- each) and the Issued, Subscribed and Paid-Up Share Capital is Rs. 24,97,92,000/- (Divided into 12,48,96,000 Equity Share of Rs. 2/- each). The company is engaged in the business of production of EW steels tubes.

- 6. All the applicant companies have filed their respective Memoranda and Articles of Association inter alia delineating their object clauses, as well as their last Audited Annual Accounts for the year ended 31<sup>st</sup> March 2021 and the provisional balance sheet upto 30<sup>th</sup> June 2021.
- 7. The Board of Directors of all the Applicant companies vide meeting held on27<sup>th</sup> February 2021 have unanimously approved the proposed Scheme of amalgamation as contemplated above. Copies of resolutions passed in the said board meetings of all the applicant companies have been placed on record.
- 8. That all the applicant companies have annexed the certificates from statutory auditors in compliance under Section 133 of the Companies Act, 2013 read with Rule 7 of companies (Accounts) Rules, 2014 and other Generally Accepted Accounting Principles.
- 9. That the Transferor No.1 company is not a listed therefore no objection from BSE or NSE is not required. As regards the Transferor No.2 company no objection letter obtained from BSE limited dated 02, August 2021 is annexed and as regards the Transferee Company no objection letters obtained from BSE limited and National Stock Exchange of the India Limited dated 02, August 2021 are annexed.

- 10. It is stated that the Transferor No.1 Company is having Seven Equity Shareholders, certificate from Chartered Accountants certifying list of shareholders is annexed. It is further represented that the Company has one Secured Creditor and 126 unsecured creditors, certificate from Chartered Accountants certifying list of secured and unsecured creditors is annexed.
  - (i) In relation to the shareholders, it seeks directions for holding/convening of the meetings.
  - (ii) In relation to the secured creditors of the Company, it seeks directions for holding/convening of the meetings.
  - (i) In relation to the unsecured creditors of the Company, it seeks directions for holding/convening of the meetings.
- 11. It is stated that the Transferor No.2 Company is having 25,957 Equity Shareholders, certificate from Chartered Accountants certifying list of shareholders is annexed. It is further represented that the Company has three Secured Creditor and 380 unsecured creditors, certificate from Chartered Accountants certifying list of secured and unsecured creditors is annexed.
  - (i) In relation to the shareholders, it seeks directions for holding/convening of the meetings.
  - (ii) In relation to the secured creditors of the Company, it seeks directions for holding/convening of the meetings.
  - (iii)In relation to the unsecured creditors of the Company, it seeks directions for holding/convening of the meetings.
- 12. It is stated that the Transferee Company is having 65,695 Equity Shareholders, certificate from Chartered Accountants certifying list of shareholders is annexed. It is further represented that the Company has Five Secured Creditor and 1076 unsecured creditors, certificate from Chartered Accountants certifying list of secured and unsecured creditors is annexed.
  - (i) In relation to the shareholders, it seeks directions for holding/convening of the meetings.

- (i) In relation to the secured creditors of the Company, it seeks directions for holding/convening of the meetings.
- (ii) In relation to the unsecured creditors of the Company, it seeks directions for holding/convening of the meetings.
- 13. The appointed date as specified in the Scheme is 1<sup>st</sup> April, 2021 subject to the directions of this Tribunal.
- 14. The Transferor No.2 and the Transferee company are public companies limited companies limited by shares and are governed by the rule and regulations of SEBI. Further the book value of assets and turnover of the Applicants do not fall within the definition of "combinations" under the Competition Act, 2002 and therefore, there is no requirement of seeking approval from Competition Commission of India.
- 15. There are no pending investigation or proceedings against the applicant companies under the provisions of companies act.
- 16. Taking into consideration the submissions and the documents filed therewith, we propose to issue the following directions with respect to calling, convening and holding of the meetings of the Shareholders, Secured and Unsecured Creditorsof all the applicant companies as follows: -
  - A) In relation to the Transferor No.1 Company:
    - (i) With respect to Equity shareholders: Meeting of the equity shareholders be convened, virtually on 07<sup>th</sup>February 2022 at 10:00 A.M. The quorum of the meeting shall be 2 in number
    - (ii) With respect to Secured Creditors: Meeting of the secured creditors be convened, virtually on 07<sup>th</sup> February 2022 at 11:30 A.M. The quorum of the meeting shall be 1 in number
    - (iii) With respect to Unsecured Creditors: Meeting of the unsecured Creditor be convened, virtually on 07<sup>th</sup> February 2022 at 12:30 P.M. The quorum of the meeting shall be40<sup>cm</sup> number

### B) In relation to Transferor No.2 Company:

- (i) With respect to Equity shareholders: Meeting of the equity shareholders be convened, virtually on 07<sup>th</sup> February 2022 at 4:30
   P.M. The quorum of the meeting shall be 5000 in number
- (ii) With respect to Secured Creditors: Meeting of the secured creditors be convened, virtually on 07<sup>th</sup> February 2022 at 2:30 A.M. The quorum of the meeting shall be 1 in number
- (iii) With respect to Unsecured Creditors: Meeting of the unsecured Creditor be convened, virtually on 07<sup>th</sup> February 2022 at 3:30 P.M. The quorum of the meeting shall be 90 in number

### C) In relation to the Transferee Company:

- (i) With respect to Equity shareholders: Meeting of the equity shareholders be convened, virtually on 08<sup>th</sup> February 2022 at 02:00
   P.M. The quorum of the meeting shall be 15000 in number
- (ii) With respect to Secured Creditors: Meeting of the secured creditors be convened, virtually on 08<sup>th</sup> February 2022 at 10:30 A.M. The quorum <sup>-</sup> of the meeting shall be 2 in number
- (iii) With respect to Unsecured Creditors: Meeting of the unsecured Creditor be convened, virtually on 08<sup>th</sup> February 2022 at 11:30 P.M. The quorum of the meeting shall be 250 in number
- 17. The meetings of the Equity shareholders, secured and unsecured creditors of all the applicant companies shall be convened as directed:
  - (i) The chairperson appointed for the meeting is Ms. Deepa Krishnan, Former Member (Technical) NCLT having email id
  - (ii) The alternate Chairperson appointed for the meetings is Ms. Swarlipi
     Deb Roy, Advocate, having contact no. 8510094876 and email id:
     rkabcl\_sdr@yahoo.in

- (iii)The observer/Scrutinizer appointed for the meeting is Ms. Shruti Rawat, PCS having contact no. 8377836964
- (iv)The fees for all the appointees above named in addition to meeting their incidental expense shall be as follows:
  - a) For the Chairperson: Rs. 2,00,000/-
  - b) For the alternate Chairperson: Rs.1,40,000/-
  - c) For theobserver:Rs. 1,15,000/-
- (v) The chairperson will file report within a week from the date of holding of the above said meetings.
- (vi)The notice of the above said meetings shall be sent by both the Applicant companies through registered post or through courier or through email, 30 days in advance before the scheduled date of the meeting, indicating the day, date, the place and the time as aforesaid, together with a proposed scheme of amalgamation, copy of explanatory statement as required to be sent under the companies Act, 2013, the prescribed from of proxy shall also be sent along and in addition to the above and any other documents as may be prescribed under the Act or rules may also be duly sent with the notice.
- (vii) The Applicant Companies shall publish advertisement in the newspapers namely, "Business Standard" (English, Delhi edition) and "Business Standard" (Hindi, Delhi edition) not less than 30 days before the aforesaid meetings.
- (viii) Voting shall be allowed on the proposed Scheme by voting in person, the chairperson shall be responsible to report the result of the meeting within a period of 3 days of the conclusion of the hearing with details of voting on the proposal scheme.
- 18. Notice of this application shall also be served on the following Statutory Authorities:
  - (i) Regional Director, Ministry of Corporate Affairs, B-2 Wing, 2 Floor, Paryawaran Bhavan, CGO Complex, New Delhi-110003;

- 18. Notice of this application shall also be served on the following Statutory Authorities:
  - (i) Regional Director, Ministry of Corporate Affairs, B-2 Wing, 2 Floor, Paryawaran Bhavan, CGO Complex, New Delhi-110003;
  - (ii) Registrar of Companies at 4 floor, IFCI Tower, 61, Nehru Place, New Delhi-110019;
  - (iii)Official liquidator, Lok Nayak Bhavan, 8 Floor, Khan Market, New Delhi-110001;
  - (iv)Income Tax Department, Income Tax Office, Additional Commissioner of Income Tax, Special Range 4, Central Revenue Building, IP Estate, New Delhi-110002. The notices to Income Tax Authorities shall disclose sufficient details like PAN, ward numbers and assessing officers
  - (v) and to such other Sectoral Regulatory Authorities who may govern the working of the respective companies involved in the Scheme.

The application is allowed on the aforesaid terms and stands disposed of.

SD/-SUMITA PURKAYASTHA MEMBER (TECHNICAL)

SD/-DR. DEEPTI MUKESH MEMBER (JUDICIAL)

ş

सहायक/ पंजीयक ASSISTANT REGISTRAR राष्ट्रीय कम्पनी विधि अधिकरण NATIONAL COMPANY LAW TRIBUNAL C.G.O. COMPLEX, NEW DELHI-1 1,003

# SSPA & CO.

Chartered Accountants 1st Floor, "Arjun", Plot No. 6 A, V. P. Road, Andheri (W), Mumbai - 400 058. INDIA. Tel. : 91 (22) 2670 4376 91 (22) 2670 3682 Fax : 91 (22) 2670 3916 Website : www.sspa.in

### **STRICTLY PRIVATE & CONFIDENTIAL**

February 27, 2021

**The Board of Directors APL Apollo Tubes Limited** 37, Hargovind Enclave, Vikas Marg, Delhi – 110 092 The Board of Directors Apollo Tricoat Tubes Limited 37, Hargovind Enclave, Vikas Marg, Delhi – 110 092

**The Board of Directors Shri Lakshmi Metal Udyog Limited** 37, Hargovind Enclave, Vikas Marg, Delhi – 110 092

Dear Sir(s) / Madam(s),

# Sub: Recommendation of fair equity share exchange ratio for the proposed amalgamation of Apollo Tricoat Tubes Limited and Shri Lakshmi Metal Udyog Limited into APL Apollo Tubes Limited

We refer to the engagement letter dated February 05, 2021 whereby we, SSPA & Co., Chartered Accountants (hereinafter referred to as 'SSPA' or 'Valuer' or 'We') have been appointed by the management of Apollo Tricoat Tubes Limited, Shri Lakshmi Metal Udyog Limited and APL Apollo Tubes Limited (hereinafter collectively referred to as 'the Management') to issue a report containing recommendation of fair equity share exchange ratio for the proposed amalgamation of Apollo Tricoat Tubes Limited (hereinafter referred to as 'ATTL' or 'Transferor Company 1) and Shri Lakshmi Metal Udyog Limited (hereinafter referred to as 'SLMUL' or Transferor Company 2) with APL Apollo Tubes Limited (hereinafter referred to as 'APL Apollo' or Transferee Company').

ATTL, SLMUL and APL Apollo are hereinafter collectively referred to as the 'Companies'.

### 1. SCOPE AND PURPOSE OF THIS REPORT

1.1 We have been informed by the Management that they are considering a proposal for amalgamation of ATTL and SLMUL with APL Apollo (hereinafter referred to as the



'Proposed Amalgamation') pursuant to the scheme of amalgamation between the Companies and their respective shareholders unde: Sections 230 to 232 and other applicable provisions of the Companies Act, 2013, including rules and regulations made thereunder (hereinafter referred to as the 'Scheme'). Subject to necessary approvals, the aforesaid Proposed Amalgamation will be with effect from Appointed Date of April 01, 2021 ('Appointed Date').

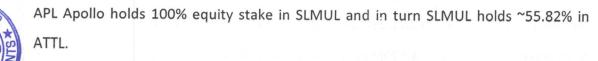
- 1.2 In this regards, we have been appointed by the Management to carry out the relative valuation of equity shares of the Companies and to recommend the fair equity share exchange ratio for the Proposed Amalgamation. The report is being furnished by SSPA in the capacity of Registered Valuer under section 247 of the Companies Act, 2013 which would suffice the requirements of Securities Exchange Board of India and Companies Act, 2013.
- 1.3 For the purpose of this valuation, we have carried out relative valuations of the Companies and the valuation is based on 'going concern' premise.
- 1.4 The report sets out our recommendation of the fair equity share exchange ratio and discusses the methodologies and approach considered for arriving at relative value of the equity shares of the APL Apollo and ATTL for the purpose of recommendation of share exchange ratio.

### 2. BRIEF BACKGROUND

### 2.1. APL APOLLO TUBES LIMITED

APL Apollo is a public limited Company incorporated in India on February 24, 1986 with its registered office in Delhi, India. The company is the largest producer of Electric Resistance Welded (ERW) Steel Pipes and Sections in India, with a capacity to produce 2.5 Million Tonnes per annum. The company caters extensively to the region and exports to over 20 countries globally. The company's vast distribution network is spread across India, with warehouses and branch offices in 29 cities. The company has four manufacturing units, one at Sikanderabad, Uttar Pradesh, one at Hosur, Tamilnadu, one at Raipur, Chhattisgarh and one at Murbad, Maharashtra.

The equity shares of the company are listed on The BSE Limited (BSE) and the The National Stock Exchange of India Limited (NSE).



The issued, subscribed and fully paid up equity share capital of the Transferee Company as on March 31, 2020 is INR 24.87 crores comprising of 2,48,69,015 equity shares of INR 10 each fully paid up.

### 2.2. APOLLO TRICOAT TUBES LIMITED

ATTL (formerly known as Best Steel Logistics Limited) incorporated on January 12, 1983 is engaged in the business of production of ERW steel tubes and GP Coils. The company has two manufacturing unit one at Malur Bangalore, and second at Ghaziabad Uttar Pradesh. The registered office of the Company is in New Delhi. The shares of the company are listed on the BSE. ATTL was acquired by APL Apollo through its subsidiary in FY 2018-19.

The issued, subscribed and fully paid up equity share capital of the Transferor Company 1 as on March 31, 2020 is INR 6.08 crores comprising of 3,04,00,000 equity shares of INR 2 each fully paid up.

### 2.3. SHRI LAKSHMI METAL UDYOG LIMITED

SLMUL is an unlisted public company incorporated on April 25, 1994 under the provisions of the Companies Act, 1956 as a private limited company with the name and style of Estima Investment & Financial Services Private Limited. Then, on January 13, 1995, the constitution of company changed from private limited company to public limited company and the name changed to 'Estima Investment & Financial Services Limited' and subsequently on September 16, 2003 the name changed to Shri Lakshmi Metal Udyog Limited. SLMUL is engaged in the business of manufacturing of steel tubes and pipes.

SLMUL is a wholely owned Subsidiary ('WoS') of APL Apollo.

The issued, subscribed and fully paid up equity share capital of the Transferor Company 2 as on March 31, 2020 is INR 5.90 crores comprising of 58,95,000 equity shares of INR 10 each fully paid up.

Since, SLMUL is a WoS of APL Apollo, on amalgamation all equity shares held by APL Apollo in SLMUL shall stand cancelled and no shares shall be issued to the shareholders of SLMUL upon its amalgamation with APL Apollo.

### 3. REGISTERED VALUER - SSPA & CO., CHARTERED ACCOUNTANTS

SSPA & Co., Chartered Accountants, is a partnership firm, located at 1st Floor, Arjun Building, Plot No. 6A, V. P. Road, Andheri (West), Mumbai - 400 058, India. SSPA is



engaged in providing various corporate consultancy services.

SSPA is a firm of practicising Chartered Accountants registered with The Institute of Chartered Accountants of India ('ICAI'). SSPA is also registered with the Insolvency and Bankruptcy Board of India ('IBBI'), as a Registered Valuer for asset class – 'Securities or Financial Assets' with Registration No. IBBI/RV-E/06/2020/126.

### 4. SOURCES OF INFORMATION

The valuation exercise is based on the following information which has been received from the Management and any information available in the public domain:

- (a) Annual Report of ATTL and APL Apollo for financial year ('FY') 2019-20.
- (b) Management certified financial statements of ATTL for 9 months period ended December 31, 2020 ('9ME Dec20').
- (c) Management certified consolidated balance sheet and profit and loss account of APL Apollo (excluding ATTL) for 9ME Dec20.
- (d) Financial projections of ATTL from FY 2020-21 to FY 2024-25.
- (e) Consolidated financial projections of APL Apollo (excluding ATTL) from FY 2020-21 to FY 2024-25.
- (f) Draft Scheme of Amalgamation.
- (g) Discussions with the Management on various issues relevant to valuation including prospects and outlook of the business, expected growth rate and other relevant information relating to future expected profitability, etc.
- (h) Such other information and explanations as we required and which have been provided by the Management including Management Representations.

# 5. SCOPE LIMITATIONS, ASSUMPTIONS, QUALIFICATIONS, EXCLUSIONS AND DISCLAIMERS

5.1. This report is subject to the scope and limitations detailed hereinafter. As such the report is to be read in totality, and not in parts, in conjunction with the relevant documents referred to herein and in the context of the purpose for which it is made. Further, our report on recommendation of fair equity share exchange ratio for the proposed amalgamation of ATTL and SLMUL with APL Apollo is in accordance with ICAI VS 2018 issued by The Institute of Chartered Accountants of India.

- 5.2. Valuation is not a precise science and the conclusions arrived at will be subjective and dependent on the exercise of individual judgment. There is, therefore, no indisputable single value. While we have provided an assessment of value by applying certain formulae which are based on the information available, others may place a different value.
- 5.3. The report assumes that the Companies comply fully with relevant laws and regulations applicable in its area of operations and usage unless otherwise stated, and that the Companies will be managed in a competent and responsible manner. Further, as specifically stated to the contrary, this report has given no consideration to matters of a legal nature, including issues of legal title and compliance with local laws, and litigations and other contingent liabilities that are not recorded/reflected in the balance sheet provided to us.
- 5.4. The draft of the present report was circulated to the Management (excluding the recommended fair equity share exchange ratio) for confirming the facts stated in the report and to confirm that the information or facts stated are not erroneous.
- 5.5. Valuation analysis and results are specific to the purpose of valuation and the Valuation Date mentioned in the report and is as per agreed terms of our engagement.
- 5.6. For the purpose of this exercise, we were provided with both written and verbal information including information detailed hereinabove in para 'Sources of Information'. Further, the responsibility for the accuracy and completeness of the information provided to us by the Companies / auditors / consultants, is that of the Companies. Also, with respect to explanations and information sought from the Companies, we have been given to understand by the Management that they have not omitted any relevant and material information about the Companies. The Management have indicated to us that they have understood that any omissions, inaccuracies or misstatements may materially affect our valuation analysis/conclusions.
- 5.7. Our work does not constitute an audit, due diligence or certification of these information referred to in this report including information sourced from public domain. Accordingly, we are unable to and do not express an opinion on the fairness or accuracy of any financial information referred to in this report and consequential impact on the present exercise. However, we have evaluated the information provided



to us by the Companies through broad inquiry, analysis and review. However, nothing has come to our attention to indicate that the information provided / obtained was materially misstated / incorrect or would not afford reasonable grounds upon which to base the report.

- 5.8. Our recommendation is based on the estimates of future financial performance as projected by the Management, which represents their view of reasonable expectation at the point of time when they were prepared, after giving due considerations to commercial and financial aspects of the Companies and the industry in which the Companies operate and taking into account the current economic scenario and business disruptions caused on account of spread of COVID-19 pandemic. But such information and estimates are not offered as assurances that the particular level of income or profit will be achieved, or events will occur as predicted. Actual results achieved during the period covered by the prospective financial statements may vary from those contained in the statement and the variation may be material. The fact that we have considered the projections in this exercise of valuation should not be construed or taken as our being associated with or a party to such projections.
- 5.9. We have relied on data from external sources also to conclude the valuation. These sources are believed to be reliable and therefore, we assume no liability for the truth or accuracy of any data, opinions or estimates furnished by others that have been used in this analysis. Where we have relied on data, opinions or estimates from external sources, reasonable care has been taken to ensure that such data has been correctly extracted from those sources and /or reproduced in its proper form and context.
- 5.10. A valuation of this nature involves consideration of various factors including those impacted by prevailing market trends in general and industry trends in particular. This report is issued on the understanding that the Management has drawn our attention to all the matters, which they are aware of concerning the financial position of the Companies and any other matter, which may have an impact on our opinion, on the value of the shares of the Companies including any significant changes that have taken place or are likely to take place in the financial position of the Companies. Events and transactions occurring after the date of this report may affect the report and assumptions used in preparing it and we do not assume any obligation to update, revise or reaffirm this report.



- 5.11. We are independent of the Companies and have no current or expected interest in the Companies or its assets. The fee paid for our services in no way influenced the results of our analysis.
- 5.12. Our report is not, nor should it be construed as our opining or certifying the compliance with the provisions of any law including companies, competition, taxation and capital market related laws or as regards any legal implications or issues arising in India or abroad from the Proposed Amalgamation.
- 5.13. Any person/party intending to provide finance/divest/invest in the shares/convertible instruments/business of the Companies shall do so after seeking their own professional advice and after carrying out their own due diligence procedures to ensure that they are making an informed decision.
- 5.14. The decision to carry out the Proposed Amalgamation (including consideration thereof) lies entirely with the parties concerned and our work and our finding shall not constitute a recommendation as to whether or not the parties should carry out the Proposed Amalgamation.
- 5.15. Our Report is meant for the purpose mentioned in Para 1 only and should not be used for any purpose other than the purpose mentioned therein. It is exclusively for the use of the Companies and may be submitted to regulatory/statutory authority for obtaining requisite approvals. The Report should not be copied or reproduced without obtaining our prior written approval for any purpose other than the purpose for which it is prepared. In no event, regardless of whether consent has been provided, shall SSPA assume any responsibility to any third party to whom the report is disclosed or otherwise made available.
- 5.16. SSPA nor its partners, managers, employees make any representation or warranty, express or implied, as to the accuracy, reasonableness or completeness of the information, based on which the valuation is carried out. We owe responsibility to only to the Companies that has appointed us under the terms of the Engagement Letter. We will not be liable for any losses, claims, damages or liabilities arising out of the actions taken, omissions or advice given by any other person. In no event shall we be liable for any loss, damages, cost or expenses arising in any way from fraudulent acts, misrepresentations or wilful default on part of the client or companies, their directors, employees or agents.



### 6. VALUATION APPROACH AND METHODOLOGIES

- 6.1. For the purpose of valuation, generally following approaches can be considered, viz,
  - (a) the 'Market' approach;
  - (b) the 'Income' approach; and
  - (c) the 'Asset' approach

6.2. Under the Asset approach, the Net Asset Value ('NAV') method is considered, which is based on the underlying net assets and liabilities of the company, taking into account operating assets and liabilities on a book value basis and appropriate adjustments for, interalia, value of surplus / non-operating assets.

In the present case, the business of APL Apollo and ATTL are intended to be continued on a 'going concern basis' and there is no intention to dispose-off the assets, therefore the Asset approach is not adopted for the present valuation exercise.

6.3. Considering the above, we have thought fit to consider a combination of 'Market' approach and 'Income' approach for valuation of equity shares of APL Apollo and ATTL. The report date is the valuation date.

### 6.4. MARKET APPROACH

In the present case, the equity shares of APL Apollo and ATTL are listed and frequently traded on recognized stock exchanges. Therefore, we have thought fit to use Market Price ('MP') Method for valuation of equity shares of APL Apollo and ATTL under Market Approach.

### 6.4.1. MARKET PRICE METHOD

The market price of an equity share, as quoted on a stock exchange, is normally considered as the fair value of the equity shares of that company where such quotations are arising from the shares being regularly and freely traded in, subject to the element of speculative support that may be inbuilt in the value of the shares.

As mentioned above, the equity shares of APL Apollo and ATTL are listed on recognized stock exchanges. The value of equity shares of APL Apollo and ATTL under this method is determined considering the share prices of APL Apollo and ATTL on NSE and BSE respectively over an appropriate period.

### 6.5. INCOME APPROACH

6.5.1. Under the 'Income' approach, equity shares of APL Apollo and ATTL are valued using'Discounted Cash Flow' ('DCF') Method.

- 6.5.2. Under the DCF method the projected free cash flows from business operations after considering fund requirements for projected capital expenditure and incremental working capital are discounted at the Weighted Average Cost of Capital (WACC). The sum of the discounted value of such free cash flows and discounted value of perpetuity is the value of the business.
- 6.5.3. The free cash flows represent the cash available for distribution to both the owners and the creditors of the business. The free cash flows are determined by adding back to profit before tax, (i) interest on loans, if any, (ii) depreciation and amortizations (non-cash charge), and (iii) any non-operating item. The cash flow is adjusted for outflows on account of (i) capital expenditure, (ii) incremental working capital requirements and (iii) tax.
- 6.5.4. WACC is considered as the most appropriate discount rate in the DCF Method, since it reflects both the business and the financial risk of the company. In other words, WACC is the weighted average of the company's cost of equity and debt.
- 6.5.5. To the value so arrived, appropriate adjustments have been made for contingent liabilities, loan funds, value of investments, cash and cash equivalents and cash inflow on account of exercise of employee stock options (ESOPs) post December 31, 2020, after considering the tax impact wherever applicable to arrive at the equity value.
- 6.5.6. The value as arrived above is divided by the diluted number of equity shares to arrive at the value per equity share of APL Apollo and ATTL.

### 7. RECOMMENDATION OF FAIR SHARE EXCHANGE RATIO

7.1. The fair basis of amalgamation of APL Apollo and ATTL would have to be determined after taking into consideration all the factors and methodologies mentioned hereinabove. Though different values have been arrived at under different methods, for the purposes of recommending a ratio of exchange it is necessary to arrive at a single value for the shares of APL Apollo and ATTL. It is however important to note that in doing so, we are not attempting to arrive at the absolute values of the shares of each company. Our exercise is to work out relative value of shares of APL Apollo and ATTL to facilitate the determination of a ratio of exchange.For this purpose, it is necessary to give appropriate weightage to the values arrived at under each approach.



As mentioned above, we have considered MP method under 'Market' approach and DCF method under 'Income' approach for arriving at the value per share of APL Apollo

	APL APOLLO		ATTL	
Valuation Approach	Value per Share (INR)	Weights	Value per Share (INR)	Weights
Asset Approach *	NA	NA	NA	NA
Income Approach	994.59	50%	1,014.62	50%
Market Approach - MP Method	878.53	50%	855.81	50%
Fair Value per Equity Share	936.56	100%	935.22	100%
Equity share exchange ratio (Rounded off)	1:1			

and ATTL. The values under each of the approaches is given in the table below:

NA = Not Applied / Not Applicable

\* Since, the business of APL Apollo and ATTL are both intended to be continued on a 'going concern basis' and there is no intention to dispose-off the assets, therefore the Asset Approach is not adopted for the present valuation exercise.

- 7.3. The fair equity share exchange ratio has been arrived on the basis of a relative valuation of shares of APL Apollo and ATTL based on the approaches explained herein earlier and various qualitative factors relevant to the APL Apollo and ATTL and the business dynamics and growth potential of the businesses, having regard to information base, management representation and perceptions, key underlying assumptions and limitations.
- 7.4. In the ultimate analysis, valuation will have to involve the exercise of judicious discretion and judgement taking into account all the relevant factors. There will always be several factors, e.g. present and prospective competition, yield on comparable securities and market sentiments, etc. which are not evident from the face of the balance sheets but which will strongly influence the worth of a share. This concept is also recognized in judicial decisions. For example, Viscount Simon Bd in Gold Coast Selection Trust Ltd. vs. Humphrey reported in 30 TC 209 (House of Lords) and quoted with approval by the Supreme Court of India in the case reported in 176 ITR 417 as under:

'If the asset takes the form of fully paid shares, the valuation will take into account not only the terms of the agreement but a number of other factors, such as prospective yield, marketability, the general outlook for the type of business of the company which has allotted the shares, the result of a contemporary prospectus offering similar shares for subscription, the capital position of the company, so forth. There may also be an element of value in the fact that the holding of the shares gives control of the company. If the asset is difficult to value, but is nonetheless of a money value, the best valuation



possible must be made. Valuation is an art, not an exact science. Mathematical certainty is not demanded, nor indeed is it possible.'

7.5. In light of the above and on consideration of all the relevant factors and circumstances as discussed and outlined hereinabove earlier in this report, in our opinion, the fair equity share exchange ratio for the Proposed Amalgamation of ATTL with APL Apollo is as under:

1 (One) equity share of APL Apollo of INR 2 each fully paid up for every 1 (One) equity share of ATTL of INR 2 each fully paid up.

Thanking you, Yours faithfully,

For SSPA & CO. Chartered Accountants ICAI Firm registration number: 128851W IBBI Registered Valuer No.: IBBI/RV-E/06/2020/126

Vikram Jain, Partner ICAI Membership No. 114613 UDIN: 21114613AAAAAI5783 Place: Mumbai



### STRICTLY PRIVATE & CONFIDENTIAL

February 27, 2021

To,

**The Board of Directors APL Apollo Tubes Limited** 37 Hargovind Enclave, Vikas Marg, Delhi - 110 092

**The Board of Directors Apollo Tricoat Tubes Limited** 37 Hargovind Enclave, Vikas Marg, Delhi - 110 092

**The Board of Directors Shri Laxmi Metal Udyog Limited** 37 Hargovind Enclave, Vikas Marg, Delhi - 110 092

Sub: Fairness Opinion on share exchange ratio in connection with the proposed amalgamation of Apollo Tricoat Tubes Limited and Shri Laxmi Metal Udyog Limited. with APL Apollo Tubes Limited under a Scheme of Amalgamation.

Dear Sir(s),

We refer to our engagement letter dated February 22, 2021 and discussion wherein the management of APL Apollo Tubes Limited (hereinafter referred to as "APL Apollo" or "Company"), Apollo Tricoat Tubes Limited (hereinafter referred to as "ATTL") and Shri Laxmi Metal Udyog Limited (hereinafter referred to as "SLMUL") (hereinafter collectively referred to as the 'Management') has requested Fortress Capital Management Services Private Limited (hereinafter referred to as "Fortress"), a SEBI Registered Category I Merchant Banker to give a fairness opinion on the Share Exchane Ratio recommended by SSPA & Co., Chartered Accounttants (hereinafter referred to as "Valuer") in connection with the amalgamation of ATTL and SLMUL with APL Apollo under a Scheme of Amalgamation. ATTL, SLMUL and APL are hereinafter collectively referred to as the "Companies".



### Page 1 of 7

### 1. BACKGROUND, SCOPE AND PURPOSE OF THIS REPORT

- 1.1 We have been informed by the Management that they are considering the proposal of amalgamation of ATTL and SLMUL with APL Apollo (hereinafter referred to as the "Amalgamation" or "Proposed Transaction") pursuant to the scheme of amalgamation (hereinafter referred to as "Scheme") between the Companies in accordance with the provisions of sections 230 to 232 and other applicable provisions of the Companies Act, 2013 and rules and regulations made thereunder. Subject to necessary approvals, ATTL and SLMUL would amalgamate with APL Apollo, with effect from appointed date of April 1, 2021 (hereinafter referred to as the "Appointed Date"). As a consideration for the Proposed Transaction, shareholders of ATTL would be issued equity shares of APL Apollo.
- 1.2 Pursuant to the Scheme of Amalgamation, since SLMUL is a wholly owned subsidiary of APL Apollo, no shares of APL Apollo are proposed to be allotted to shareholders of SLMUL on amalgamation of SLMUL into APL Apollo.

## 1.3 APL Apollo Tubes Limited

APL Apollo is a public limited Company incorporated in India on February 24, 1986 with its registered office in Delhi, India. The company is the largest producer of Electric Resistance Welded (ERW) Steel Pipes and Sections in India, with a capacity to produce 2.5 Million Tonnes per annum. The company caters extensively to the region and exports to over 20 countries globally. The company's vast distribution network is spread across India, with warehouses and branch offices in 29 cities. The company has four manufacturing units, one at Sikanderabad, Uttar Pradesh, one at Hosur, Tamilnadu, one at Raipur, Chhattisgarh and one at Murbad, Maharashtra.

The equity shares of the company are listed on The BSE Limited (BSE) and the The National Stock Exchange of India Limited (NSE).

APL Apollo holds 100% equity stake in SLMUL and in turn SLMUL holds ~55.82% in ATTL.



Page 2 of 7

The issued, subscribed and fully paid up equity share capital of the APL Apollo as on March 31, 2020 is INR 24.87 crores comprising of 2,48,69,015 equity shares of INR 10 each fully paid up.

# 1.4 Apollo Tricoat Tubes Limited

ATTL (formerly known as Best Steel Logistics Limited) incorporated on January 12, 1983 is engaged in the business of production of ERW steel tubes and GP Coils. The company has two manufacturing unit one at Malur Bangalore, and second at Ghaziabad Uttar Pradesh. The registered office of the Company is in New Delhi. The shares of the company are listed on the BSE. ATTL was acquired by APL Apollo through its subsidiary in FY 2018-19.

The issued, subscribed and fully paid up equity share capital of the ATTL as on March 31, 2020 is INR 6.08 crores comprising of 3,04,00,000 equity shares of INR 2 each fully paid up.

# 1.5 Shri Laxmi Metal Udyog Limited

SLMUL is an unlisted public company incorporated on April 25, 1994 under the provisions of the Companies Act, 1956 as a private limited company with the name and style of Estima Investment & Financial Services Private Limited. Then, on January 13, 1995, the constitution of company changed from private limited company to public limited company and the name changed to 'Estima Investment & Financial Services Limited' and subsequently on September 16, 2003 the name changed to Shri Lakshmi Metal Udyog Limited. SLMUL is engaged in the business of manufacturing of steel tubes and pipes.

SLMUL is a wholely owned Subsidiary ('WoS') of APL Apollo.

The issued, subscribed and fully paid up equity share capital of the SLMUL as on March 31, 2020 is INR 5.90 crores comprising of 58,95,000 equity shares of INR 10 each fully paid up.

Since, SLMUL is a WoS of APL Apollo, on amalgamation all equity shares held by APL Apollo in SLMUL shall stand cancelled and no shares shall be issued to the shareholders of SLMUL upon its amalgamation with APL Apollo.



### Page 3 of 7

- 1.6 In this regard Valuer was appointed to recommend the share exchange ratio in connection with the proposed amalgamation of ATTL and SLMUL with APL Apollo under a Scheme of Amalgamation.
- 1.7 Accordingly, we have been appointed in the capacity of SEBI Registered Category I Merchant Banker to give a fairness opinion on the share exchange ratio recommended by Valuer in connection with the proposed amalgamation of ATTL and SLMUL with APL Apollo under the Scheme of Amalgamation to comply with SEBI Guidlines.
- 1.8 The information contained in our report herein is confidential. It is intended only for the sole use of captioned purpose including for obtaining the requisite statutory approvals.

### 2. SOURCES OF INFORMATION

For the purposes of this exercise, we have relied upon the following sources of information:

- (a) Draft Scheme of Amalgamation between ATTL, SLMUL and APL Apollo under section 230 to 232 of the Companies Act, 2013.
- (b) Annual Reports of ATTL and APL Apollo for Financial year 2019 20
- (c) Management Certified Financial Statements of ATTL for 9 months period ended December 31, 2020
- (d) Management certified consolidated balance sheet and profit and loss account of APL Apollo (excluding ATTL) for 9 months period ended December 31, 2020
- (e) Financial projections of ATTL from FY 2020-21 to FY 2024-25.
- (f) Consolidated financial projections of APL Apollo (excluding ATTL) from FY 2020-21 to FY 2024-25.
- (g) Report dated February 27, 2021 issued by Valuer.



### Page 4 of 7

(h) Such other information and explanations as we required and which have been provided by the management including Management Representations of APL Apollo, ATTL, SLMUL and Valuer.

### 3. EXCLUSIONS AND LIMITATIONS

- 3.1 Our conclusion is based on the information furnished to us being complete and accurate in all material respects.
- 3.2 We have been represented by the Management of the Companies that the Companies have clear and valid title of assets. No investigation on Companies claim to title of thier assets has been made and their claim to such rights has been assumed to be valid.
- 3.3 Our work does not constitute verification of historical financials or including the working results of the Companies referred to in this report. Accordingly, we are unable to and do not express an opinion on the fairness or accuracy of any financial information referred to in this report.
- 3.4 Our opinion is not intended to and does not constitute a recommendation to any shareholders as to how such shareholder should vote or act in connection with the Scheme or any matter related therein.
- 3.5 The fee for the engagement and this report is not contingent upon the results reported.
- 3.6 Our liability (statutory or otherwise) for any economic loss or damage arising out of the rendering this Opinion shall be limited to amount of fees received for rendering this Opinion as per our engagement.
- 3.7 Our opinion is not, nor should it be construed as our opining or certifying the compliance of the proposed amalgamation with the provisions of any law including companies, taxation and capital market related laws or as regards any legal implications or issues arising thereon.
- 3.8 Any person / party intending to provide finance / divest / invest in the shares / convertible instruments / business of the Companies shall do so after seeking their own professional advice and after carrying out their own due diligence procedures to ensure that they are making an informed decision.



# Page 5 of 7

Fortress Capital Management Services Pvt. Ltd. CIN : U67120MH2004PTC145815 Corporate office : 204, Lotus Park, 2nd Floor, Road No 16, Wagle Estate, Thane (W) 400 604, India. Tel : +91 (22) 6288 7900 Registered office : Daryanagar House, 2nd Floor, 69 Maharshi Karve Road, Marine Lines, Mumbai 400 002, India. Tel : +91 (22) 2200 7973

# 106

- 3.9 This Fairness Opinion ("Opinion") is issued on the understanding that the Management has drawn our attention to all the matters, which they are aware of concerning the financial position of the Companies and any other matter, which may have an impact on the Opinion including any significant changes that have taken place or are likely to take place in the financial position of the Companies. Events and transactions occurring after the date of this Opinion may affect the opinion and assumptions used in preparing it and we do not assume any obligation to update, revise or reaffirm this Fairness Opinion.
- 3.10 We do not express any opinion as to the price at which shares of the Company may trade at any time, including subsequent to the date of this opinion.
- 3.11 This Fairness Opinion has been issued for the sole purpose to facilitate the Companies to comply with SEBI (Listing Obligations and Discloeure Requirements) Regulations, 2015 and SEBI Circular No. CFD/DIL3/CIR/2017/21 dated March 10, 2017 it shall not be valid for any other purpose and should not be copied or reproduced without obtaining our prior written approval for any purpose other than the purpose for which it is prepared. In no event, regardless of whether consent has been provided, shall we assume any responsibility to any third party to whom the report is disclosed or otherwise made available..
- 3.12 Fortress nor its directors, managers, employees make any representation or warranty, express or implied, as to the accuracy, reasonableness or completeness of the information, based on which the fairness opinion is provided. All such parties expressly disclaim any and all liability for/or based on or relating to any such information contained in the fairness opinion.

### 4. VALUATION METHODOLOGY ADOPTED BY VALUER

For the purposes Valuation and recommending the share exchange ratio, the Valuer has adopted "Discounted Cashflow Method" under Income Approach and "Market Price Method" under Market Approach for ATTL and APL Apollo.



Page 6 of 7

### 5. CONCLUSION

- 5.1 We have reviewed methodology as mentioned above used by the Valuer for arriving at the valuation of the equity shares of the Companies and also reviewed the working and underlying assumptions adopted to arrive at the values under each of the above approaches, for the purposes of recommending share
- 5.2 On the basis of the foregoing and based on the information and explanation provided to us, in our opinion, the share exchange ratio for the proposed amalgamation of ATTL with APL Apollo of 1 (One) Equity Share of APL Apollo of INR 2 each fully paid up for every 1 (One) Equity share of ATTL of INR 2 each fully paid up recommended by Valuer is fair and reasonable

Thanking you,

Yours faithfully,

For Fortress Capital Management Services Pvt. Ltd.

Hilton. m. Joshi

**Authorized Signatory** 

Place: Mumbai

SEBI Registration No.: INM000011146



### Page 7 of 7

Fortress Capital Management Services Pvt. Ltd. CIN : U67120MH2004PTC145815

Corporate office : 204, Lotus Park, 2nd Floor, Road No 16, Wagle Estate, Thane (W) 400 604, India. Tel : +91 (22) 6288 7900 Registered office : Daryanagar House, 2nd Floor, 69 Maharshi Karve Road, Marine Lines, Mumbai 400 002, India. Tel : +91 (22) 2200 7973



REF: 128798

The General Manager, Depart of Corporate Services, BSE Limited P.J. Towers, Dalal Street, Mumbai – 400 001

BSE Scrip Code: 538566

Dear Sir/Madam,

SUB: SUBMISSION OF REPORT OF COMPLAINTS WITH RESPECT TO APPLICATION UNDER REGULATION 37 OF SEBI (LISTING OBLIGATIONS AND DISCLOSURE REQUIREMENTS) REGULATIONS, 2015 FOR SCHEME OF AMALGAMATION AND ARRANGEMENT BETWEEN APL APOLLO TUBES LIMITED AND SHRI LAKSHMI METAL UDYOG LIMITED AND APOLLO TRICOAT TUBES LIMITED AND THEIR RESPECTIVE SHAREHOLDERS AND CREDITORS

This is with reference to the Application No. 128798 ("Application") placed on the website of the BSE Limited on 15 June 2021 with respect to the Scheme of amalgamation and arrangement between APL Apollo Tubes Limited and Shri Lakshmi Metal Udyog Limited and Apollo Tricoat Tubes Limited and their respective shareholders and creditors ("Scheme").

In this regard, we are enclosing 'Report of Complaints' in the prescribed format indicating 'Nil' complaints pursuant to SEBI Master Circular No. SEBI/HO/CFD/DIL1/CIR/P/2020/249 dated December 22, 2020 for period commencing from 16.06.2021 to 07.07.2021.

We request you to take the same on record and provide us the in-principle approval/ No Objection Letter for the abovementioned Scheme.

Thanking You,

Yours Truly,

For Apollo Tricoat Tubes Sind Surbhi Arora

(Company Secretary & Compliance Officer)

Apollo TriCoat Tubes Limited CIN: L74900DL1983PLC014972

Corp. Office: 36, Kaushambi, Near Anand Vihar Terminal, Delhi NCR 201010, India Tel: +91-120-4041400 Fax: +91-120-4041440 Regd. Office: 37, Hargobind Enclave, Vikas Marg, Delhi - 110092, India Tel: +91-11-22373437 Fax: +91-11-22373537 Unlt-I: Plot No. 53, Part-I, 4th Phase, Industrial Area, Sy, No. 28-33, Kurandahalli Village, Kasaba Hobli, Malur, Taluk, Distt. Kolar - 563101 Karnataka, India Unit-II: Village Bisnoli, Khasra No. 527 To 530 & 569, Dujana Road, Tehsil Dadri, Gautam Budh Nagar, Uttar Pradesh - 203207, India E-mail: info@apollotricoat.com I Website: www.apollotricoat.com

07.07.2021



## **Complaints Report:**

## Part A

Particular	Number
S	
Number of complaints received directly	NIL
Number of complaints forwarded by Stock Exchange / SEBI	NIL
Total Number of complaints/comments received (1+2)	NIL
Number of complaints resolved	NA
Number of complaints pending	NIL
	s         Number of complaints received directly         Number of complaints forwarded by Stock Exchange / SEBI         Total Number of complaints/comments received (1+2)         Number of complaints resolved

## Part B

Sr. No.	Name of complainant	Date of complaint	Status (Resolved/Pending)
1.		NA	

ICOA OL Surbhi Arora (Company Secretary & Compliance Officer

Date: 07.07.2021

Apollo TriCoat Tubes Limited CIN: L74900DL1983PLC014972

Corp. Office: 36, Kaushambi, Near Anand Vihar Terminal, Delhi - NCR 201010, India Tel: +91-120-4041400 Fax: +91-120-4041444 Regd. Office: 37, Hargobind Enclave, Vikas Marg, Delhi - 110092, India Tel: +91-11-22373437 Fax: +91-11-22373537 Unit-I: Plot No. 53, Part-I, 4th Phase, Industrial Area, Sy, No. 28-33, Kurandahalli Village, Kasaba Hobli, Malur, Taluk, Distt. Kolar - 563101 Karnataka, India Unit-II: Village Bisnoli, Khasra No. 527 To 530 & 569, Dujana Road, Tehsil Dadri, Gautam Budh Nagar, Uttar Pradesh - 203207, India E-mail: info@apollotricoat.com | Website: www.apollotricoat.com

110



REF: 128426



07.07.2021

The General Manager, Depart of Corporate Services, BSE Limited P.J. Towers, Dalal Street, Mumbai – 400 001

BSE Scrip Code: 533758

Dear Sir/Madam,

# SUB: SUBMISSION OF REPORT OF COMPLAINTS WITH RESPECT TO APPLICATION UNDER REGULATION 37 OF SEBI (LISTING OBLIGATIONS AND DISCLOSURE REQUIREMENTS) REGULATIONS, 2015 FOR SCHEME OF AMALGAMATION AND ARRANGEMENT BETWEEN APL APOLLO TUBES LIMITED AND SHRI LAKSHMI METAL UDYOG LIMITED AND APOLLO TRICOAT TUBES LIMITED AND THEIR RESPECTIVE SHAREHOLDERS AND CREDITORS

This is with reference to the Application No. 128426 ("Application") placed on the website of the BSE Limited on 15 June 2021 with respect to the Scheme of amalgamation and arrangement between APL Apollo Tubes Limited And Shri Lakshmi Metal Udyog Limited And Apollo Tricoat Tubes Limited and their respective shareholders and creditors ("Scheme").

In this regard, we are enclosing 'Report of Complaints' in the prescribed format indicating 'Nil' complaints pursuant to SEBI Master Circular No. SEBI/HO/CFD/DIL1/CIR/P/2020/249 dated December 22, 2020 for period commencing from 16.06.2021 to 07.07.2021.

We request you to take the same on record and provide us the in-principle approval/ No Objection Letter for the abovementioned Scheme.

Thanking You,

Yours Truly,

For APL Apollo Tubes Limited

Deepak C S

(Company Secretary & Compliance Officer)

## APL Apollo Tubes Limited (CIN-L74899 DL 1986PLC023443)

Regd. Office : 37, Hargovind Enclave, Vikas Marg, Delhi - 110092, India Tel: +91-11-2237 3437 | Fax : +91-11-2237 3537 Corp. Office : 36, Kaushambi, Near Anand Vihar Terminal, Delhi (NCR) -201010, India Tel: +91-120-4041 400/401/402 | Fax : +91-120-4041 444 Corp. Office : Tapasya Corp. Heights, 4th Floor, Tower-A, Sector-126, Noida, Uttar Pradesh - 201303, India Tel: +91-120 4742 700/701 Unit - 1: A-19, Industrial Area, Sikandrabad, Distt. Bulandshahar, U.P.203205, India, Unit-2 : 332-338, Alur Village, Perandapolli, Hosur, Tamilnadu-635109, India Unit - 3 : Plot No. M-1, Additional M.I.D.C. Area, Kudavali, Murbad, Maharashtra, Thane-421401, India, Unit-4 : Village Bendri Near Urla Indl. Area Raipur, Chhattisgarh-493661, India E-mail : info@aplapollo.com Web : www.aplapollo.com 111





## **Complaints Report:**

#### Part A

Sr. No.	Particulars	Number
1	Number of complaints received directly	NIL
2.	Number of complaints forwarded by Stock Exchange / SEBI	NIL
3.	Total Number of complaints/comments received (1+2)	NIL
4.	Number of complaints resolved	NA
5.	Number of complaints pending	NIL

## Part B

Sr. No.	Name of complainant	Date of complaint	Status (Resolved/Pending)
1.		NA	

Deepak C S (Company Secretary & Compliance Officer

Date: 07.07.2021

## APL Apollo Tubes Limited (CIN-L74899 DL 1986PLC023443)

Regd. Office : 37, Hargovind Enclave, Vikas Marg, Delhi - 110092, India Tel: +91-11-2237 3437 | Fax : +91-11-2237 3537 Corp. Office : 36, Kaushambi, Near Anand Vihar Terminal, Delhi (NCR) -201010, India Tel: +91-120-4041 400/401/402 | Fax : +91-120-4041 444 Corp. Office : Tapasya Corp. Heights, 4th Floor, Tower-A, Sector-126, Noida, Uttar Pradesh - 201303, India Tel: +91-120 4742 700/701 Unit - 1: A-19, Industrial Area, Sikandrabad, Distt. Bulandshahar, U.R-203205, India, Unit-2 : 332-338, Alur Village, Perandapolli, Hosur, Tamilnadu-635109, India Unit - 3 : Plot No. M-1, Additional M.I.D.C. Area, Kudavali, Murbad, Maharashtra, Thane-421401, India, Unit-4 : Village Bendri Near Urla Indl. Area Raipur, Chhattisgarh-493661, India E-mail : info@aplapollo.com Web : www.aplapollo.com **112** 



REF: NSE/LIST/26639



22.07.2021

The Manager, National Stock Exchange of India Limited Listing Department Exchange Plaza 5<sup>th</sup> Floor, Plot No. C/1, G Block, Bandra Kurla Complex Bandra (E), Mumbai – 400 051

## NSE Scrip Code: APLAPOLLO

Dear Sir,

# SUB: SUBMISSION OF REPORT OF COMPLAINTS WITH RESPECT TO APPLICATION UNDER REGULATION 37 OF SEBI (LISTING OBLIGATIONS AND DISCLOSURE REQUIREMENTS) REGULATIONS, 2015 FOR SCHEME OF AMALGAMATION AND ARRANGEMENT BETWEEN APL APOLLO TUBES LIMITED AND SHRI LAKSHMI METAL UDYOG LIMITED AND APOLLO TRICOAT TUBES LIMITED AND THEIR RESPECTIVE SHAREHOLDERS AND CREDITORS

This is with reference to the Application No. NSE/LIST/26639 ("Application") placed on the website of the National Stock Exchange of India Limited on 24 June 2021 with respect to Scheme of amalgamation and arrangement between APL Apollo Tubes Limited And Shri Lakshmi Metal Udyog Limited And Apollo Tricoat Tubes Limited and their respective shareholders and creditors ("Scheme").

In this regard, we are enclosing Report of Complaints in the prescribed format indicating Nil complaints pursuant to SEBI Master Circular No. SEBI/HO/CFD/DIL1/CIR/P/2020/249 dated December 22, 2020 for period commencing from 25.06.2021 to 15.07.2021.

We request you to take the same on record and provide us the in-principle approval/ No Objection Letter for the abovementioned Scheme.

Thanking You,

Yours Truly,

For APL Apollo Tubes Limited

Deepak C S

## (Company Secretary & Compliance Officer)

## APL Apollo Tubes Limited (CIN-L74899 DL 1986PLC023443)

Regd. Office : 37, Hargovind Enclave, Vikas Marg, Delhi - 110092, India Tel: +91-11-2237 3437 | Fax : +91-11-2237 3537 Corp. Office : 36, Kaushambi, Near Anand Vihar Terminal, Delhi (NCR) -201010, India Tel: +91=120=4041 400/401/402 | Fax : +91-120=4041 444 Corp. Office : Tapasya Corp. Heights, 4th Floor, Tower-A, Sector-126, Noida, Uttar Pradesh - 201303, India Tel: +91-120 4742 700/701 Unit - 1 : A-19, Industrial Area, Sikandrabad, Distt. Bulandshahar, U.P.203205, India, Unit-2 : 332-338, Alur Village, Perandapolli, Hosur, Tamilnadu-635109, India Unit - 3 : Plot No. M-1, Additional M.I.D.C. Area, Kudavali, Murbad, Maharashtra, Thane-421401, India, Unit-4 : Village Bendri Near Urla Indl. Area Raipur, Chhattisgarh-493661, India E-mail : info@aplapollo.com Web : www.aplapollo.com





## **Complaints Report:**

## Part A

Sr. No.	Particulars	Number
1.	Number of complaints received directly	NIL
2.	Number of complaints forwarded by Stock Exchange / SEBI	NIL
3.	Total Number of complaints/comments received (1+2)	NIL
4.	Number of complaints resolved	NIL
5.	Number of complaints pending	NIL

## Part B

Sr. No.	Name of complainant	Date of complaint	Status (Resolved/Pending)
1.		NIL	
2.		NIL	
3.		NIL	

(Company Secretary & Compliance Officer)

Date: 22.07.2021

## APL Apollo Tubes Limited (CIN-L74899 DL 1986PLC023443)

Regd. Office : 37, Hargovind Enclave, Vikas Marg, Delhi - 110092, India Tel: +91-11-2237 3437 | Fax : +91-11-2237 3537 Corp. Office : 36, Kaushambi, Near Anand Vihar Terminal, Delhi (NCR) -201010, India Tel: +91-120-4041 400/401/402 | Fax : +91-120-4041 444 Corp. Office : Tapasya Corp. Heights, 4th Floor, Tower-A, Sector-126, Noida, Uttar Pradesh - 201303, India Tel: +91-120 4742 700/701 Unit - 1 : A-19, Industrial Area, Sikandrabad, Distt. Bulandshahar, U.P.203205, India, Unit-2 : 332-338, Alur Village, Perandapolli, Hosur, Tamilnadu-635109, India Unit - 3 : Plot No. M-1, Additional M.I.D.C. Area, Kudavali, Murbad, Maharashtra, Thane-421401, India, Unit-4 : Village Bendri Near Urla Indl. Area Raipur, Chhattisgarh-493661, India E-mail : info@aplapollo.com Web : www.aplapollo.com



August 02, 2021

DCS/AMAL/PB/R37/2020/2021-22

The Company Secretary, **Apollo Tricoat Tubes Ltd.** 37, Hargobind Enclave, Vikas Marg, New Delhi, Delhi - 110092 Sir.

Sub: Observation letter regarding Draft Scheme of Amalgamation and Arrangement of Shri Lakshmi Metal Udyog Limited and Apollo Tricoat Tubes Limited with APL Apollo Tubes Limited and their respective Shareholders and Creditors.

"E-Letter"

We are in receipt of the Draft Scheme of Amalgamation and Arrangement of Apollo Tricoat Tubes Limited as required under SEBI Circular No. CFD/DIL3/CIR/2017/21 dated March 10, 2017; SEBI vide its letter dated July 09, 2021 has inter alia given the following comment(s) on the draft scheme of Arrangement:

- Company shall ensure that SEBI had vide orders dated June 23, 2020 restrained APL Infrastructure Private Limited, Promoter of APL Apollo Tubes Limited, and Sanjay Gupta, Director and Promoter of APL Apollo Tubes Limited, from accessing the securities market for a period of 2 years from the date of order for alleged contravention of provisions relating to SEBI (Prohibition of fraudulent and unfair Trade Practices relating to Securities Market) Regulations, 2003."
- "Company shall ensure that additional information, if any, submitted by the Company, after filing the Scheme with the Stock Exchanges, and from the date of receipt of this letter is displayed on the websites of the listed company and the stock exchanges."
- "Company shall duly comply with various provisions of the Circular."
- "Company shall ensure that the financials of the Companies involved in the Scheme are not more than 6 months old, before filing the same with the Hon'ble NCLT."
- "Company is advised that the observations of SEBI/Stock Exchanges shall be incorporated in the petition to be filed before National Company Law Tribunal (NCLT) and the company is obliged to bring the observations to the notice of NCLT."
- "It is to be noted that the petitions are filed by the company before NCLT after processing and communication of comments/observations on draft scheme by SEBI/stock exchange. Hence, the company is not required to send notice for representation as mandated under section 230(5) of Companies Act, 2013 to SEBI again for its comments / observations / representations."

Accordingly, based on aforesaid comment offered by SEBI, the company is hereby advised:

- To provide additional information, if any, (as stated above) along with various documents to the Exchange for further dissemination on Exchange website.
- To ensure that additional information, if any, (as stated aforesaid) along with various documents are disseminated on their (company) website.
- To duly comply with various provisions of the circulars.

In light of the above, we hereby advise that we have no adverse observations with limited reference to those matters having a bearing on listing/de-listing/continuous listing requirements within the provisions of Listing Agreement, so as to enable the company to file the scheme with Hon'ble NCLT.



Further, where applicable in the explanatory statement of the notice to be sent by the company to the shareholders, while seeking approval of the scheme, it shall disclose information about unlisted company involved in the format prescribed for abridged prospectus as specified in the circular dated March 10, 2017.

Kindly note that as required under Regulation 37(3) of SEBI (Listing Obligations and Disclosure Requirements) Regulations, 2015, the validity of this Observation Letter shall be six months from the date of this Letter, within which the scheme shall be submitted to the NCLT.

The Exchange reserves its right to withdraw its 'No adverse observation' at any stage if the information submitted to the Exchange is found to be incomplete / incorrect / misleading / false or for any contravention of Rules, Bye-laws and Regulations of the Exchange, Listing Agreement, Guidelines/Regulations issued by statutory authorities.

Please note that the aforesaid observations does not preclude the Company from complying with any other requirements.

Further, it may be noted that with reference to Section 230 (5) of the Companies Act, 2013 (Act), read with Rule 8 of Companies (Compromises, Arrangements and Amalgamations) Rules 2016 (Company Rules) and Section 66 of the Act read with Rule 3 of the Company Rules wherein pursuant to an Order passed by the Hon'ble National Company Law Tribunal, a Notice of the proposed scheme of compromise or arrangement filed under sections 230-232 or Section 66 of the Companies Act 2013 as the case may be **is required to be served upon the Exchange seeking representations or objections if any.** 

In this regard, with a view to have a better transparency in processing the aforesaid notices served upon the Exchange, the Exchange has <u>already introduced an online system of serving such Notice</u> <u>along with the relevant documents of the proposed schemes through the BSE Listing Centre.</u>

Any service of notice under Section 230 (5) or Section 66 of the Companies Act 2013 seeking Exchange's representations or objections if any, <u>would be accepted and processed through the</u> <u>Listing Centre only and no physical filings would be accepted.</u> You may please refer to circular dated February 26, 2019 issued to the company.

Yours faithfully,

Sd/-

Sabah Vaze Manager



August 02, 2021

## DCS/AMAL/PB/R37/2019/2021-22

The Company Secretary, **APL APOLLO TUBES LTD.** 37, Hargobind Enclave, Vikas Marg, New Delhi, Delhi – 110092

Sir,

## Sub: Observation letter regarding Draft Scheme of Amalgamation and Arrangement of Shri Lakshmi Metal Udyog Limited and Apollo Tricoat Tubes Limited with APL Apollo Tubes Limited and their respective Shareholders and Creditors.

"E-Letter"

We are in receipt of the Draft Scheme of Amalgamation and Arrangement of APL Apollo Tubes Limited as required under SEBI Circular No. CFD/DIL3/CIR/2017/21 dated March 10, 2017; SEBI vide its letter dated July 09, 2021 has inter alia given the following comment(s) on the draft scheme of Arrangement:

- Company shall ensure that SEBI had vide orders dated June 23, 2020 restrained APL Infrastructure Private Limited, Promoter of APL Apollo Tubes Limited, and Sanjay Gupta, Director and Promoter of APL Apollo Tubes Limited, from accessing the securities market for a period of 2 years from the date of order for alleged contravention of provisions relating to SEBI (Prohibition of fraudulent and unfair Trade Practices relating to Securities Market) Regulations, 2003."
- "Company shall ensure that additional information, if any, submitted by the Company, after filing the Scheme with the Stock Exchanges, and from the date of receipt of this letter is displayed on the websites of the listed company and the stock exchanges."
- "Company shall duly comply with various provisions of the Circular."
- "Company shall ensure that the financials of the Companies involved in the Scheme are not more than 6 months old, before filing the same with the Hon'ble NCLT."
- "Company is advised that the observations of SEBI/Stock Exchanges shall be incorporated in the petition to be filed before National Company Law Tribunal (NCLT) and the company is obliged to bring the observations to the notice of NCLT."
- "It is to be noted that the petitions are filed by the company before NCLT after processing and communication of comments/observations on draft scheme by SEBI/stock exchange. Hence, the company is not required to send notice for representation as mandated under section 230(5) of Companies Act, 2013 to SEBI again for its comments / observations / representations."

Accordingly, based on aforesaid comment offered by SEBI, the company is hereby advised:

- To provide additional information, if any, (as stated above) along with various documents to the Exchange for further dissemination on Exchange website.
- To ensure that additional information, if any, (as stated aforesaid) along with various documents are disseminated on their (company) website.
- To duly comply with various provisions of the circulars.

In light of the above, we hereby advise that we have no adverse observations with limited reference to those matters having a bearing on listing/de-listing/continuous listing requirements within the provisions of Listing Agreement, so as to enable the company to file the scheme with Hon'ble NCLT.



Further, where applicable in the explanatory statement of the notice to be sent by the company to the shareholders, while seeking approval of the scheme, it shall disclose information about unlisted company involved in the format prescribed for abridged prospectus as specified in the circular dated March 10, 2017.

Kindly note that as required under Regulation 37(3) of SEBI (Listing Obligations and Disclosure Requirements) Regulations, 2015, the validity of this Observation Letter shall be six months from the date of this Letter, within which the scheme shall be submitted to the NCLT.

The Exchange reserves its right to withdraw its 'No adverse observation' at any stage if the information submitted to the Exchange is found to be incomplete / incorrect / misleading / false or for any contravention of Rules, Bye-laws and Regulations of the Exchange, Listing Agreement, Guidelines/Regulations issued by statutory authorities.

Please note that the aforesaid observations does not preclude the Company from complying with any other requirements.

Further, it may be noted that with reference to Section 230 (5) of the Companies Act, 2013 (Act), read with Rule 8 of Companies (Compromises, Arrangements and Amalgamations) Rules 2016 (Company Rules) and Section 66 of the Act read with Rule 3 of the Company Rules wherein pursuant to an Order passed by the Hon'ble National Company Law Tribunal, a Notice of the proposed scheme of compromise or arrangement filed under sections 230-232 or Section 66 of the Companies Act 2013 as the case may be **is required to be served upon the Exchange seeking representations or objections if any.** 

In this regard, with a view to have a better transparency in processing the aforesaid notices served upon the Exchange, the Exchange has <u>already introduced an online system of serving such Notice</u> <u>along with the relevant documents of the proposed schemes through the BSE Listing Centre.</u>

Any service of notice under Section 230 (5) or Section 66 of the Companies Act 2013 seeking Exchange's representations or objections if any, <u>would be accepted and processed through the</u> <u>Listing Centre only and no physical filings would be accepted.</u> You may please refer to circular dated February 26, 2019 issued to the company.

Yours faithfully,

Sd/-

Sabah Vaze Manager





## National Stock Exchange Of India Limited

Ref: NSE/LIST/26639\_II

August 02, 2021

The Company Secretary APL Apollo Tubes Limited 37, Hargobind Enclave, Vikas Marg, Delhi - 110092

Kind Attn.: Mr. Deepak C S

Dear Sir,

## Sub: Observation Letter for Draft Scheme of Amalgamation and Arrangement of Shri Lakshmi Metal Udyog Limited and Apollo Tricoat Tubes Limited with APL Apollo Tubes Limited and their respective shareholders and creditors

We are in receipt of the Draft Scheme of Amalgamation and Arrangement of Shri Lakshmi Metal Udyog Limited (Amalgamating Company 1) and Apollo Tricoat Tubes Limited (Amalgamating Company 2) with APL Apollo Tubes Limited (Amalgamated Company) and their respective shareholders and creditors vide application dated April 03, 2021.

Based on our letter reference no Ref: NSE/LIST/26639 submitted to SEBI and pursuant to SEBI Circular No. CFD/DIL3/CIR/2017/21 dated March 10, 2017 ('Circular'), kindly find following comments on the draft scheme:

- a. The Company shall ensure that following information pertaining to the promoters of APL Apollo Tubes Limited is brought to the notice of shareholders and Hon'ble NCLT:
  - i. SEBI had vide orders dated June 23, 2020, restrained APL Infrastructure Private Limited, Promoter of APL Apollo Tubes Limited, and Sanjay Gupta, Director and Promoter of APL Apollo Tubes Limited, from accessing the securities market for a period of two years from the date of order for alleged contravention of provisions relating to SEBI (Prohibition of Fraudulent and Unfair Trade Practices relating to Securities Market) Regulations, 2003.
- b. The Company shall ensure that additional information, if any, submitted by the Company, after filing the scheme with the stock exchange, and from the date of receipt of this letter is displayed on the websites of the listed company.
- c. The Company shall duly comply with various provisions of the Circular.
- d. The Company shall ensure that the financials of the companies involved in the scheme are not more than 6 months old, before filing the same with the Hon'ble National Company Law Tribunal (NCLT).

**Continuation Sheet** 



- *e.* The Company is advised that the observations of SEBI/Stock Exchanges shall be incorporated in the petition to be filed before NCLT and the company is obliged to bring the observations to the notice of NCLT.
- f. It is to be noted that the petitions are being filed by the company before NCLT after processing and communication of comments/observations on draft scheme by SEBI/ stock exchange. Hence, the company is not required to send notice for representation as mandated under Section 230(5) of Companies Act, 2013 to SEBI again for its comments/observations/representations.

It is to be noted that the petitions are filed by the company before NCLT after processing and communication of comments/observations on draft scheme by SEBI/ stock exchange. Hence, the company is not required to send notice for representation as mandated under section 230(5) of Companies Act, 2013 to National Stock Exchange of India Limited again for its comments/observations/representations.

Further, where applicable in the explanatory statement of the notice to be sent by the company to the shareholders, while seeking approval of the Scheme, it shall disclose information about unlisted companies involved in the format prescribed for abridged prospectus as specified in the circular dated March 10, 2017.

Based on the draft scheme and other documents submitted by the Company, including undertaking given in terms of Regulation 11 of SEBI (LODR) Regulations, 2015, we hereby convey our "No-objection" in terms of Regulation 94 of SEBI (LODR) Regulations, 2015, so as to enable the Company to file the draft scheme with NCLT.

However, the Exchange reserves its rights to raise objections at any stage if the information submitted to the Exchange is found to be incomplete/ incorrect/ misleading/ false or for any contravention of Rules, Bye-laws and Regulations of the Exchange, Listing Regulations, Guidelines / Regulations issued by statutory authorities.

The validity of this "Observation Letter" shall be six months from August 02, 2021 within which the scheme shall be submitted to NCLT.

The Company shall ensure filing of compliance status report stating the compliance with each point of Observation Letter on draft scheme of arrangement on the following path: NEAPS > Issue > Scheme of arrangement > Reg 37(1) of SEBI LODR, 2015> Seeking Observation letter to Compliance Status.

Yours faithfully, For National Stock Exchange of India Limited

Harshad Dharod Manager

P.S. Checklist for all the Further Issues is available on website of the exchange at the following URL https://www.nseindia.com/companies-listing/raising-capital-further-issues-main-sme-checklist



REPORT ADOPTED BY BOARD OF DIRECTORS OF SHRI LAKSHMI METAL UDYOG LIMITED IN ACCORDANCE WITH SECTION 232(2)(C) OF THE COMPANIES ACT, 2013 READ WITH RULE 6(3)(VI) OF THE COMPANIES (COMPROMISES, ARRANGEMENTS AND AMALGAMATIONS) RULES, 2016 IN ITS MEETING HELD ON SATURDAY, THE 27TH DAY OF FEBRUARY, 2021 AT 36, KAUSHAMBI, NEAR ANAND VIHAR TERMINAL, GHAZIABAD DELHI–201010

## 1. Background

1.1. The proposed scheme of amalgamation ('Scheme') under the provisions of Sections 230 to 232 of the Companies Act, 2013 provides for the amalgamation of Shri Lakshmi Metal Udyog Limited ('Amalgamating Company 1') and Apollo Tricoat Tubes Limited ('Amalgamating Company 2') with APL Apollo Tubes Limited ('Amalgamated Company') on a going concern basis.

For the sake of convenience, Amalgamating Company 1 and Amalgamating Company 2 are hereinafter collectively referred to as 'Amalgamating Companies' and the Amalgamated Company and Amalgamating Companies are hereinafter referred to as 'Companies'.

- 1.2. Amalgamating Company 1 is the direct wholly owned subsidiary of Amalgamated Company and Amalgamating Company 2 is the step-down subsidiary of Amalgamated Company.
- 1.3. The provisions of Section 232(2)(c) of the Companies Act, 2013 require the Directors to adopt a report explaining the effect of the Scheme on Shareholders, Directors / Key Managerial Personnel, Promoter / Non-Promoter Shareholders, laying out in particular the share exchange ratio and specifying any special valuation difficulties. The said report is required to be circulated to the shareholders and creditors along with the notice convening the meeting of shareholders / creditors.
- 1.4. The Scheme was approved by the Board of Directors of the Company ('Board') vide resolution passed in its meeting held on February 27, 2021, and having regard to the aforesaid provision, the Board took into consideration, inter alia, the rationale of the Scheme, consideration involved, its impact on the Company's stakeholders, the financial position of the Companies and other documents placed before it.

## 2. Rationale of the Scheme

The proposed amalgamation of Amalgamating Companies with the Amalgamated Company is in the interest of shareholders and creditors on account of following reasons:

- 2.1. Combined business under 'APL Apollo' brand with wide product offerings and geographical footprint leading to a stronger market presence, to be best suitable for long term growth market;
- 2.2. Amalgamation shall result in consolidation of the respective operations served by one platform thereby leveraging the capability of the Amalgamated Company;



## Shri Lakshmi Metal Udyog Limited (CIN-U85110DL1994PLC224835)

Corp. Office : 36, Kaushambi, Near Anand Vihar Terminal, Delhi - NCR 201010, India Tel:+91-120-4041400 Fax 91-20-4041444 Regd. Office : 37, Hargovind Enclave, Vikas Marg, Delhi 110092, India Tel:+91-11-22373437 Fax:+91-11-22373537 Works : 9 to 11, KIADB Industrial Area, balagaranahalli, Anekal Taluk Attibele, Bangalore - 542 107, India Tel: +91-80-27820018/68, 27870912 Telefax : +91-80-27820058 (Off.) +91-80-41145168 E-mail : slmul@aptrp2hp.com/lakshmitubes@yahoo.com Website : www.lakshmipipes.com

- 2.3. The Amalgamating Companies operate businesses that complement each other, the combination to result in stronger consolidated revenue and profitability, with diversification in product portfolio thereby reducing business risks for mutual benefit of the shareholders of the Companies;
- 2.4. Ensuring a streamlined group structure by reducing the number of legal entities in the group structure, and thereby eliminating inter-company transactions, administrative duplications and consequently reducing the administrative costs of maintaining separate companies;
- 2.5. Pooling of assets, proprietary information, personnel, financial, managerial and technical resources of the companies, thereby contributing to the future growth of the Amalgamated Company; and
- 2.6. Overall reduction in administrative, managerial and other expenditure and achieving productivity gains and logistical advantages by pooling technologies for optimum utilization of various resources.

Further, there is no adverse effect of this Scheme on the directors, key management personnel, promoters, non-promoter shareholders, creditors and employees of the Companies and the same would be in the best interest of all stakeholders.

## 3. Consideration

Since, the Amalgamating Company 1 is the wholly owned subsidiary of Amalgamated Company, accordingly, upon the Scheme becoming effective, all the equity shares as held by the Amalgamated Company either by itself or through its subsidiaries / nominees shall stand cancelled and extinguished. Therefore, there will be no issue and allotment of shares as consideration by the Amalgamated Company to the shareholders of the Amalgamating Company 1 upon coming into effect of the Scheme. The investments in the shares of the Amalgamating Companies, appearing in the books of account of Amalgamated Company shall, without any further act or deed, stand cancelled. Consequently, no valuation report is required for Amalgamating Company 1.

#### 4. Effect of the Scheme on the stakeholders of Shri Lakshmi Metal Udyog Limited

S.No	Particulars	Effect
1.	Directors / Key Managerial Personnel	Under the Scheme, with effect from the Effective Date, the Amalgamating Company 1 would stand dissolved without winding up. In the circumstances, the key managerial personnel of the Amalgamating Company 1 will cease to be the key managerial personnel of the Amalgamating Company 1
2.	Shareholders	Not applicable.
3.	Promoter Shareholders	No effect. Amalgamating Company 1 is a wholly owned subsidiary of the Amalgamated Company. Accordingly, upon the Scheme becoming effective, the entire share capital of the Amalgamating Company 1 shall stand cancelled



S.No	Particulars	Effect
4.	Employees	No effect. The present employees shall continue to act
		as the employees of the Amalgamated Company post
		the Scheme becomes effective.
5.	Secured Creditors	No effect. As per Clause 3 of the Scheme, liability of
		secured creditors of Amalgamating Company 1 shall be
		assumed and discharged by the Amalgamated Company
		in its ordinary course of business.
6.	Unsecured Creditors	No effect. As per Clause 3 of the Scheme, liability of
		unsecured creditors of Amalgamating Company 1 shall
		be assumed and discharged by the Amalgamated
		Company in its ordinary course of business.

## 5. Adoption of the report by board of directors of Shri Lakshmi Metal Udyog Limited

The board of directors of Shri Lakshmi Metal Udyog Limited has adopted this report after noting and considering the information set forth in this report.

## By the order of the Board of Directors

For and on behalf of Shri Lakshmi Metal Udyog Limited

Sanjay Gupta DELH Director DIN: 00233188

Date: 27 February 2021



REPORT ADOPTED BY BOARD OF DIRECTORS OF APOLLO TRICOAT TUBES LIMITED IN ACCORDANCE WITH SECTION 232(2)(C) OF THE COMPANIES ACT, 2013 READ WITH RULE 6(3)(VI) OF THE COMPANIES (COMPROMISES, ARRANGEMENTS AND AMALGAMATIONS) RULES, 2016 IN ITS MEETING HELD ON SATURDAY, THE 27TH DAY OF FEBRUARY, 2021 AT 36, KAUSHAMBI, NEAR ANAND VIHAR TERMINAL, GIIAZIABAD DELHI-NCR – 201010

## 1. Background

1.1. The proposed scheme of amalgamation ('Scheme') under the provisions of Sections 230 to 232 of the Companies Act, 2013 provides for the amalgamation of Shri Lakshmi Metal Udyog Limited ('Amalgamating Company 1') and Apollo Tricoat Tubes Limited ('Amalgamating Company 2') with APL Apollo Tubes Limited ('Amalgamated Company') on a going concern basis.

For the sake of convenience, Amalgamating Company 1 and Amalgamating Company 2 are hereinafter collectively referred to as "Amalgamating Companies" and the Amalgamated Company and Amalgamating Companies are hereinafter referred to as "Companies".

- 1.2. Amalgamating Company 1 is the direct wholly owned subsidiary of Amalgamated Company and Amalgamating Company 2 is the step-down subsidiary of Amalgamated Company.
- 1.3. The provisions of Section 232(2)(c) of the Companies Act, 2013 require the Directors to adopt a report explaining the effect of the Scheme on Shareholders, Directors / Key Managerial Personnel, Promoter / Non-Promoter Shareholders, laying out in particular the share exchange ratio and specifying any special valuation difficulties. The said report is required to be circulated to the shareholders and creditors along with the notice convening the meeting of shareholders / creditors.
- 1.4. The Scheme was approved by the Board of Directors of the Company ("Board") vide resolution passed in its meeting held on February 27, 2021, and having regard to the aforesaid provision, the Board took into consideration, inter alia, the rationale of the Scheme, consideration involved, its impact on the Company's stakeholders, the financial position of the Companies and other documents placed before it.

### 2. Rationale of the Scheme

The proposed amalgamation of Amalgamating Company 1 and Amalgamating Company 2 (collectively called as "Amalgamating Companies") with the Amalgamated Company is in the interest of shareholders and creditors on account of following reasons:

- 2.1. Combined business under 'APL Apollo' brand with wide product offerings and geographical footprint leading to a stronger market presence, to be best suitable for long term growth market;
- 2.2. Amalgamation shall result in consolidation of the respective operations served by one platfor thereby leveraging the capability of the Amalgamated Company;

Apollo TriCoat Tubes Limited CIN: L74900DL1983PLC014972

Corp. Office: 36, Kaushambi, Near Anand Vihar Terminal, Delhi - NCR 201010, India Tel: +91-120-40414400 Fax: +91-120-4041444 Regd. Office: 37, Hargobind Enclave, Vikas Marg, Delhi - 110092, India Tel: +91-11-22373437 Fax: +91-11-22373537 Unit-I: Plot No. 53, Part-I, 4th Phase, Industrial Area, Sy, No. 28-33, Kurandahalli Village, Kasaba Hobli, Malur, Taluk, Distt. Kolar - 563101 Karnataka, India Unit-II: Village Bisnoli, Khasra No. 527 To 530 & 569, Dujana Road, Tehsil Dadri, Gautam Budh Nagar, Uttar Pradesh - 203207, India E-mail: info@apollotricoat.com I Website: www.apollotricoat.com

- 2.3. The Amalgamating Companies operate businesses that complement each other, the combination to result in stronger consolidated revenue and profitability, with diversification in product portfolio thereby reducing business risks for mutual benefit of the shareholders of the Companies;
- 2.4. Ensuring a streamlined group structure by reducing the number of legal entities in the group structure, and thereby eliminating inter-company transactions, administrative duplications and consequently reducing the administrative costs of maintaining separate companies;
- 2.5. Pooling of assets, proprietary information, personnel, financial, managerial and technical resources of the companies, thereby contributing to the future growth of the Amalgamated Company; and
- 2.6. Overall reduction in administrative, managerial and other expenditure and achieving productivity gains and logistical advantages by pooling technologies for optimum utilization of various resources.

Further, there is no adverse effect of this Scheme on the directors, key management personnel, promoters, non-promoter shareholders, creditors and employees of the Companies and the same would be in the best interest of all stakeholders.

#### 3. Consideration

- 3.1. Upon the Scheme being effective, and in consideration to Amalgamating Company 1, being shareholder of Amalgamating Company 2, in terms of the Scheme, 1,69,70,000 equity shares held by the Amalgamating Company 1 i.e. approximately 55.82% of the total equity shares of the Amalgamating Company 2, shall stand cancelled and extinguished and in lieu thereof, no allotment of any shares in the Amalgamated Company shall be made against those 55 .82% of the total equity shares of the Amalgamating Company 2.
- 3.2. In terms of the Scheme and based on Valuation Report issued by issued by Mr. Vikram Jain (Partner SSPA & Co, Chartered Accountants) dated 27 February 2021 Registered Valuer with Registration No. IBBI/RV-E/06/2020/126 and Fairness Opinion provided by Fortress Capital Management Services Pvt Ltd, Category-I SEBI Registered Merchant Banker (Reg No. INM000011146), following would be the share entitlement ratio for Eligible Members (as defined in the Scheme) of Amalgamating Company 2:

"1 fully paid up equity shares of face value of INR 2/- (Indian Rupees Two) of Amalgamated Company to be issued and allotted to the Eligible Members of Amalgamating Company 2 against 1 fully paid up equity share of face value of INR 2/- (Indian Rupees Two) each held in Amalgamating Company 2."

- 3.3. No special valuation difficulties were reported by the valuers.
- 3.4. In terms of the Scheme:



- i. Clause 5.3 of the Scheme defines "Amalgamating Company 2 Shares" means fully paid up equity shares of Amalgamating Company 2, each having a face value of INR 2 (Indian Rupees Two only) and one vote per equity share;
- ii. Clause 5.5 of the Scheme defines "Amalgamated Company Shares" means fully paid up equity shares of the Amalgamating Company, each having a face value of INR 2 (Indian Rupees Two only) and one vote per equity share; and
- iii. Clause 5.12 of the Scheme defines 'Eligible Member' shall mean each person (other than Shri Lakshmi Metal Udyog Limited) whose name appears in the register of members of the Amalgamating Company 2 and/or whose name appears as the beneficial owner of the Amalgamating Company 2 Shares in the record of depositories on the Record Date at the Record Time

S.No	Particulars	Effect
1.	Directors / Key Managerial Personnel	Under the Scheme, with effect from the Effective Date, the Amalgamating Company 2 would stand dissolved without winding up. In the circumstances, the key managerial personnel of the Amalgamating Company 2 will cease to be the key managerial personnel of the Amalgamating Company 2
2.	Shareholders	The stake held by Amalgamating Company 1 in Amalgamating Company 2 shall stand cancelled Upon this Scheme becoming effective Amalgamated Company shall, without any further application, act or deed, issue and allot equity shares to the Eligible Members of Amalgamating Company 2 whose names appear in the register of its members on the Record Date or to such of their respective heirs, executors, administrators or other legal representatives or other successors in title as aforesaid in the following manner (hereinafter referred as Share Exchange Ratio):- <i>"1 fully paid up equity shares of face value of INR 2/-</i> <i>(Indian Rupees Two) of Amalgamated Company to be</i> <i>issued and allotted to the Eligible Members of</i> <i>Amalgamating Company 2 against 1 fully paid up equity</i> <i>share of face value of INR 2/- (Indian Rupees Two) each</i> <i>held in Amalgamated Company 2."</i> The Amalgamated Company Shares to be issued and allotted by Amalgamated Company to Eligible Members of Amalgamating Company 2 in terms of the Scheme shall rank pari passu in all aspects and shall have the same rights attached to the then existing equity shares of the Amalgamated Company.

## 4. Effect of the Scheme on the stakeholders of Apollo Tricoat Tubes Limited



S.No	Particulars	Effect
3.	Promoters	Upon the Scheme being effective, Amalgamating
		Company 1 being the promoter of Amalgamating
		Company 2 is being amalgamated and shall stand
		dissolved without winding up. Accordingly, the
		promoter stake shall stand cancelled.
4.	Employees	No effect. As per Clause 14, the present employees shall
		continue to act as the employees of the Amalgamated
		Company post the Scheme becomes effective.
5.	Secured Creditors	No effect. As per Clause 3 of the Scheme, liability of
		secured creditors of Amalgamating Company 2 shall be
		assumed and discharged by the Amalgamated Company
		in its ordinary course of business.
6.	Unsecured Creditors	No effect. As per Clause 3 of the Scheme, liability of
		unsecured creditors of Amalgamating Company 2 shall
		be assumed and discharged by the Amalgamated
		Company in its ordinary course of business.

## 5. Adoption of the report by board of directors of Apollo Tricoat Tubes Limited

The board of directors of Apollo Tricoat Tubes Limited has adopted this report after noting and considering the information set forth in this report.

## By the order of the Board of Directors

For and on behalf of Apollo Tricoat Tubes Limited

Rahul Gupta Managing Director DIN: 07151792

Date: 27 February 2021







REPORT ADOPTED BY BOARD OF DIRECTORS OF APL APOLLO TUBES LIMITED IN ACCORDANCE WITH SECTION 232(2)(C) OF THE COMPANIES ACT, 2013 READ WITH RULE 6(3)(VI) OF THE COMPANIES (COMPROMISES, ARRANGEMENTS AND AMALGAMATIONS) RULES, 2016 IN ITS MEETING HELD ON SATURDAY, THE 27TH DAY OF FEBRUARY, 2021 AT 36, KAUSHAMBI, NEAR ANAND VIHAR TERMINAL, GHAZIABAD DELHI-NCR – 201010

## 1. Background

1.1. The proposed scheme of amalgamation ('Scheme') under the provisions of Sections 230 to 232 of the Companies Act, 2013 provides for the amalgamation of Shri Lakshmi Metal Udyog Limited ('Amalgamating Company 1') and Apollo Tricoat Tubes Limited ('Amalgamating Company 2') with APL Apollo Tubes Limited ('Amalgamated Company') on a going concern basis.

For the sake of convenience, Amalgamating Company 1 and Amalgamating Company 2 are hereinafter collectively referred to as 'Amalgamating Companies' and the Amalgamated Company and Amalgamating Companies are hereinafter referred to as 'Companies'.

- 1.2. Amalgamating Company 1 is the direct wholly owned subsidiary of Amalgamated Company and Amalgamating Company 2 is the step-down subsidiary of Amalgamated Company.
- 1.3. The provisions of Section 232(2)(c) of the Companies Act, 2013 require the Directors to adopt a report explaining the effect of the Scheme on Shareholders, Directors / Key Managerial Personnel, Promoter / Non-Promoter Shareholders, laying out in particular the share exchange ratio and specifying any special valuation difficulties. The said report is required to be circulated to the shareholders and creditors along with the notice convening the meeting of shareholders / creditors.
- 1.4. The Scheme was approved by the Board of Directors of the Company ('Board') vide resolution passed in its meeting held on February 27, 2021, and having regard to the aforesaid provision, the Board took into consideration, inter alia, the rationale of the Scheme, consideration involved, its impact on the Company's stakeholders, the financial position of the Companies and other documents placed before it.

#### 2. Rationale of the Scheme

The proposed amalgamation of Amalgamating Companies with the Amalgamated Company is in the interest of shareholders and creditors on account of following reasons:

- 2.1. Combined business under 'APL Apollo' brand with wide product offerings and geographical footprint leading to a stronger market presence, to be best suitable for long term growth market;
- 2.2. Amalgamation shall result in consolidation of the respective operations served by one platform thereby leveraging the capability of the Amalgamated Company;



APL Apollo Tubes Limited (CIN-L74899 DL 1986PLC023443)

Regd. Office : 37, Hargovind Enclave, Vikas Marg, Delhi 110092, India Tel:+91-11-2237 3437 | Fax:+91-2237 3537 Corp. Office : 36, Kaushambhi, Near Anand Vihar Terminal, Delhi (NCR) - 201010, India Tel:+91-120 4041 400/401/402 | Fax: +91-120 4041 444 Corp. Office : Tapasya Corporate Heights, 4th Floor, Tower A, Sector 126, Noida, Uttar Pradesh 201303, India Tel: +91-120 4742 700/701 Unit - 1 : A-19, Industrial Area, Sikandrabad, Distt. Bulandshahar, U.P.-203205 India Unit - 2 : 332-338, Alur Village, Perandapali, Hosur, Tamilnadu-635109 India

Unit - 1 : A-19, Industrial Area, Sixanarabaa, Distr. Bulanashanar, U.F.-203209 inala Unit - 2 : 332-338, Alfr Wildge, Ferdindupuli, Hossi, Kulinindue 609109 inala Unit - 3 : Plot No. M-1, Additional M.I.DC. Area, Kudavali, Murbad, Maharashtra, than 229401, India Unit - 4, : Village Bendri Near Urla Indl. Area Raipur, Chhattisgarh -493661, India E-mail : info@aplapollo.com Web: www.aplapollo.com

- 2.3. The Amalgamating Companies operate businesses that complement each other, the combination to result in stronger consolidated revenue and profitability, with diversification in product portfolio thereby reducing business risks for mutual benefit of the shareholders of the Companies;
- 2.4. Ensuring a streamlined group structure by reducing the number of legal entities in the group structure, and thereby eliminating inter-company transactions, administrative duplications and consequently reducing the administrative costs of maintaining separate companies;
- 2.5. Pooling of assets, proprietary information, personnel, financial, managerial and technical resources of the companies, thereby contributing to the future growth of the Amalgamated Company; and
- 2.6. Overall reduction in administrative, managerial and other expenditure and achieving productivity gains and logistical advantages by pooling technologies for optimum utilization of various resources.

Further, there is no adverse effect of this Scheme on the directors, key management personnel, promoters, non-promoter shareholders, creditors and employees of the Companies and the same would be in the best interest of all stakeholders.

## 3. Consideration

- 3.1. Since, the Amalgamating Company 1 is the wholly owned subsidiary of Amalgamated Company, accordingly, upon the Scheme becoming effective, all the equity shares as held by the Amalgamated Company either by itself or through its subsidiaries / nominees shall stand cancelled and extinguished. Therefore, there will be no issue and allotment of shares as consideration by the Amalgamated Company to the shareholders of the Amalgamating Company 1 upon coming into effect of the Scheme. The investments in the shares of the Amalgamating Companies, appearing in the books of account of Amalgamated Company shall, without any further act or deed, stand cancelled. Consequently, no valuation report is required for the Scheme in respect of Amalgamating Company 1
- 3.2. Upon the Scheme being effective, and in consideration to Amalgamating Company 1, being shareholder of Amalgamating Company 2, in terms of the Scheme, 1,69,70,000 equity shares held by the Amalgamating Company 1 i.e. approximately 55.82% of the total equity shares of the Amalgamating Company 2, shall stand cancelled and extinguished and in lieu thereof, no allotment of any shares in the Amalgamated Company shall be made against those 55 .82% of the total equity shares of the total equity shares of the Attractional equity shares and the Amalgamating Company 2.
- 3.3. In terms of the Scheme and based on Valuation Report issued by issued by Mr. Vikram Jain (Partner SSPA & Co, Chartered Accountants) dated 27 February 2021 Registered Valuer with Registration No. IBBI/RV-E/06/2020/126 and Fairness Opinion provided by Fortress Capital Management Services Pvt Ltd, Category-I SEBI Registered Merchant Banker (Reg No INM000011146), following would be the share entitlement ratio for Eligible Members (as defined in the Scheme) of Amalgamating Company 2:



"1 fully paid up equity shares of face value of INR 2/- (Indian Rupees Two) of Amalgamated Company to be issued and allotted to the Eligible Members of Amalgamating Company 2 against 1 fully paid up equity share of face value of INR 2/- (Indian Rupees Two) each held in Amalgamating Company 2."

- 3.4. No special valuation difficulties were reported by the valuers.
- 3.5. In terms of the Scheme:
  - i. Clause 5.3 of the Scheme defines "Amalgamating Company 2 Shares" means fully paid up equity shares of Amalgamating Company 2, each having a face value of INR 2 (Indian Rupees Two only) and one vote per equity share;
  - ii. Clause 5.5 of the Scheme defines "Amalgamated Company Shares" means fully paid up equity shares of the Amalgamating Company, each having a face value of INR 2 (Indian Rupees Two only) and one vote per equity share; and
  - iii. Clause 5.12 of the Scheme defines 'Eligible Member' shall mean each person (other than Shri Lakshmi Metal Udyog Limited) whose name appears in the register of members of the Amalgamating Company 2 and/or whose name appears as the beneficial owner of the Amalgamating Company 2 Shares in the record of depositories on the Record Date at the Record Time

S.No	Particulars	Effect
1	Directors / Key Managerial Personnel	On amalgamation of Amalgamating Company 1 No effect. There will be no change in the Directors / KMP of the Amalgamated Company pursuant to the
		Scheme On amalgamation of Amalgamating Company 2 No effect. There will be no change in the Directors / KMP of the Amalgamated Company pursuant to the
		Scheme

#### 4. Effect of the Scheme on the stakeholders of APL Apollo Tubes Limited



S.No	Particulars	Effect
2.	Shareholders	On amalgamation of Amalgamating Company 1 No effect. Amalgamating Company 1 is a wholly owned subsidiary of the Amalgamated Company. Accordingly, upon the Scheme becoming effective, the entire share capital of the Amalgamating Company 1 shall stand cancelled.
		On amalgamation of Amalgamating Company 2
		- The stake held by Amalgamating Company 1 in Amalgamating Company 2 shall stand cancelled Upon this Scheme becoming effective Amalgamated Company shall, without any further application, act or deed, issue and allot equity shares to the Eligible Members of Amalgamating Company 2 whose names appear in the register of its members on the Record Date or to such of their respective heirs, executors, administrators or other legal representatives or other successors in title as aforesaid in the following manner (hereinafter referred as Share Exchange Ratio):-
		"1 fully paid up equity shares of face value of INR 2/- (Indian Rupees Two) of Amalgamated Company to be issued and allotted to the Eligible Members of Amalgamating Company 2 against 1 fully paid up equity share of face value of INR 2/- (Indian Rupees Two) each held in Amalgamating Company 2."
		- The Amalgamated Company Shares to be issued and allotted by Amalgamated Company to Eligible Members of Amalgamating Company 2 in terms of the Scheme shall rank pari passu in all aspects and shall have the same rights attached to the then existing equity shares of the Amalgamated Company
	7	<ul> <li>Promoters stake is expected to be diluted by 3.6% on issuance of 1,34,30,000 equity shares to public shareholders of Amalgamating Company 2 which in turn will increase the public float by 3.6% resulting in higher trading stock of the Amalgamated Company</li> </ul>
3.	Promoters	Please refer to Point No 1 above for details regarding the effect to shareholders.
		The Promoters of the Amalgamated Company shall continue to be Promoters, post the effectiveness of the Scheme.



S.No	Particulars	Effect
4.	Employees	On amalgamation of Amalgamating Company 1
		Under the Scheme, no rights of the staff and employees
		of Amalgamated Company are being affected
		On amalgamation of Amalgamating Company 2
		Under the Scheme, no rights of the staff and employees
		of Amalgamated Company are being affected
5.	Secured Creditors	On amalgamation of Amalgamating Company 1
		No effect, the Scheme will not have any adverse effect
		on the secured creditors and after the Scheme becoming
		effective, the assets of the Amalgamated Company will
		be sufficient to discharge its liabilities
		On amalgamation of Amalgamating Company 2
		No effect, the Scheme will not have any adverse effect
		on the secured creditors and after the Scheme becoming
		effective, the assets of the Amalgamated Company will
-		be sufficient to discharge its liabilities
6.	Unsecured Creditors	On amalgamation of Amalgamating Company 1
		No effect, the Scheme will not have any adverse effect
		on the unsecured creditors and after the Scheme
		becoming effective, the assets of the Amalgamated
		Company will be sufficient to discharge its liabilities
		On amalgamation of Amalgamating Company 2
		No effect, the Scheme will not have any adverse effect
		on the secured creditors and after the Scheme becoming
		effective, the assets of the Amalgamated Company will be sufficient to discharge its liabilities

## 5. Adoption of the report by board of directors of APL Apollo Tubes Limited

The board of directors of APL Apollo Tubes Limited has adopted this report after noting and considering the information set forth in this report.

# By the order of the Board of Directors

For and on behalf of APL Apollo Tubes Limited

Sanjay Gupta Chairman DIN: 0233188

DELHI 4 NCR \*

Date: 27 February 2021

## SHRI LAKSHMI METAL UDYOG LIMITED

# AUDITED FINANCIAL STATEMENTS FOR THE YEAR ENDED 31 MARCH, 2021

1

Chartered Accountants 7<sup>th</sup> Floor, Building 10, Tower B DLF Cyber City Complex DLF City Phase - II Gurugram - 122 002 Haryana, India

Tel: +91 124 679 2000 Fax: +91 124 679 2012

### **INDEPENDENT AUDITOR'S REPORT**

#### TO THE MEMBERS OF SHRI LAKSHMI METAL UDYOG LIMITED REPORT ON THE AUDIT OF THE FINANCIAL STATEMENTS

#### Opinion

We have audited the accompanying financial statements of **SHRI LAKSHMI METAL UDYOG LIMITED** ("the Company"), which comprise the Balance Sheet as at March 31, 2021, and the Statement of Profit and Loss (including Other Comprehensive Income), the Statement of Cash Flows and the Statement of Changes in Equity for the year then ended, and a summary of significant accounting policies and other explanatory information.

In our opinion and to the best of our information and according to the explanations given to us, the aforesaid financial statements give the information required by the Companies Act, 2013 ("the Act") in the manner so required and give a true and fair view in conformity with the Indian Accounting Standards prescribed under section 133 of the Act read with the Companies (Indian Accounting Standards) Rules, 2015, as amended, ("Ind AS") and other accounting principles generally accepted in India, of the state of affairs of the Company as at March 31, 2021, and its profit, total comprehensive income, its cash flows and the changes in equity for the year ended on that date.

#### **Basis for Opinion**

We conducted our audit of the financial statements in accordance with the Standards on Auditing specified under section 143(10) of the Act (SAs). Our responsibilities under those Standards are further described in the Auditor's Responsibility for the Audit of the Financial Statements section of our report. We are independent of the Company in accordance with the Code of Ethics issued by the Institute of Chartered Accountants of India (ICAI) together with the ethical requirements that are relevant to our audit of the financial statements under the provisions of the Act and the Rules made thereunder, and we have fulfilled our other ethical responsibilities in accordance with these requirements and the ICAI's Code of Ethics. We believe that the audit evidence obtained by us is sufficient and appropriate to provide a basis for our audit opinion on the financial statements.

#### Information Other than the Financial Statements and Auditor's Report Thereon

The Company's Board of Directors is responsible for the other information. The other information comprises the information included in the Board's report including Annexures to Board's Report, but does not include the financial statements and our auditor's report thereon. The Board's report including annexures to the Board's report is expected to made available to us after the date of this auditor's report.

Our opinion on the financial statements does not cover the other information and will not express any form of assurance conclusion thereon.

In connection with our audit of the financial statements, our responsibility is to read the other information identified above when it becomes available and in doing so, consider whether the other information is materially inconsistent with the financial statements or our knowledge obtained during the course of our audit or otherwise appears to be materially misstated.

When we read the Board's report, if we conclude that there is a material misstatement therein, we are required to communicate the matter to those charged with governance as required under SA 720 'The Auditor's responsibilities Relating to Other Information.



#### Management's Responsibility for the Financial Statements

The Company's Board of Directors is responsible for the matters stated in section 134(5) of the Act with respect to the preparation of these financial statements that give a true and fair view of the financial position, financial performance including other comprehensive income, cash flows and changes in equity of the Company in accordance with the Ind AS and other accounting principles generally accepted in India. This responsibility also includes maintenance of adequate accounting records in accordance with the provisions of the Act for safeguarding the assets of the Company and for preventing and detecting frauds and other irregularities; selection and application of appropriate accounting policies; making judgments and estimates that are reasonable and prudent; and design, implementation and maintenance of adequate internal financial controls, that were operating effectively for ensuring the accuracy and completeness of the accounting records, relevant to the preparation and presentation of the financial statement that give a true and fair view and are free from material misstatement, whether due to fraud or error.

In preparing the financial statements, management is responsible for assessing the Company's ability to continue as a going concern, disclosing, as applicable, matters related to going concern and using the going concern basis of accounting unless management either intends to liquidate the Company or to cease operations, or has no realistic alternative but to do so.

Those Board of Directors are also responsible for overseeing the Company's financial reporting process.

#### Auditor's Responsibility for the Audit of the Financial Statements

Our objectives are to obtain reasonable assurance about whether the financial statements as a whole are free from material misstatement, whether due to fraud or error, and to issue an auditor's report that includes our opinion. Reasonable assurance is a high level of assurance, but is not a guarantee that an audit conducted in accordance with SAs will always detect a material misstatement when it exists. Misstatements can arise from fraud or error and are considered material if, individually or in the aggregate, they could reasonably be expected to influence the economic decisions of users taken on the basis of these financial statements.

As part of an audit in accordance with SAs, we exercise professional judgment and maintain professional skepticism throughout the audit. We also:

- Identify and assess the risks of material misstatement of the financial statements, whether due to fraud or error, design and perform audit procedures responsive to those risks, and obtain audit evidence that is sufficient and appropriate to provide a basis for our opinion. The risk of not detecting a material misstatement resulting from fraud is higher than for one resulting from error, as fraud may involve collusion, forgery, intentional omissions, misrepresentations, or the override of internal control.
- Obtain an understanding of internal financial control relevant to the audit in order to design audit procedures that are appropriate in the circumstances. Under section 143(3)(i) of the Act, we are also responsible for expressing our opinion on whether the Company has adequate internal financial controls system in place and the operating effectiveness of such controls.
- Evaluate the appropriateness of accounting policies used and the reasonableness of accounting estimates and related disclosures made by the management.
- Conclude on the appropriateness of management's use of the going concern basis of accounting and, based on the audit evidence obtained, whether a material uncertainty exists related to events or conditions that may cast significant doubt on the Company's ability to continue as a going concern. If we conclude that a material uncertainty exists, we are required to draw attention in our auditor's report to the related disclosures in the financial statements or, if such disclosures are inadequate, to modify our opinion. Our conclusions are based on the audit evidence obtained up to the date of our auditor's report. However, future events or conditions may cause the Company to cease to continue as a going concern.



• Evaluate the overall presentation, structure and content of the financial statements, including the disclosures, and whether the financial statements represent the underlying transactions and events in a manner that achieves fair presentation.

Materiality is the magnitude of misstatements in the financial statements that, individually or in aggregate, makes it probable that the economic decisions of a reasonably knowledgeable user of the financial statements may be influenced. We consider quantitative materiality and qualitative factors in (i) planning the scope of our audit work and in evaluating the results of our work; and (ii) to evaluate the effect of any identified misstatements in the financial statements.

We communicate with those charged with governance regarding, among other matters, the planned scope and timing of the audit and significant audit findings, including any significant deficiencies in internal control that we identify during our audit.

We also provide those charged with governance with a statement that we have complied with relevant ethical requirements regarding independence, and to communicate with them all relationships and other matters that may reasonably be thought to bear on our independence, and where applicable, related safeguards.

#### **Report on Other Legal and Regulatory Requirements**

- 1. As required by Section 143(3) of the Act, based on our audit we report, that:
  - a) We have sought and obtained all the information and explanations which to the best of our knowledge and belief were necessary for the purposes of our audit.
  - b) In our opinion, proper books of account as required by law have been kept by the Company so far as it appears from our examination of those books.
  - c) The Balance Sheet, the Statement of Profit and Loss including Other Comprehensive Income, the Statement of Cash Flows and Statement of Changes in Equity dealt with by this Report are in agreement with the books of account.
  - d) In our opinion, the aforesaid financial statements comply with the Ind AS specified under Section 133 of the Act.
  - e) On the basis of the written representations received from the directors as on March 31, 2021 taken on record by the Board of Directors, none of the directors is disqualified as on March 31, 2021 from being appointed as a director in terms of Section 164(2) of the Act.
  - f) With respect to the adequacy of the internal financial controls over financial reporting of the Company and the operating effectiveness of such controls, refer to our separate Report in "Annexure A". Our report expresses an unmodified opinion on the adequacy and operating effectiveness of the Company's internal financial controls over financial reporting.
  - g) With respect to the other matters to be included in the Auditor's Report in accordance with the requirements of section 197(16) of the Act, as amended,

In our opinion and to the best of our information and according to the explanations given to us, the remuneration paid by the Company to its directors during the year is in accordance with the provisions of section 197 of the Act.

- h) With respect to the other matters to be included in the Auditor's Report in accordance with Rule 11 of the Companies (Audit and Auditors) Rules, 2014, as amended in our opinion and to the best of our information and according to the explanations given to us:
  - i. The Company has disclosed the impact of pending litigations on its financial position in its financial statements (Refer Note no. 33 (a) of the financial statements).



- ii. The Company did not have any long-term contracts including derivative contracts for which there were any material foreseeable losses. (Refer Note no. 33 (b) (2) of the financial statements).
- iii. There were no amounts which were required to be transferred to the Investor Education and Protection Fund by the Company. (Refer Note no. 33 (c) of the financial statements).
- 2. As required by the Companies (Auditor's Report) Order, 2016 ("the Order") issued by the Central Government in terms of Section 143(11) of the Act, we give in "Annexure B" a statement on the matters specified in paragraphs 3 and 4 of the Order.

For **DELOITTE HASKINS & SELLS LLP** Chartered Accountants (Firm's Registration No. 117366W/ W-100018)

askins P 0 Ð n Chartered Accountants S (RASHIM TANDON) C (Partner) б (Membership No. 95540) \* (UDIN: 21095540AAAABJ6329)

Place: New Delhi Date: June 02, 2021

#### ANNEXURE "A" TO THE INDEPENDENT AUDITOR'S REPORT

(Referred to in paragraph 1(f) under 'Report on Other Legal and Regulatory Requirements' section of our report of even date)

# Report on the Internal Financial Controls Over Financial Reporting under Clause (i) of Sub-section 3 of Section 143 of the Companies Act, 2013 ("the Act")

We have audited the internal financial controls over financial reporting of **SHRI LAKSHMI METAL UDYOG LIMITED** ("the Company") as of March 31, 2021 in conjunction with our audit of the Ind AS financial statements of the Company for the year ended on that date.

#### Management's Responsibility for Internal Financial Controls

The Company's management is responsible for establishing and maintaining internal financial controls based on "the internal control over financial reporting criteria established by the Company considering the essential components of internal control stated in the Guidance Note on Audit of Internal Financial Controls Over Financial Reporting issued by the Institute of Chartered Accountants of India". These responsibilities include the design, implementation and maintenance of adequate internal financial controls that were operating effectively for ensuring the orderly and efficient conduct of its business, including adherence to company's policies, the safeguarding of its assets, the prevention and detection of frauds and errors, the accuracy and completeness of the accounting records, and the timely preparation of reliable financial information, as required under the Companies Act, 2013.

#### Auditor's Responsibility

Our responsibility is to express an opinion on the Company's internal financial controls over financial reporting of the Company based on our audit. We conducted our audit in accordance with the Guidance Note on Audit of Internal Financial Controls Over Financial Reporting (the "Guidance Note") issued by the Institute of Chartered Accountants of India and the Standards on Auditing prescribed under Section 143(10) of the Companies Act, 2013, to the extent applicable to an audit of internal financial controls. Those Standards and the Guidance Note require that we comply with ethical requirements and plan and perform the audit to obtain reasonable assurance about whether adequate internal financial controls over financial reporting was established and maintained and if such controls operated effectively in all material respects.

Our audit involves performing procedures to obtain audit evidence about the adequacy of the internal financial controls system over financial reporting and their operating effectiveness. Our audit of internal financial controls over financial reporting included obtaining an understanding of internal financial controls over financial reporting, assessing the risk that a material weakness exists, and testing and evaluating the design and operating effectiveness of internal control based on the assessed risk. The procedures selected depend on the auditor's judgement, including the assessment of the risks of material misstatement of the financial statements, whether due to fraud or error.

We believe that the audit evidence we have obtained is sufficient and appropriate to provide a basis for our audit opinion on the Company's internal financial controls system over financial reporting.

#### Meaning of Internal Financial Controls Over Financial Reporting

A company's internal financial control over financial reporting is a process designed to provide reasonable assurance regarding the reliability of financial reporting and the preparation of financial statements for external purposes in accordance with generally accepted accounting principles. A company's internal financial control over financial reporting includes those policies and procedures that (1) pertain to the maintenance of records that, in reasonable detail, accurately and fairly reflect the transactions and dispositions of the assets of the company; (2) provide reasonable assurance that transactions are recorded as necessary to permit preparation of financial statements in accordance with generally accepted accounting principles, and that receipts and expenditures of the company are being made only in accordance with authorisations of management and directors of the company; and (3) provide reasonable assurance regarding



prevention or timely detection of unauthorised acquisition, use, or disposition of the company's assets that could have a material effect on the financial statements.

## Inherent Limitations of Internal Financial Controls Over Financial Reporting

Because of the inherent limitations of internal financial controls over financial reporting, including the possibility of collusion or improper management override of controls, material misstatements due to error or fraud may occur and not be detected. Also, projections of any evaluation of the internal financial controls over financial reporting to future periods are subject to the risk that the internal financial control over financial reporting may become inadequate because of changes in conditions, or that the degree of compliance with the policies or procedures may deteriorate.

#### Opinion

In our opinion, to the best of our information and according to the explanations given to us, the Company has, in all material respects, an adequate internal financial controls system over financial reporting and such internal financial controls over financial reporting were operating effectively as at March 31, 2021, based on "the criteria for internal financial control over financial reporting established by the Company considering the essential components of internal control stated in the Guidance Note on Audit of Internal Financial Controls Over Financial Reporting issued by the Institute of Chartered Accountants of India".

For **DELOITTE HASKINS & SELLS LLP** Chartered Accountants (Firm's Registration No. 117366W/ W-100018)

skins f Chartered Accountants (RASHIM TANDON) A (Partner) \* (Membership No. 95540) (UDIN: 21095540AAAABJ6329)

Place: New Delhi Date: June 02, 2021

### **"ANNEXURE B" TO THE INDEPENDENT AUDITOR'S REPORT**

(Referred to in paragraph 2 under 'Report on Other Legal and Regulatory Requirements' section of our report of even date)

- (i) In respect of its fixed assets (Property, Plant and Equipment)
  - (a) The Company has maintained proper records showing full particulars, including quantitative details and situation of fixed assets.
  - (b) The Company has a program of verification of fixed asset to cover all items once in two years which, in our opinion, is reasonable having regard to the size of the Company and nature of its assets. Pursuant to the program, fixed assets were physically verified by the Management in the previous year. According to the information and explanations given to us, no material discrepancies were noticed on such verification.
  - (c) According to the information and explanations given to us and the records examined by us, immovable properties of land and buildings whose title deeds/ conveyance deeds have been pledged as security for loans, are held in the name of the Company based on the confirmations received by the Company from lenders/custodians.
- (ii) As explained to us, the inventories (other than inventories in transit and inventories lying with third party) were physically verified during the year by the Management at reasonable intervals and no material discrepancies have been noticed on physical verification. Inventories in transit, were verified by the management based on subsequent delivery challans. In case of inventories lying with the third party, confirmation have been received by the Management for the stock held at year end and no material discrepancies was noted in respect of such confirmation.
- (iii) According to the information and explanations given to us, the Company has not granted any loans, secured or unsecured, to companies, firms, Limited Liability Partnerships or other parties covered in the register maintained under section 189 of the Companies Act, 2013.
- (iv) In our opinion and according to the information and explanations given to us, the Company has complied with the provisions of Sections 185 and 186 of the Companies Act, 2013 in respect of grant of loans, making investments and providing guarantees and securities, as applicable.
- (v) According to the information and explanations given to us, the Company has not accepted any deposit during the year. The Company does not have any unclaimed deposits and accordingly, the provisions of Sections 73 to 76 or any other relevant provisions of the Companies Act, 2013 are not applicable to the Company.
- (vi) The maintenance of cost records has been specified by the Central Government under section 148(1) of the Companies Act, 2013. We have broadly reviewed the cost records maintained by the Company pursuant to the Companies (Cost Records and Audit) Rules, 2014, as amended prescribed by the Central Government under sub-section (1) of Section 148 of the Companies Act, 2013, and are of the opinion that, *prima facie*, the prescribed cost records have been made and maintained We have, however, not made a detailed examination of the cost records with a view to determine whether they are accurate or complete.



- (vii) According to the information and explanations given to us, in respect of statutory dues:
  - (a) The Company has generally been regular in depositing undisputed statutory dues, including Provident Fund, Employees' State Insurance, Income-tax, Goods and Services Tax, Custom Duty and Cess with the appropriate authorities and there are no undisputed amounts payable in respect of these dues outstanding as at March 31, 2021 for a period of more than six months from the date they became payable. The operations of the Company didn't give rise to Excise duty Also refer to the note 33 (a) (2) to the financial statements regarding management assessment on certain matters relating to the provident fund.
  - (b) Details of dues of Income-tax, which have not been deposited as on March 31, 2021 on account of disputes are given below:

Name of Statute	Nature of Dues	Forum where Dispute is Pending	which the	Amount (net of payment ) (Rupees in crore)	Amount paid under protest (Rupees in crore)
Income Tax Act, 1961	Income Tax	Assessing Officer	2016-17	1.21	0.30
Income Tax Act, 1961	Income Tax	Assessing Officer	2018-19	0.77	-

We have been informed that there are no dues of Value added tax, Excise duty, Goods and Services Tax and Custom Duty which have not been deposited as on March 31, 2021 on account of disputes.

- (viii) In our opinion and according to the information and explanations given to us, the Company has not defaulted in the repayment of loans or borrowings to banks. The Company has not taken any loans or borrowings from financial institutions and government or has not issued any debentures during the year.
- (ix) In our opinion and according to the information and explanations given to us, the term loans have been applied by the Company during the year for the purposes for which they were raised. The Company has not raised moneys by way of initial public offer or further public offer (including debt instruments).
- (x) To the best of our knowledge and according to the information and explanations given to us, no fraud by the Company and no material fraud on the Company by its officers or employees has been noticed or reported during the year.
- (xi) In our opinion and according to the information and explanations given to us, the Company has paid / provided managerial remuneration in accordance with the requisite approvals mandated by the provisions of section 197 read with Schedule V to the Companies Act, 2013.
- (xii) The Company is not a Nidhi Company and hence reporting under clause 3(xii) of the Order is not applicable.
- (xiii) In our opinion and according to the information and explanations given to us the Company is in compliance with Section 188 and 177 of the Companies Act, 2013, where applicable, for all transactions with the related parties and the details of related party transactions have been disclosed in the financial statements etc. as required by the applicable accounting standards.



- (xiv) During the year the Company has not made any preferential allotment or private placement of shares or fully or partly convertible debentures and hence reporting under clause (xiv) of Order is not applicable to the Company.
- (xv) In our opinion and according to the information and explanations given to us, during the year the Company has not entered into any non-cash transactions with its directors or persons connected with him and hence provisions of section 192 of the Companies Act, 2013 are not applicable.
- (xvi) The Company is not required to be registered under section 45-IA of the Reserve Bank of India Act, 1934.

For **DELOITTE HASKINS & SELLS LLP** Chartered Accountants (Firm's Registration No. 117366W/ W-100018)

3 Q Charlered 0111 Accountants (RASHIM TANDON) (Partner) (Membership No. 95540) (UDIN: 21095540AAAABJ6329)

Place: New Delhi Date: June 02, 2021

#### SHRI LAKSHMI METAL UDYOG LIMITED BALANCE SHEET AS AT MARCH 31, 2021

ParticularsNotesAs at March 31, 2021March 31, 20	As at 24.50 0.78 206.18 0.72
I. ASSETS         (1) Non-current assets         (a) Property, plant and equipment       2(a)         (b) Capital work-in-progress       2(b)         (c) Investment in subsidiary       3         (c) Investment in subsidiary       3         (d) Financial assets       4         (i) Other financial assets       4         (ii) Other financial assets       6         (iii) Cher financial assets       6         (i) Other non current assets       6         (i) Other non current assets       296.41         (ii) Cash and cash equivalents       9         (i) Tade receivables       8         (iii) Cash and cash equivalents       9         (ii) Cash and cash equivalents       9         (iii) Cash and cash equivalents       10         (iv) Other financial assets       11         (i) Cash and cash equivalents       9         (iii) Cash and cash equivalents       9         (iii) Cash and cash equivalents       12         (iii) Cash and cash equivalents       9         (iii) Cash and cash equivalents       12         (iii) Cash and cash equivalents       12         (iii) Cash and cash equivalents       12         (iiii) Current assets       12	44.50 0.78 206.18 0.72
(a)       Property, plant and equipment       2(a)       42.53         (b)       Capital work-in-progress       2(b)       0.35         (c)       Investment in subsidiary       3       252.38         (d)       Financial assets       7       3         (e)       Non-current tax assets (net)       5       0.12         (f)       Other non current assets       6       0.31         Total non-current assets       6       0.31         (z)       Current assets       6       0.31         (l)       Inventories       7       39.35         (l)       Total non-current assets       9       1.28         (li)       Cash and cash equivalents       9       1.28         (lii)       Cash and cash equivalents       9       1.28         (lii)       Carrent assets       10       0.03         (lii)       Coller current assets       12       3.31         Total current assets       12       3.31       0.49         (c)       Other financial assets       12       3.31         Total Assets       12       3.31       0.49         (d)       Colleguity share capital       13(a)       5.90	0.78 206.18 0.72
(a)       Property, plant and equipment       2(a)       42.53         (b)       Capital work-in-progress       2(b)       0.35         (c)       Investment in subsidiary       3       252.38         (d)       Financial assets       7       3         (i)       Other financial assets       6       0.31         (i)       Other financial assets       6       0.31         (i)       Other non current assets       6       0.31         (i)       Current assets       6       0.31         (i)       Inventories       7       39.35         (ii)       Financial assets       8       24.97         (ii)       Cash and cash equivalents       9       1.28         (iii)       Cash and cash equivalents       9       1.28         (iii)       Coash and cash equivalents       10       0.03         (iv)       Other financial assets       11       0.49         (c)       Other financial assets       12       3.31         Total Assets       12       3.31       209.96         Total Assets       365.84       215.86       215.86         (i)       Bequity share capital       13(a)       5.90	0.78 206.18 0.72
(b)       Capital work-in-progress       2(b)       0.35         (c)       Investment in subsidiary       3       252.38         (f)       Indicial assets       4       0.72         (e)       Non-current assets       6       0.31         (f)       Other financial assets       6       0.31         (f)       Other non current assets       296.41       1         (g)       Inventories       7       39.35       1         (h)       Toda cash equivalents       9       1.28       1         (h)       Coaris       9       1.28       10       0.03         (h)       Other current assets       12       3.31       3       3       3         Total current assets       11       0.49       0.49       3	0.78 206.18 0.72
(c) Investment in subsidiary       3       252.38         (d) Financial assets       4       0.72         (i) Other financial assets       6       0.31         (i) Other financial assets       6       0.31         (i) Other financial assets       6       0.31         (ii) Other financial assets       6       0.31         (iii) Coher non current assets       296.41       0.31         (i) Other non current assets       296.41       0.31         (iii) Cash and cash equivalents       9       1.28         (iii) Cash and cash equivalents       9       1.28         (iii) Cash and cash equivalents       9       1.28         (iii) Cash and cash equivalents       10       0.03         (iv) Other financial assets       11       0.49         (c) Other current assets       12       3.31         Total current assets       365.84       365.84         II. Equity       13(a)       5.90         (b) Other equity       13(b)       209.96         Total equity       13(b)       209.96         Total equity       13(b)       209.96         Total equity       13(b)       209.96         Total equity       14       100.00	206.18 0.72
(d) Financial assets       4       0.72         (i) Other financial assets       4       0.72         (e) Non-current assets       6       0.31         Total non-current assets       6       0.31         (i) Other non current assets       6       0.31         (ii) Current assets       6       0.31         (iii) Cash and cash equivalents       9       1.28         (iii) Cash and cash equivalents       9       1.28         (iii) Cash and cash equivalents       10       0.03         (iv) Other financial assets       11       0.49         (iii) Cash and cash equivalents       9       1.28         (iiii) Cash and cash equivalents       10       0.03         (iv) Other financial assets       12       3.31         Total Assets       12       3.31         Total Assets       365.84       365.84         II. EQUITY AND LIABILITIES       31(a)       5.90         (b) Other equity       13(a)       209.96         Total Assets       13(a)       215.86         (c) Non-current liabilities       10       100.00         (b) Provisions       15       1.07         (c) Deferend tax liabilities (net)       16       4.48 <td>0.72</td>	0.72
(i) Other financial assets       4       0.72         (ii) Other non current assets       5       0.12         (f) Other non current assets       6       0.31         Total non-current assets       296.41         (ii) Cash and cash equivalents       8       24.97         (iii) Cash and cash equivalents       9       1.28         (iii) Cash and cash equivalents       9       1.28         (iii) Cash and cash equivalents       10       0.03         (iv) Other financial assets       11       0.49         (c) Other current assets       12       3.31         Total ourrent assets       12       3.31         Total current assets       12       3.31         Total current assets       12       3.31         Total Assets       365.84       365.84         II. EQUITY AND LIABILITIES       3(a)       5.90         (b) Other equity       13(a)       5.90         (c) Non-current liabilities       13(a)       209.96         Total equity       13(b)       2015.86         (c) Non-current liabilities       100.00       10         (b) Other equity       15       1.07         (c) Defered tax liabilities (net)       16       4.48 <td></td>	
(e) Non-current tax assets (net)       5       0.12         (f) Other non current assets       6       0.31         Total non-current assets       296.41         (2) Current assets       7       39.35         (a) Inventories       7       39.35         (b) Financial assets       8       24.97         (ii) Cash and cash equivalents       9       1.28         (iii) Loans       10       0.03         (iv) Other financial assets       11       0.49         (iv) Other financial assets       12       3.31         Total current assets       12       3.31         Total Assets       12       69.43         Total Assets       12       3.31         Total Assets       269.43       365.84         II. EQUITY AND LIABILITIES       69.43       365.84         II. EQUITY AND LIABILITIES       209.96       215.86         (1) Eauity       13(b)       209.96         Total equity       13(b)       209.96         Total equity       13(b)       209.96         (c) Non-current liabilities       1.07       1.07         (f) Borrowings       14       100.00         (b) Provisions       15       1	
(f) Other non current assets       6       0.31         Total non-current assets       296.41         (2) Current assets       296.41         (a) Inventories       7       39.35         (b) Financial assets       8       24.97         (ii) Cash and cash equivalents       9       1.28         (iii) Loans       10       0.03         (iv) Other financial assets       11       0.49         (c) Other current assets       12       3.31         Total current assets       69.43       365.84         II. EQUITY AND LIABILITIES       365.84       365.84         II. EQUITY AND LIABILITIES       31(b)       209.96         (c) Defer equity       13(b)       209.96         Total equity       13(b)       209.96         Total equity       13(b)       209.96         (b) Other equity       13(b)       209.96         (c) Non-current liabilities       10       1.07         (c) Deferred tax liabilities (net)       15       1.07         (c) Deferred tax liabilities (net)       16       4.48         Total onn-current liabilities       105.55       30.55	0.12
Total non-current assets       296.41         (2)       Current assets       39.35         (a)       Inventories       7       39.35         (b)       Financial assets       24.97         (ii)       Case and cash equivalents       9       1.28         (iii)       Cash and cash equivalents       9       1.28         (iii)       Cash and cash equivalents       9       1.28         (iii)       Coher call assets       10       0.03         (iv)       Other financial assets       11       0.49         (c)       Other urrent assets       12       3.31         Total current assets       12       3.31         Total Assets       365.84       365.84         II.       EQUITY AND LIABILITIES       365.84         (b)       Other equity       13(a)       5.90         Total equity       13(b)       209.96         Total equity       13(b)       209.96         Cotal equity       14       100.00         (b)       Other equity       15       1.07         (c)       Deferred tax liabilities       105.55       105.55         (c)       Current liabilities       105.55       105	1.12
(a) Inventories       7       39.35         (b) Financial assets       8       24.97         (i) Cash and cash equivalents       9       1.28         (ii) Loans       10       0.03         (iii) Loans       10       0.49         (ii) Other financial assets       11       0.49         (c) Other current assets       12       3.31         Total Assets       12       3.31         Total Assets       365.84       365.84         II. EQUITY AND LIABILITIES       365.84       365.84         II. EQUITY AND LIABILITIES       13(a)       5.90         (b) Other equity       13(b)       209.96         Total equity       13(b)       209.96         Total equity       13(b)       215.86         (c) Non-current liabilities       14       100.00         (i) Borrowings       14       100.00         (b) Provisions       15       1.07         (c) Deferred tax liabilities       105.55         (a) Current liabilities       105.55	253.42
(a) Inventories       7       39.35         (b) Financial assets       8       24.97         (i) Cash and cash equivalents       9       1.28         (ii) Loans       10       0.03         (iii) Loans       10       0.49         (ii) Other financial assets       11       0.49         (c) Other current assets       12       3.31         Total Assets       12       3.31         Total Assets       365.84       365.84         II. EQUITY AND LIABILITIES       365.84       365.84         II. EQUITY AND LIABILITIES       13(a)       5.90         (b) Other equity       13(b)       209.96         Total equity       13(b)       209.96         Total equity       13(b)       215.86         (c) Non-current liabilities       14       100.00         (i) Borrowings       14       100.00         (b) Provisions       15       1.07         (c) Deferred tax liabilities       105.55         (a) Current liabilities       105.55	
(b)       Financial assets         (i)       Trade receivables       8       24.97         (ii)       Cash and cash equivalents       9       1.28         (iii)       Cash and cash equivalents       9       0.03         (iii)       Cash and cash equivalents       9       0.03         (iii)       Cosh and cash equivalents       9       0.03         (iv)       Other financial assets       10       0.03         (iv)       Other financial assets       12       3.31         Total current assets       12       3.31         Total Assets       365.84       365.84         II.       EQUITY AND LIABILITIES       33(a)       5.90         (b)       Other equity       13(a)       209.96         Total equity       13(b)       209.96         Total equity       13(b)       215.86         (c)       Non-current liabilities       1.07         (c)       Deferred tax liabilities (net)       15       1.07         (c)       Deferred tax liabilities (net)       16       4.48         Total non-current liabilities       105.55       105.55	35.03
(i) Trade receivables       8       24.97         (ii) Cash and cash equivalents       9       1.28         (iii) Loans       10       0.03         (iv) Other financial assets       11       0.49         (c) Other current assets       12       3.31         Total Current assets       69.43         Total Assets       365.84         II. EQUITY AND LIABILITIES       365.84         (1) Equity       13(a)       5.90         (b) Other equity       13(b)       209.96         Total equity       13(b)       209.96         (c) Non-current liabilities       1.07       215.86         (i) Borrowings       14       100.00         (b) Provisions       15       1.07         (c) Deferred tax liabilities (net)       16       4.48         (c) Deferred tax liabilities       105.55	
(ii) Loans       10       0.03         (iv) Other financial assets       11       0.49         (c) Other current assets       12       3.31         Total current assets       69.43         Total Assets       365.84         II. EQUITY AND LIABILITIES       365.84         (a) Equity       13(a)       5.90         (b) Other equity       13(b)       209.96         Total equity       13(b)       209.96         (i) Borrowings       14       100.00         (b) Provisions       15       1.07         (c) Deferred tax liabilities (net)       16       4.48         Total non-current liabilities       105.55	92.29
(iii) Loans       10       0.03         (iv) Other financial assets       11       0.49         (c) Other current assets       12       3.31         Total current assets       69.43         Total Assets       365.84         II. EQUITY AND LIABILITIES       365.84         (a) Equity       13(a)       5.90         (b) Other equity       13(b)       209.96         Total equity       13(b)       209.96         (i) Borrowings       14       100.00         (b) Provisions       15       1.07         (c) Deferred tax liabilities       16       4.48         Total non-current liabilities       105.55	0.23
(c) Other current assets123.31Total current assets69.43Total Assets365.84II. EQUITY AND LIABILITIES365.84(a) Equity13(a)(b) Other equity13(b)Total equity209.96Total equity13(b)209.96215.86(a) Financial liabilities14(b) Provisions15(c) Deferred tax liabilities (net)164.48100.00Total non-current liabilities105.55	0.02
Total current assets69.43Total Assets365.84II. EQUITY AND LIABILITIES365.84(a) Equity Equity share capital13(a)5.90(b) Other equity Total equity13(b)209.96(c) Non-current liabilities (l) Borrowings14100.00(b) Provisions151.07(c) Deferred tax liabilities (net) Total non-current liabilities164.48(c) Deferret tax liabilities105.55(c) Deferret liabilities105.55	4.99
Total Assets365.84II. EQUITY AND LIABILITIES365.84(a) Equity share capital13(a)(b) Other equity13(b)Total equity209.96Total equity215.86(c) Non-current liabilities (i) Borrowings14(a) Financial liabilities (i) Borrowings15(b) Provisions15(c) Deferred tax liabilities (net) Total non-current liabilities16(d) Current liabilities105.55	1.09
II. EQUITY AND LIABILITIES         (1) Equity         (a) Equity share capital       13(a)         (b) Other equity       13(b)         Total equity       13(b)         (2) Non-current liabilities         (a) Financial liabilities         (i) Borrowings       14         (b) Provisions         (c) Deferred tax liabilities (net)         (c) Deferred tax liabilities         (c) Deferred tax liabilities         (c) Deferred tax liabilities         (c) Deferred tax liabilities         (d) Total non-current liabilities         (d) Current liabilities	133.65
(1) Equity(a) Equity share capital13(a)(b) Other equity13(b)Total equity209.96Total equity215.86(c) Non-current liabilities(a) Financial liabilities(i) Borrowings14(b) Provisions15(c) Deferred tax liabilities (net)16Total non-current liabilities(c) Deferred tax liabilities	387.07
(a) Equity share capital13(a)5.90(b) Other equity13(b)209.96Total equity215.86(c) Non-current liabilities (i) Borrowings14100.00(b) Provisions151.07(c) Deferred tax liabilities (net) Total non-current liabilities164.48(c) Deferred tax liabilities105.55(d) Current liabilities105.55	
(b) Other equity13(b)209.96Total equity13(b)215.86(c) Non-current liabilities (i) Borrowings14100.00(b) Provisions151.07(c) Deferred tax liabilities (net) Total non-current liabilities164.48(c) Deferred tax liabilities105.55	
Total equity215.86(2) Non-current liabilities (i) Borrowings14(a) Financial liabilities (i) Borrowings14(b) Provisions15(c) Deferred tax liabilities (net) Total non-current liabilities16(d) Current liabilities105.55	5.90
(2) Non-current liabilities         (a) Financial liabilities         (i) Borrowings       14         (b) Provisions       15         (c) Deferred tax liabilities (net)       16         Total non-current liabilities       105.55         (3) Current liabilities       105.55	163.67
(a) Financial liabilities(i) Borrowings(i) Borrowings(b) Provisions(c) Deferred tax liabilities (net)(c) Deferred tax liabilities(c) Deferred tax liabilities	169.57
(i) Borrowings       14       100.00         (b) Provisions       15       1.07         (c) Deferred tax liabilities (net)       16       4.48         Total non-current liabilities       105.55	
(b) Provisions       15       1.07         (c) Deferred tax liabilities (net)       16       4.48         Total non-current liabilities       105.55         (3) Current liabilities       105.55	
(c) Deferred tax liabilities (net)       16       4.48         Total non-current liabilities       105.55         (3) Current liabilities       105.55	115.00
Total non-current liabilities       105.55         (3) Current liabilities       105.55	1.00
(3) <u>Current liabilities</u>	4.68
	120.68
(a) Fighterial lighting	
(i) Borrowings 17	17.28
(ii) Trade payables 18	
- total outstanding dues of micro and small enterprises 0.32	0.11
- total outstanding dues other than micro and small enterprises 36.02	59.95
(iii) Other financial liabilities 19 2.46	12.04
(b) Other current liabilities204.21	3.65
(c) Provisions 21 0.02	0.32
(d) Current tax liabilities (net) 22 1.40	3.47
Total current liabilities 44.43	96.82
Total equity and liabilities 365.84	387.07
See accompanying notes to the financial statements 1-41	

In terms of our report attached.

#### For **DELOITTE HASKINS & SELLS LLP** Chartered Accountants

Firm's Registration No. 117366W/W-100018

Haskins & ァ 1 RASHIM TANDON Ð Chartered 11 Partner Accountants G 0 Membership No. 95540 0 C

睿

Place: New Delhi Date: June 2, 2021 For and on behalf of the Board of Directors of SHRI LAKSHMI METAL UDYOG LIMITED

VINAY GUP Director DIN: 00005149

SANJAY GUPTA

Director DIN: 00233188

Shivom

SHIVAM MAHESHWARI Company Secretary ICSI Membership No. : A38467

Place: Ghaziabad Date: June 2, 2021

META DELHI 4

#### SHRI LAKSHMI METAL UDYOG LIMITED STATEMENT OF PROFIT AND LOSS FOR THE YEAR ENDED MARCH 31, 2021

(c) Income tax relating to (b) above(0.08)0.08Other comprehensive income for the year0.241.95IXTotal comprehensive income for the year (VII+VIII)46.2947.18XEarnings per equity share of Rupees 10 each (a) Basic (in rupees)3278.1276.72					(Rupees in crore)
II Other income       24       0.11       1.36         III Total income (I +II)       730.47       681.06         IV Expenses <ul> <li>(a) Cost of materials consumed</li> <li>25</li> <li>555.23</li> <li>502.23</li> <li>(b) Purchase of stock-in-trade</li> <li>57.20</li> <li>7.20</li> <li>7.42</li> <li>(c) Changes in inventories of finished goods, work-in-</li> <li>26</li> <li>(d) Employee benefits expense</li> <li>27</li> <li>6.91</li> <li>7.42</li> <li>(e) Finance costs</li> <li>28</li> <li>12.29</li> <li>16.15</li> <li>(f) Depreciation expenses</li> <li>29</li> <li>33.51</li> <li>36.86</li> <li>668.30</li> <li>622.17</li> <li>57.48</li> </ul> <li>V Profit before tax (III - IV)</li> <li>62.17</li> <li>57.48</li> <li>VI Tax expense:         <ul> <li>(a) Current tax</li> <li>(b) Deferred tax (credit) (net)</li> <li>(c) Income tax expense of earlier year</li> <li>36</li> <li>16.12</li> <li>12.26</li> <li>(d) Equity instruments through other comprehensive income</li> <li>(a) Equity instruments through other comprehensive income</li> <li>(a) Equity instruments through other comprehensive income</li></ul></li>		Particulars	Notes		
II       Other Income       24       0.11       1.36         III       Total Income (I + II)       730.47       681.06         IV       Expenses       555.23       502.23         (a) Cost of materials consumed       25       555.23       502.23         (b) Purchase of stock-In-trade       57.20       7.8.2         (c) Changes in inventories of finished goods, work-in-       26       (6.25)       (17.64)         progress, rejection and scrap       7       6.91       7.42         (e) Finance costs       28       12.29       16.15         (f) Depreciation expense       2       3.51       3.69         (g) Other expenses       29       39.41       38.86         Total expenses       668.30       6223.58         V       Profit before tax (III - IV)       62.17       57.48         VI       Tax expense       16.40       14.62         (b) Deferred tax (credit) (net)       16       (0.28)       (2.45)         (c) Income tax expense of earlier year       36       16.12       122.26         (b) Deferred tax (credit) nets       16       0.22       0.22         VIII       Profit for the year (V-VI)       46.05       45.23      V	-		22	720.26	670.70
III Total income (I + II)       730.47       681.06         IV Expenses <ul> <li>(a) Cost of materials consumed</li> <li>(b) Purchase of stock-in-trade</li> <li>(c) Changes in inventories of finished goods, work-in-</li> <li>(c) Changes in inventories of finished goods, work-in-</li> <li>(c) Changes in inventories of finished goods, work-in-</li> <li>(e) Finance costs</li> <li>(f) Depreciation expense</li> <li>(g) Other expenses</li> <li>(h) Purchase of tax (scape)</li> <li>(g) Other expenses</li> <li>(h) Other expenses</li> <li>(h) Other expenses</li> <li>(h) Depreciation (net)</li> <li>(h) Depreciation expense</li> <li>(h) Other expenses</li> <li>(h) Depreciation (net)</li> <li>(h) Deferred tax (credit) (net)</li> <li>(h)</li></ul>		•			
IV       Expenses         (a) Cost of materials consumed       25         (b) Purchase of stock-in-trade       57.20         (c) Changes in inventories of finished goods, work-in-       26         (d) Employee benefits expense       27         (e) Finance costs       28         (f) Depreciation expense       2         (g) Other expenses       29         (g) Other expense       2         (g) Other expense       16         (h) Deferred tax (III - IV)       62.17         57.48       16.40         VI Tax expense       36         (i) Deferred tax (credit) (net)       16         (j) Deferred tax (credit) (net)       16         (j) Current tax       16.12       12.26         VII Profit for the year (V-VI)       46.05       45.23         VIII Other comprehensive income	**		27	0.11	1.50
(a) Cost of materials consumed       25       555.23       502.23         (b) Purchase of stock-in-trade       57.20       72.87         (c) Changes in inventories of finished goods, work-in-       26       (6.25)       (17.64)         progress, rejection and scrap       27       6.91       7.42         (d) Employee benefits expense       28       12.29       16.15         (f) Depreclation expense       28       3.51       3.69         (g) Other expenses       29       39.41       38.86 <b>Total expenses</b> 668.30       623.58 <b>V</b> Profit before tax (III - IV)       62.17       57.48 <b>VI Tax expense:</b> 16.40       14.62         (a) Current tax       16.40       14.62         (b) Deferred tax (credit) (net)       16       (0.28)       (2.45)         (c) Income tax expense       36       16.12       12.266         VII Profit for the year (V-VI)       46.05       45.23         VIII Other comprehensive income       -       2.20       0.32         (c) Sitems that will not be reclassified to profit or loss       (0.08)       0.048         (c) Remeasurement of post employment benefit obligation       0.32       (0.38)         (c) Income tax rela	III	Total income (I +II)		730.47	681.06
(b) Purchase of stock-in-trade       57.20       72.87         (c) Changes in inventories of finished goods, work-in-       26       (6.25)       (17.64)         (d) Employee benefits expense       27       6.91       7.42         (e) Finance costs       28       12.29       16.15         (f) Depreciation expense       2       3.51       3.69         (g) Other expenses       29       39.41       38.86         Total expenses       668.30       623.58         V       Profit before tax (III - IV)       62.17       57.48         VI       Tax expense: <ul> <li>(a) Current tax</li> <li>(b) Deferred tax (credit) (net)</li> <li>16</li> <li>(0.28)</li> <li>(2.45)</li> <li>(c) Income tax expense of earlier year</li> <li>36</li> <li>16.12</li> <li>12.26</li> </ul> VII Profit for the year (V-VI)       46.05       45.23         VIII Other comprehensive income       -       2.20         (a) Equity instruments through other comprehensive income       -       2.20         (b) Remeasurement of post employment benefit obligation       0.32       (0.03)         (c) Income tax relating to (b) above       0.24       1.95         IX       Total comprehensive income for the year (VII+VIII)       46.29 </td <td>IV</td> <td>•</td> <td></td> <td></td> <td></td>	IV	•			
(c) Changes in inventories of finished goods, work-in- progress, rejection and scrap       26       (6.25)       (17.64)         (d) Employee benefits expense       27       6.91       7.42         (e) Finance costs       28       12.29       16.15         (f) Depreciation expense       2       3.51       3.69         (g) Other expenses       29       39.41       38.86 <b>Total expenses</b> 668.30       623.58 <b>V</b> Profit before tax (III - IV)       62.17       57.48 <b>VI</b> Tax expense: <ul> <li>(a) Current tax</li> <li>(b) Deferred tax (credit) (net)</li> <li>(c) Income tax expense of earlier year</li> <li>36</li> <li>16.12</li> <li>12.26</li> </ul> <b>VII</b> Profit for the year (V-VI) <b>ViII</b> Other comprehensive income       -       0.09         Add : (less) items that will not be reclassified to profit or loss       (0.32)         (a) Equity instruments through other comprehensive income       -       2.20         (b) Remeasurement of post employment benefit obligation       0.32       (0.03)         (c) Incom tax relating to (b) above       0.24       1.95 <b>IX</b> Total comprehensive income for the year (VII+VIII)       46.29       47.18         X       Earnings per equity share of Rupees 10 each <li>(</li>			25		
progress, rejection and scrap276.917.42(d) Employee benefits expense276.917.42(e) Finance costs2812.2916.15(f) Depreciation expense23.513.69(g) Other expenses2939.4138.86 <b>Total expenses</b> 2939.4138.86 <b>V</b> Profit before tax (III - IV)62.1757.48 <b>VI</b> Tax expense: (a) Current tax (b) Deferred tax (credit) (net)16(0.28)(e) Enderred tax (credit) (net)16(0.28)(c) Income tax expense of earlier year36-Total expenses3616.1212.26VII Profit for the year (V-VI)46.0545.23VIII Other comprehensive income-2.20(b) Bemeasurement of post employment benefit obligation (c) Income tax relating to (b) above0.32(0.33)Other comprehensive income for the year0.32(0.38)0.08Add : (less) items that will not be reclassified to profit or loss0.32(0.32)(b) Remeasurement of post employment benefit obligation 			26		
(e) Finance costs       28       12.29       16.15         (f) Depreciation expense       2       3.51       3.69         (g) Other expenses       29       39,41       38.86         Total expenses       668.30       623.58         V       Profit before tax (III - IV)       62.17       57.48         VI       Tax expense:       16.40       14.62         (a) Current tax       16       (0.28)       (2.45)         (c) Income tax expense of earlier year       36       -       0.09         Total tax expense       36       16.12       12.26         VII Profit for the year (V-VI)       46.05       45.23         VIII Other comprehensive income       -       2.20         (a) Equity instruments through other comprehensive income       -       2.20         (b) Remeasurement of post employment benefit obligation       0.32       (0.33)         (c) Income tax relating to (b) above       0.24       1.95         IX       Total comprehensive income for the year (VII+VIII)       46.29       47.18         X       Earnings per equity share of Rupees 10 each       32       78.12       76.72			26	(6.25)	(17.64)
(f) Depreciation expenses       2       3.51       3.69         (g) Other expenses       29       39.41       38.86         Total expenses       668.30       623.58         V       Profit before tax (III - IV)       62.17       57.48         VI       Tax expense: <ul> <li>(a) Current tax</li> <li>(b) Deferred tax (credit) (net)</li> <li>(c) Income tax expense of earlier year</li> <li>36</li> <li>16.40</li> <li>14.62</li> <li>(c) 2.82</li> <li>(c) 2.45</li> <li>(c) Income tax expense of earlier year</li> <li>36</li> <li>16.12</li> <li>12.26</li> </ul> VII Profit for the year (V-VI)     46.05     45.23         VIII       Other comprehensive income       - <ul> <li>2.20</li> <li>(c) Income tax relating to (b) above</li> <li>(d) 0.08</li> <li>(d) 0.08</li> <li>(d) 0.08</li> <li>(d) 0.08</li> <li>(d) 0.08</li> <li>(d) 0.32</li> <li>(d) 0.32</li> <li>(d) 0.33</li> <li>(d) 0.39</li> <li>(d) 0.39</li> <li>(d) 0.39</li> <li>(d) 0.39</li> <li>(d) 0.39</li> <li>(</li></ul>		(d) Employee benefits expense	27	6.91	7.42
(g) Other expenses2939.4138.86Total expenses2939.4138.86VProfit before tax (III - IV)62.1757.48VITax expense: (a) Current tax (c) Income tax expense of earlier year16(0.28)(2.45)(c) Income tax expense36-0.09Total tax expense36-0.09Total tax expense36-0.09Total tax expense36-0.09Total tax expense3616.1212.26VIIProfit for the year (V-VI)46.0545.23VIII Other comprehensive income (b) Remeasurement of post employment benefit obligation (c) Income tax relating to (b) above Other comprehensive income for the year-2.20(a) Equity instruments through other comprehensive income for the year-2.20(b) Remeasurement of post employment benefit obligation (c) Income tax relating to (b) above Other comprehensive income for the year-2.20(d) Sasic (in rupees)3278.1276.72					16.15
Total expensesVProfit before tax (III - IV)62.1757.48VITax expense: (a) Current tax (b) Deferred tax (credit) (net)16(0.28)(2.45)(c) Income tax expense36-0.09Total tax expense36-0.09Total tax expense36-0.09Total tax expense36-0.09Total tax expense36-0.09Total tax expense36-0.09VIII Profit for the year (V-VI)46.0545.23VIII Other comprehensive income (b) Remeasurement of post employment benefit obligation (c) Income tax relating to (b) above0.32 (0.33) (0.08)0.08Other comprehensive income for the year-2.20IX Total comprehensive income for the year (VII+VIII)46.2947.18XEarnings per equity share of Rupees 10 each (a) Basic (in rupees)3278.1276.72					
VProfit before tax (III - IV)62.1757.48VITax expense: (a) Current tax (b) Deferred tax (credit) (net)1616.4014.62(c) Income tax expense of earlier year36-0.09Total tax expense3616.1212.26VIIProfit for the year (V-VI)46.0545.23VIIIOther comprehensive income-2.20(a) Equity instruments through other comprehensive income-2.20(b) Remeasurement of post employment benefit obligation (c) Income tax relating to (b) above0.32(0.33)(c) Income tax relating to (b) above0.241.95IXTotal comprehensive income for the year (VII+VIII)46.2947.18XEarnings per equity share of Rupees 10 each (a) Basic (in rupees)3278.1276.72			29		
VITax expense: (a) Current tax (b) Deferred tax (credit) (net)16 (c) Income tax expense of earlier year 3616.4014.62 (c).28)VIIConstant ax expense36-0.09 (c).09Total tax expense36-0.09 (c).09Total tax expense36-0.09 (c).09VIIIProfit for the year (V-VI)46.0545.23VIIIOther comprehensive income-2.20 (c).100Add : (less) items that will not be reclassified to profit or loss-2.20 (c).032(a) Equity instruments through other comprehensive income (c) Income tax relating to (b) above-2.20 (c).032(b) Remeasurement of post employment benefit obligation (c) Income tax relating to (b) above0.32(0.33) (c).24IXTotal comprehensive income for the year0.241.95IXTotal comprehensive income for the year (VII+VIII)46.2947.18XEarnings per equity share of Rupees 10 each (a) Basic (in rupees)3278.1276.72		Total expenses		668.30	623.58
(a) Current tax       16.40       14.62         (b) Deferred tax (credit) (net)       16       (0.28)       (2.45)         (c) Income tax expense of earlier year       36       -       0.09         Total tax expense       36       16.12       12.26         VII Profit for the year (V-VI)       46.05       45.23         VIII Other comprehensive income       46.05       45.23         Add : (less) items that will not be reclassified to profit or loss       0.32       (0.33)         (c) Income tax relating to (b) above       0.32       (0.33)         (b) Remeasurement of post employment benefit obligation       0.32       (0.33)         (c) Income tax relating to (b) above       0.24       1.95         IX       Total comprehensive income for the year (VII+VIII)       46.29       47.18         X       Earnings per equity share of Rupees 10 each (a) Basic (in rupees)       32       78.12       76.72	v	Profit before tax (III - IV)		62.17	57.48
(b) Deferred tax (credit) (net)16(0.28)(2.45)(c) Income tax expense of earlier year36-0.09Total tax expense36-0.09Total tax expense3616.1212.26VIIProfit for the year (V-VI)46.0545.23VIII Other comprehensive income-2.20(a) Equity instruments through other comprehensive income-2.20(b) Remeasurement of post employment benefit obligation0.32(0.33)(c) Income tax relating to (b) above0.241.95IXTotal comprehensive income for the year (VII+VIII)46.2947.18XEarnings per equity share of Rupees 10 each (a) Basic (in rupees)3278.1276.72	VI				
(c) Income tax expense of earlier year360.09Total tax expense3616.1212.26VII Profit for the year (V-VI)46.0545.23VIII Other comprehensive income46.0545.23Add : (less) items that will not be reclassified to profit or loss-2.20(a) Equity instruments through other comprehensive income-2.20(b) Remeasurement of post employment benefit obligation0.32(0.33)(c) Income tax relating to (b) above0.080.08Other comprehensive income for the year0.241.95IX Total comprehensive income for the year (VII+VIII)46.2947.18X Earnings per equity share of Rupees 10 each (a) Basic (in rupees)3278.1276.72					
Total tax expense3616.1212.26VIIProfit for the year (V-VI)46.0545.23VIII Other comprehensive incomeAdd : (less) items that will not be reclassified to profit or loss-2.20(a) Equity instruments through other comprehensive income-2.20(b) Remeasurement of post employment benefit obligation0.32(0.33)(c) Income tax relating to (b) above0.080.08Other comprehensive income for the year0.241.95IXTotal comprehensive income for the year (VII+VIII)46.2947.18XEarnings per equity share of Rupees 10 each (a) Basic (in rupees)3278.1276.72				(0.28)	
VII       Profit for the year (V-VI)       46.05       45.23         VIII       Other comprehensive income       46.05       45.23         Add : (less) items that will not be reclassified to profit or loss       2.20       2.20         (a) Equity instruments through other comprehensive income       -       2.20         (b) Remeasurement of post employment benefit obligation       0.32       (0.33)         (c) Income tax relating to (b) above       0.24       1.95         IX       Total comprehensive income for the year (VII+VIII)       46.29       47.18         X       Earnings per equity share of Rupees 10 each       32       78.12       76.72				16.12	
VIII Other comprehensive income         Add : (less) items that will not be reclassified to profit or loss         (a) Equity instruments through other comprehensive income       -       2.20         (b) Remeasurement of post employment benefit obligation       0.32       (0.33)         (c) Income tax relating to (b) above       (0.08)       0.08         Other comprehensive income for the year       0.24       1.95         IX Total comprehensive income for the year (VII+VIII)       46.29       47.18         X Earnings per equity share of Rupees 10 each       32       78.12       76.72		lotal tax expense	30	16.12	12.20
Add : (less) items that will not be reclassified to profit or loss         (a) Equity instruments through other comprehensive income       -       2.20         (b) Remeasurement of post employment benefit obligation       0.32       (0.33)         (c) Income tax relating to (b) above       (0.08)       0.08         Other comprehensive income for the year       0.24       1.95         IX       Total comprehensive income for the year (VII+VIII)       46.29       47.18         X       Earnings per equity share of Rupees 10 each (a) Basic (in rupees)       32       78.12       76.72	VII	Profit for the year (V-VI)		46.05	45.23
(a) Equity instruments through other comprehensive income2.20(b) Remeasurement of post employment benefit obligation0.32(0.33)(c) Income tax relating to (b) above(0.08)0.08Other comprehensive income for the year0.241.95IXTotal comprehensive income for the year (VII+VIII)46.2947.18XEarnings per equity share of Rupees 10 each (a) Basic (in rupees)3278.1276.72	VIII	Other comprehensive income			
(b) Remeasurement of post employment benefit obligation0.32(0.33)(c) Income tax relating to (b) above(0.08)0.08Other comprehensive income for the year0.241.95IXTotal comprehensive income for the year (VII+VIII)46.2947.18XEarnings per equity share of Rupees 10 each (a) Basic (in rupees)3278.1276.72		Add : (less) items that will not be reclassified to p	rofit or loss		
(c) Income tax relating to (b) above(0.08)0.08Other comprehensive income for the year0.241.95IXTotal comprehensive income for the year (VII+VIII)46.2947.18XEarnings per equity share of Rupees 10 each (a) Basic (in rupees)3278.1276.72		(a) Equity instruments through other comprehensive ind	come	2	2.20
Other comprehensive income for the year       0.24       1.95         IX       Total comprehensive income for the year (VII+VIII)       46.29       47.18         X       Earnings per equity share of Rupees 10 each (a) Basic (in rupees)       32       78.12       76.72			ion		(0.33)
IX       Total comprehensive income for the year (VII+VIII)       46.29       47.18         X       Earnings per equity share of Rupees 10 each (a) Basic (in rupees)       32       78.12       76.72					
XEarnings per equity share of Rupees 10 each (a) Basic (in rupees)3278.1276.72		Other comprehensive income for the year		0.24	1.95
(a) Basic (in rupees) 32 78.12 76.72	IX	Total comprehensive income for the year (VII+VI	II)	46.29	47.18
(a) Basic (in rupees) 32 78.12 76.72	x	Earnings per equity share of Rupees 10 each			
			32	78.12	76.72
		(b) Diluted (in rupees)			76.72

1-41

See accompanying notes to the financial statements

In terms of our report attached,

#### For **DELOITTE HASKINS & SELLS LLP** Chartered Accountants

Firm's Registration No. 117366W/W-100018

RASHIM TANDON Partner

Partner Membership No. 95540



Place: New Delhi Date: June 2, 2021 For and on behalf of the Board of Directors of SHRI LAKSHMI METAL UDYOG LIMITED

un

VINAY GUPTA Director DIN : 00005149

SANJAY GUPTA Director DIN : 00233188

huom

SHIVAM MAHESHWARI Company Secretary ICSI Membership No. : A38467

Place: Ghaziabad Date: June 2, 2021



## SHRI LAKSHMI METAL UDYOG LIMITED STATEMENT OF CHANGES IN EQUITY FOR THE YEAR ENDED MARCH 31, 2021

## a) Equity share capital

# Particulars

Balance as at April 1, 2019 Changes during the year ended March, 2020 Balance as at March 31, 2020 Changes during the year ended March, 2021 Balance as at March 31, 2021

## b) Other equity

5.90

(Rupees in crore)

5.90

Amount

5.90

(Rupees in crore)

Particulars		Reserves and surpl		Items of other comprehensive income	
	Securities premium	General Reserve	Retained earnings	Equity Instruments through other comprehensive income	Total
Balance as at April 1, 2019	7.40	2.85	97.41	8.90	116.56
Profit for the year ended March 31, 2020	- E1	21	45.23	2	45.23
Other comprehensive income for the year, net of tax	-	(B)	(0.25)	2.20	1.95
Total comprehensive income for the year		-	44.98	2.20	47.18
Allocations/Appropriations:					
Dividend distribution tax	÷.		(0.07)		(0.07)
Transferred (to)/from General Reserve	-	11.10		(11.10)	-
		11.10	(0.07)	(11.10)	(0.07)
Balance as at March 31, 2020	7.40	13.95	142.32	) <b>ii</b> .	163.67
Profit for the year ended March 31, 2021			46.05		46.05
Other comprehensive Income for the year, net of tax	<del>-</del>	12	0.24		0.24
Total comprehensive income for the year	19 19	2	46.29	6 <b>5</b> :	46.29
Balance as at March 31, 2021	7.40	13.95	188.61	241	209.96

See accompanying notes to the financial statements

In terms of our report attached,

## For DELOITTE HASKINS & SELLS LLP

Chartered Accountants Firm's Registration No. 117366W/W-100018

RASHIM TANDON Partner Membership No. 95540

Place: New Delhl Date: June 2, 2021 1-41

For and on behalf of the Board of Directors of SHRI LAKSHMI METAL UDYOG LIMITED

Mar VINAY GURT Director DIN: 00005149

m SANJAY GUPTA Director DIN: 00233188

Shivon

SHIVAM MAHESHWARI Company Secretary ICSI Membership No. : A38467

Place: Ghazlabad Date: June 2, 2021



## SHRI LAKSHMI METAL UDYOG LIMITED STATEMENT OF CASH FLOWS FOR THE YEAR ENDED MARCH 31, 2021

March 31, 2021	Manal Dr. Booc
	March 31, 2020
62.17	57.48
3.51	3.69
0.15	(0.04)
12.29	16.15
0.02	0.07
(0.05)	
0.02	0.02
78.11	77.37
(4.34)	6.23
67.32	(24.08)
4.48	(3.78)
	(0.21)
(2.22)	0.71
(23.75)	(0.71)
0.56	(38.14)
0.09	0.19
120.25	17.58
(18.48)	(11.46)
101.77	6.12
(0.65)	(1.96)
• •	0.14
	(137.77)
(	<b>(</b>
0.05	
(46.76)	(139.59)
(70.00)	(75.00
	200.00
	0.95
	(14.92
(11.00)	(0.07
(53.96)	110.96
1.05	(22 51
	(22.51
	22.74
1.28	0.23
	$\begin{array}{c} 3.51\\ 0.15\\ 12.29\\ 0.02\\ (0.05)\\ 0.02\\ \hline \textbf{78.11}\\ \hline \begin{array}{c} (4.34)\\ 67.32\\ 4.48\\ \hline \end{array}\\ (2.22)\\ \hline \begin{array}{c} (23.75)\\ 0.56\\ 0.09\\ 120.25\\ (18.48)\\ \hline \textbf{101.77}\\ \hline \end{array}\\ \hline \begin{array}{c} (0.65)\\ 0.04\\ (46.20)\\ \hline \end{array}\\ \hline \begin{array}{c} 0.05\\ \textbf{(46.76)}\\ \hline \end{array}\\ \hline \begin{array}{c} (70.00)\\ 45.00\\ \hline \end{array}\\ \hline \end{array}$

In terms of our report attached.

## For DELOITTE HASKINS & SELLS LLP Chartered Accountants

Firm's Registration No. 117366W/W-100018

52 RASHIM TANDON Partner Membership No. 95540



Place: New Delhi Date: June 2, 2021 For and on behalf of the Board of Directors of SHRI LAKSHMI METAL UDYOG LIMITED

VINAY GUPTA Director DIN: 00005149

C 77

SANJAY GUPTA Director DIN: 00233188

Spirom

SHIVAM MAHESHWARI **Company Secretary** ICSI Membership No. : A38467

Place: Ghaziabad Date: June 2, 2021



## 1(i) Company background

Shri Lakshmi Metal Udyog Limited, the Company was incorporated on 25 April 1994. The registered office the Company is situated at 37, Hargobind Enclave, Vikas Marg, Delhi-110092, India. The Company is a wholly owned subsidiary of APL Apollo Tubes Limited (the Holding Company) and is engaged in the business of production of ERW steel tubes and GP Coils. The Company has one manufacturing unit at Bengaluru, Karnataka.

The financial statements for the year ended March 31, 2021 were approved by the Board of Directors and authorized for issue on June 2, 2021.

The Company holds 55.82% (March 31, 2020 : 50.86%) equity shares of Apollo Tricoat Tubes Limited ('ATTL'), a Company engaged in the business of manufacturing of steel pipes. (See note 3)

## 1(ii) Impact of the Initial application of new and amended Ind ASs that are effective for the current year

In the current year, the Company has applied the below amendments to Ind ASs that are effective for an annual period that begins on or after April 1, 2020.

## Amendments to Ind AS-1 and Ind AS-8 - Definition of 'material'.

The Company has adopted the amendments to Ind AS 1 and Ind AS 8 for the first time in the current year. The amendments make the definition of material in Ind AS 1 easier to understand and are not intended to alter the underlying concept of materiality in Ind ASs. The concept of 'obscuring' material information with immaterial information has been included as part of the new definition.

The threshold for materiality influencing users has been changed from 'could influence' to 'could reasonably be expected to influence'. The definition of material in Ind AS 8 has been replaced by a reference to the definition of material in Ind AS 1. In addition, the MCA amended other standards that contain the definition of 'material' or refer to the term 'material' to ensure consistency.

The adoption of the amendments has not had any material impact on disclosures or on the amounts reported in these financial statements.

## 1(iii) Significant Accounting Policies

The significant accounting policies applied by the Company in the preparation of its financial statements are listed below. Such accounting policies have been applied consistently to all the periods presented in these financial statements.

## (a) Statement of compliance

The financial statements are prepared and presented in accordance with Indian Accounting Standards (Ind AS) notified under the Companies (Indian Accounting Standards) Rules 2015, as amended from time to time as notified under Section 133 of the Companies Act 2013, the relevant provision of the Companies Act 2013 ("the Act") and other accounting principles generally accepted in India.

## (b) Basis of Preparation

The financial statements have been prepared in accordance with Indian Accounting Standards (Ind AS) notified under the Companies (Indian Accounting Standards) Rules 2015.

The financial statements have been prepared on accrual basis under the historical cost basis except for certain financial instruments which are measured at fair value at the end of each reporting period.

Fair value is the price that would be received to sell an asset or paid to transfer a liability in an orderly transaction between market participants at the measurement date, regardless of whether that price is directly observable or estimated using another valuation technique. In estimating the fair value of an asset or a liability, the Company takes into account the characteristics of the asset or liability if market participants would take those characteristics into account when pricing the asset or liability at the measurement date. Fair value for measurement and/or disclosure purposes in these financial statements is determined on such a basis, except for leasing transactions that are within the scope of Ind AS 116, and measurements that have some similarities to fair value but are not fair value, such as net realizable value in Ind AS 26.

In addition, for financial reporting purposes, fair value measurements are categorised into Level 1, 2, or 3 based on the degree to which the inputs to the fair value measurements are observable and the significance of the inputs to the fair value measurement in its entirety, which are described as follows:

Level 1 inputs are quoted prices (unadjusted) in active markets for identical assets or liabilities that the entity can access at the measurement date; Level 2 inputs are inputs, other than quoted prices included within Level 1, that are observable for the asset or liability, either directly or indirectly; and Level 3 inputs are unobservable inputs for the asset or liability.

## Going Concern

The directors have, at the time of approving the financial statements, a reasonable expectation that the Group have adequate resources to continue in operational existence for the foreseeable future. Thus, they continue to adopt the going concern basis of accounting in preparing the financial statements.

### (c) Use of estimates and critical accounting judgements

In preparation of the financial statements, the Company makes judgements, estimates and assumptions about the carrying values of assets and liabilities that are not readily apparent from other sources. The estimates and the associated assumptions are based on historical experience and other factors that are considered to be relevant. Actual results may differ from these estimates.

The estimates and the underlying assumptions are reviewed on an ongoing basis. Revisions to accounting estimates are recognised in the period in which the estimate is revised and future periods affected.

The following are the critical judgements, apart from those involving estimations that the directors have made in the process of applying the Company's accounting policies and that have the most significant effect on the amounts recognised in the standalone financial statements.

## Deferred income tax assets and liabilities

Significant management judgment is required to determine the amount of deferred tax assets that can be recognised, based upon the likely timing and the level of future taxable profits.

The amount of total deferred tax assets could change if estimates of projected future taxable income or if tax regulations undergo a change.

### Income Taxes

Deferred tax assets are recognized to the extent that it is regarded as probable that deductible temporary differences can be realized. The Company estimates deferred tax assets and liabilities based on current tax laws and rates and in certain cases, business plans, including management's expectations regarding the manner and timing of recovery of the related assets. Changes in these estimates may affect the amount of deferred tax liabilities or the valuation of deferred tax assets and thereby the tax charge in the Statement of LProfit or Loss.

Provision for tax liabilities require judgements on the interpretation of tax legislation, developments in case law and the potential outcomes of tax audits and appeals which may be subject to significant uncertainty.

Therefore, the actual results may vary from expectations resulting in adjustments to provisions, the valuation of deferred tax assets, cash tax settlements and therefore the tax charge in the Statement of Profit or Loss.





## Useful lives of Property, plant and equipment ('PPE')

The Company reviews the estimated useful lives and residual value of PPE at the end of each reporting period. The factors such as changes in the expected level of usage, technological developments and product life-cycle, could significantly impact the economic useful lives and the residual values of these assets. Consequently, the future depreciation charge could be revised and thereby could have an impact on the profit of the future years.

## Defined benefit plans

The cost of the defined benefit plans and the present value of the defined benefit obligation ('DBO') are based on actuarial valuation using the projected unit credit method. An actuarial valuation involves making various assumptions that may differ from actual developments in the future. These include the determination of the discount rate, future salary increases and mortality rates. Due to the complexities involved in the valuation and its long-term nature, a defined benefit obligation is highly sensitive to changes in these assumptions. All assumptions are reviewed at each reporting date.

## Fair value measurement of derivative and other financial instruments

The fair value of financial instruments, that are not traded in an active market, is determined by using valuation techniques. This involves significant judgements in selection of a method in making assumptions that are mainly based on market conditions existing at the Balance Sheet date and in identifying the most appropriate estimate of fair value when a wide range of fair value measurements are possible.

## Estimation of uncertainties relating to the global health pandemic from COVID-19

Post the outbreak of COVID-19, the Company has made an assessment of the likely adverse impact on economic environment in general and potential impact on its operations including the carrying values of its current and non current assets including property, plant and equipment and other financial exposure. The Company has also evaluated its lability to meet the financial commitments towards its lenders etc. The Company as of the reporting date has used Internal and external sources on the expected future performance of the Company and accordingly does not expect any long term adverse impact of COVID-19 on its ability to recover the carrying value of assets and meeting its financial obligations. However, given the nature of the COVID-19, the Company continues to monitor developments to identify and manage any significant uncertainties relating to its future economic outlook.

#### (d) Operating cycle

Based on the nature of products / activities of the Company and the normal time between acquisition of assets and their realisation in cash or cash equivalents, the Company has determined its operating cycle as 12 months for the purpose of classification of its assets and liabilities as current and non-current.

#### (e) Foreign currency translation

#### (i) Functional and presentation currency

The financial statements are presented in Indian rupee (INR), which is functional and presentation currency.

#### (ii) Transactions and balances

Foreign currency transactions are translated into the functional currency using the exchange rates at the dates of the transactions. Foreign exchange gains and losses resulting from the settlement of such transactions and from the translation of monetary assets and liabilities denominated in foreign currencies at year end exchange rates are generally recognised in Statement of Profit and Loss.

Foreign exchange differences regarded as an adjustment to borrowing costs are presented in the Statement of Profit and Loss, within finance costs. All other foreign exchange gains and losses are presented in the Statement of Profit and Loss on a net basis within other gains/(losses).

#### (f) **Revenue recognition**

The revenue is recognised once the entity satisfied that performance obligation & control are transferred to the customers.

## (1)

The Company derives revenue from Sale of Goods and revenue is recognized upon transfer of control of promised goods to customers in an amount that reflects the consideration the Company expects to receive in exchange for those goods. To recognize revenues, the Company applies the following five step approach: (1) identify the contract with a customer, (2) identify the performance obligations in the contract, (3) determine the transaction price, (4) allocate the transaction price to the performance obligations in the contract, and (5) recognize revenues when a performance obligation is satisfied. The Company recognises revenue at point in time.

Any change in scope or price is considered as a contract modification. The Company accounts for modifications to existing contracts by assessing whether the services added are distinct and whether the pricing is at the standalone selling price.

The Company accounts for variable considerations like, volume discounts, rebates and pricing incentives to customers as reduction of revenue on a systematic and rational basis over the period of the contract. The Company estimates an amount of such variable consideration using expected value method or the single most likely amount in a range of possible consideration depending on which method better predicts the amount of consideration to which we may be entitled.

Revenues are shown net of allowances/ returns, goods and services tax and applicable discounts and allowances

In contracts where the Company acts as an agent, the revenue is recorded at the net amount that the Company retains for Its services.

#### (ii) Interest income

Interest income is accrued on a time proportion basis, by reference to the principle outstanding and the effective interest rate applicable.

#### (iii) Commission income

Commission income is recognised when the servies are rendered.

#### (g) Income tax

The income tax expense or credit for the period is the tax payable on the current period's taxable income based on the applicable income tax rate for each year adjusted by changes in deferred tax assets and liabilities attributable to temporary differences and to unused tax losses.

The current income tax charge is calculated on the basis of the tax laws enacted or substantively enacted at the end of the reporting period. Management periodically evaluates positions taken in tax returns with respect to situations in which applicable tax regulation is subject to interpretation. It establishes provisions where appropriate on the basis of amounts expected to be paid to the tax authorities.

Deferred income tax is provided in full, using the liability method, on temporary differences arising between the tax bases of assets and liabilities and their carrying amounts in the financial statements. Deferred income tax is determined using tax rates (and laws) that have been enacted or substantially enacted by the end of the reporting period and are expected to apply when the related deferred income tax asset is realised or the deferred income tax liability is settled.

Deferred tax assets are recognised for all deductible temporary differences and unused tax losses only if it is probable that future taxable amounts will be available to utilise those temporary differences and losses.

Deferred tax assets and liabilities are offset when there is a legally enforceable right to offset current tax assets and liabilities and when the deferred tax balances relate to the same taxation authority. Current tax assets and tax liabilities are offset where the entity has a legally enforceable right to offset and intends either to settle on a net basis, or to realise the asset and settle the liability simultaneously.

The carrying value of deferred tax assets is reviewed at the end of each reporting period and reduced to the extent that it is no longer proba will be available to all or part of the asset to be recovered. Current and deferred tax is recognised in Statement of Profit and Loss, except to the extent that it relates to items recognised in Other Components assets is reviewed at the end of each reporting period and reduced to the extent that it is no longer probable that sufficient takable profits

Inthe case

\*

the tax is also recognised in Other Comprehensive Income.

Deferred tax assets include Minimum Alternate Tax (MAT) paid where applicable in accordance with the tax laws in India, which is likely to give future economic benefits in the form of availability of set off against future income tax liability. MAT is recognised as deferred tax assets in the Balance Sheet when the asset can be measured reliably and it is probable that the future economic benefit associated with the asset will be realised.

## (h) Leases

## As a lessee

The Company's lease asset classes primarily consist of leases for land and buildings. The Company assesses whether a contract contains a lease, at inception of a contract. A contract is, or contains, a lease if the contract conveys the right to control the use of an identified asset for a period of time in exchange for consideration. To assess whether a contract conveys the right to control the use of an identified asset for a period of time in exchange for consideration. To assess whether a contract conveys the right to control the use of an identified asset, the Company assesses whether: (i) the control to use of an identified asset (ii) the Company has the right to direct the use of the asset (iii) the company has the right to direct the use of the asset.

At the date of commencement of the lease, the Company recognizes a right-of-use asset ("ROU") and a corresponding lease liability for all lease arrangements in which it is a lessee, except for leases with a term of twelve months or less (short-term leases) and low value leases. For these short-term and low value leases, the Company recognizes the lease payments as an operating expense on a straight-line basis over the term of the lease.

Certain lease arrangements includes the options to extend or terminate the lease before the end of the lease term. ROU assets and lease liabilities includes these options when it is reasonably certain that they will be exercised. The right-of-use assets are initially recognized at cost, which comprises the initial amount of the lease liability adjusted for any lease payments made at or prior to the commencement date of the lease plus any initial direct costs less any lease incentives. They are subsequently measured at cost less accumulated depreciation and impairment losses.

Right-of-use assets are depreciated from the commencement date on a straight-line basis over the shorter of the lease term and useful life of the underlying asset. Right of use assets are evaluated for recoverability whenever events or changes in circumstances indicate that their carrying amounts may not be recoverable. For the purpose of impairment testing, the recoverable amount (i.e. the higher of the fair value less cost to sell and the value-in-use) is determined on an Individual asset basis unless the asset does not generate cash flows that are largely independent of those from other assets.

The lease liability is initially measured at amortized cost at the present value of the future lease payments. The lease payments are discounted using the interest rate implicit in the lease or, if not readily determinable, using the incremental borrowing rates in the country of domicile of these leases. Lease liabilities are remeasured with a corresponding adjustment to the related right of use asset if the Company changes its assessment if whether it will exercise an extension or a termination option. Lease liability and ROU asset have been separately presented in the Balance Sheet and lease payments have been classified as financing cash flows.

## As a lessee

Leases for which the Company is a lessor is classified as a finance or operating lease. Whenever the terms of the lease transfer substantially all the risks and rewards of ownership to the lesse, the contract is classified as a finance lease. All other leases are classified as operating leases. When the Company is an intermediate lessor, it accounts for its interests in the head lease and the sublease separately. The sublease is classified as a finance or operating leases, by reference to the right-of-use asset arising from the head lease. For operating leases, rental income is recognized on a straight line basis over the term of the relevant lease.

## (i) Impairment of assets

At each balance sheet date ,the Company reviews the carrying values of its property, plant and equipment and intangible assets to determine whether there is any indication that the carrying value of those assets may not be recoverable through continuing use. If any such indication exists, the recoverable amount of the asset is reviewed in order to determine the extent of impairment loss (if any). Where the assets does not generate cash flows that are independent from other assets, the Company estimates the recoverable amount of the cash generating unit to which the asset belongs.

Recoverable amount is the highest of fair value less costs to sell and value in use. In assessing value In use, the estimated future cash flows are discounted to their present value using a pre-tax discount rate that reflects current market assessments of the time value of money and the risks specific to the asset for which the estimates of future cash flows have not been adjusted. An impairment loss is recognised in the statement of profit and loss as and when the carrying value of an asset exceeds its recoverable amount.

Where an impairment loss subsequently reverses, the carrying value of the asset (or cash generating unit) is increased to the revised estimate of its recoverable amount so that the increased carrying value does not exceed the carrying value that would have been determined had no impairment loss been recognised for the asset (or cash generating unit) in prior years.

## (j) Cash and cash equivalents and Cash Flow Statement

For the purpose of presentation in the Statement of Cash Flows, cash and cash equivalents includes cash on hand, other short-term, highly liquid investments with original maturities of three months or less that are readily convertible to known amounts of cash and which are subject to an insignificant risk of changes in value, and bank overdrafts. Bank overdrafts are shown within borrowings in current liabilities in the Balance Sheet.

Cash flows are reported using the indirect method, whereby net profit before tax is adjusted for the effects of transactions of a non-cash nature, any deferrals or accruals of past or future cash receipts or payments. The cash flows from operating, investing and financing activities of the Company are segregated based on the available information.

Short term borrowings, repayments and advances having maturity of three months or less, are shown as net in cash flow statement.

## (k) Inventories

## Raw materials, work In progress, stores, traded and finished goods

Inventories are valued at the lower of cost (First in First Out -FIFO basis) and the net realisable value after providing for obsolescence and other losses, where considered necessary. Cost includes cost of purchase, all charges in bringing the goods to the point of sale, including indirect levies, transit insurance and receiving charges. Finished goods include appropriate proportion of overheads and, where applicable.

Cost of inventories also include all other costs incurred in bringing the inventories to their present location and condition.

### Rejection and scrap

Rejection and scrap are valued at net realisable value.

Net realisable value is the estimated selling price in the ordinary course of business less the estimated costs of completion and the estimated costs necessary to make the sale.

## (I) Property, plant and equipment and capital work-in-progress

Freebold (and is corried at historical cost. All other items of property, plant and equipment are stated at historical cost less depreciation and impairment if any. Historical cost includes expendence that is directly attributable to the acquisition of the items.

Cost is inclusive of Floward freight, duties and taxes and incidental expenses related to acquisition or construction. All upgradation / enhancements are charged off as revenue expenditive unteraction or indication or construction. All upgradation / enhancements are charged off as revenue expenditive unteraction or construction. All upgradation / enhancements are charged off as revenue expenditive unteraction or construction. All upgradation / enhancements are charged off as revenue expenditive unteractions are expected to answer from the continued use of asset. Any gain or loss arising on the disposal or retirement of an item of property, plant and equipment is determined as the difference between the sales proceeds and the carrying amount of the asset and is recognised in the statement of profit and loss.

 $\frac{1}{2}$ 

0 0 本



Subsequent costs are included in the asset's carrying amount or recognised as a separate asset, as appropriate, only when it is probable that future economic benefits associated with the item will flow to the Company and the cost of the item can be measured reliably. The carrying amount of any component accounted for as a separate asset is derecognised when replaced. All other repairs and maintenance are charged to Statement of Profit or Loss during the reporting period in which they are incurred.

Projects under which property, plant and equipment are not yet ready for their intended use are carried at cost, comprising direct cost, related incidental expenses and attributable interest.

Machinery spares which can be used only in connection with an item of fixed asset and whose use Is expected to be irregular are capitalised and depreciated over the useful life of the principal item of the relevant assets.

## Capital work-in-progress

Projects under which tangible fixed assets are not yet ready for their intended use are carried at cost, comprising direct cost, related incidental expenses and attributable interest.

## Depreciation methods, estimated useful lives and residual value

Depreciation on tangible property, plant and equipment has been provided on the straight-line method as per the useful life prescribed in Schedule II to the Companies Act, 2013 except in the case of the certain categories of assets, in whose case the life of the assets has been assessed as under based on technical advice, taking into account the nature of the asset, the estimated usage of the asset, the operating conditions of the asset, past history of replacement, anticipated technological changes, manufacturers warranties and maintenance support, etc.

The estimated useful life of various property, plant and equipment is as under:-

- (a) Buildings- 10 to 60 years
- (b) Roads- 10 years
- (c) Plant and machinery used in manufacturing of pipe 10-20 years
- (d) Other plant and machinery- 2 to 10 years
- (e) Vehicles- 8 years
- (f) Furniture and fixtures- 10 years
- (g) Office equipment- 2-5 years (h) Computers & servers- 3-6 years

The residual values, useful lives and method of depreciation of Property, plant & equipment is reviewed at the end of each financial year and adjusted prospectively if appropriate.

## (m) Earnings per share

Basic earnings per share is computed by dividing the net profit / (loss) after tax by the weighted average number of equity shares outstanding during the year. Diluted earnings per share is computed by dividing the net profit / (loss) after tax as adjusted for dividend, interest and other charges to expense or income relating to the dilutive potential equity shares, by the weighted average number of equity shares considered for deriving basic earnings per share and the weighted average number of equity shares which could have been issued on the conversion of all dilutive potential equity shares. Potential equity shares are deemed to be dilutive only if their conversion to equity shares would decrease then the profit per share from continuing ordinary operations. Potential dilutive equity shares are deemed to be converted as at the beginning of the period, unless they have been issued at a later date. Dilutive potential equity shares are determined independently for each period presented.

## (n) Provisions

Provisions are recognised when the Company has a present legal or constructive obligation as a result of past events, it is probable that an outflow of resources will be required to settle the obligation and the amount can be reliably estimated. Provisions are not recognised for future operating losses.

Provisions are measured at the present value of management's best estimate of the expenditure required to settle the present obligation at the end of the reporting period.

## (o) Contingent liabilities

A contingent liability is a possible obligation that arises from past events whose existence will be confirmed by the occurrence or non-occurrence of one or more uncertain future events beyond the control of the Company or a present obligation that is not recognised because it is not probable that an outflow of resources will be required to settle the obligation. A contingent liability also arises in extremely rare cases where there is a liability that cannot be recognized because it cannot be measured reliably. The Company does not recognize a contingent liability but discloses its existence in the financial statements.

Contingent liabilities, contingent assets and commitments are reviewed at each Balance Sheet date.

## (p) Employee benefits

Employee benefits include provident fund, employee state insurance scheme, gratuity, compensated absences and performance incentives.

## (i) Short-term obligations

Liabilities for wages and salaries, including non-monetary benefits that are expected to be settled wholly within 12 months after the end of the period in which the employees render the related service are recognised in respect of employees' services up to the end of the reporting period and are measured at the amounts expected to be paid when the liabilities are settled. The liabilities are presented as current employee benefit obligations in the Balance Sheet.

## The cost of short-term compensated absences is accounted as under:

(a) in case of accumulated compensated absences, when employees render the services that increase their entitlement of future compensated absences; and

(b) in case of non-accumulating compensated absences, when the absences occur,

## (ii) Other long-term employee benefit obligations

The liabilities for earned leave and sick leave are not expected to be settled wholly within 12 months after the end of the period in which the employees render the related service. They are therefore measured as the present value of expected future payments to be made in respect of services provided by employees up to the end of the reporting period using the projected unit credit method. The benefits are discounted using the market yields at the end of the reporting period that have terms approximating to the terms of the related obligation. Remeasurements as a result of experience adjustments and changes in actuarial assumptions are recognised in profit or loss.

The obligations are presented as current liabilities in the balance sheet if the entity does not have an unconditional right to defer settlement for at least twelve months after the reporting period, regardless of when the actual settlement is expected to occur.

## (iii) Post-employment obligations

Defined contribution plans. The Company's contribution to provident fund are considered as defined contribution plans and are charged as an expense based on the amount of contribution required to be made and when services are rendered by the employees.



Defined benefit plans: For defined benefit plans in the form of gratuity, the cost of providing benefits is determined using the Projected Unit Credit method, with actuarial valuations being carried out at each balance sheet date. Actuarial gains and losses are recognised in the Other Comprehensive Income in the period in which they occur. Past service cost is recognised immediately to the extent that the benefits are already vested and otherwise is amortised on a straight-line basis over the average period until the benefits become vested. The retirement benefit obligation recognised in the Balance Sheet represents the present value of the defined benefit obligation as adjusted for unrecognised past service cost.

## (q) Borrowings

Borrowings are initially recognised at fair value, net of transaction costs incurred. Borrowings are subsequently measured at amortised cost. Any difference between the proceeds (net of transaction costs) and the redemption amount is recognised in Statement of Profit and Loss over the period of the borrowings. Fees paid on the establishment of loan facilities are recognised as transaction costs of the loan to the extent that it is probable that some or all of the facility will be drawn down. In this case, the fee Is deferred until the draw down occurs. To the extent there is no evidence that it is probable that some or all of the facility will be drawn down, the fee Is capitalised as a prepayment for liquidity services and amortised over the period of the facility to which it relates.

Borrowings are removed from the Balance Sheet when the obligation specified in the contract Is discharged, cancelled or expired. The difference between the carrying amount of a financial liability that has been extinguished or transferred to another party and the consideration paid, including any non-cash assets transferred or liabilities assumed, is recognised in Statement of Profit and Loss as other gains/(losses).

Borrowings are classified as current liabilities unless the Company has an unconditional right to defer settlement of the liability for at least 12 months after the reporting period. Where there is a breach of a material provision of a long-term loan arrangement on or before the end of the reporting period with the effect that the liability becomes payable on demand on the reporting date, the entity does not classify the liability as current, if the lender agreed, after the reporting period and before the approval of the financial statements for issue, not to demand payment as a consequence of the breach.

## (r) Borrowing costs

General and specific borrowing costs that are directly attributable to the acquisition, construction or production of a qualifying asset are capitalised during the period of time that is required to complete and prepare the asset for its intended use or sale. Qualifying assets are assets that necessarily take a substantial period of time to get ready for their intended use or sale.

Investment income earned on the temporary investment of specific borrowings pending their expenditure on qualifying assets is deducted from the borrowing costs eligible for capitalisation.

Other borrowing costs are expensed in the period in which they are incurred.

## (s) Financial instruments – initial recognition, subsequent measurement and impairment

A financial instrument is any contract that gives rise to a financial asset of one entity and a financial liability or equity instrument of another entity.

## A. Investments and other financial assets

## (i) Classification

The Company classifies its financial assets in the following measurement categories:

- those to be measured subsequently at fair value (either through other comprehensive income, or through profit or loss), and

- those measured at amortised cost.

The classification depends on the entity's business model for managing the financial assets and the contractual terms of the cash flows.

For assets measured at fair value, gains and losses will either be recorded in the statement of profit or loss or other comprehensive income.

The classification criteria of the Company for debt and equity instruments is provided as under:

## (a) Debt instruments

Depending upon the business model of the Company, debt instruments can be classified under following categories:

Debt instruments measured at amortised cost

- Debt instruments measured at fair value through other comprehensive income
- Debt instruments measured at fair value through profit or loss

The Company reclassifies debt instruments when and only when its business model for managing those assets changes.

### (b) Equity instruments

The equity instruments can be classified as:

- Equity instruments measured at fair value through profit or loss ('FVTPL')

- Equity instruments measured at fair value through other comprehensive income ('FVTOCI')

Equity Instruments and derivatives are normally measured at FVTPL. However, on initial recognition, an entity may make an irrevocable election (on an instrument-by-Instrument basis) to present In OCI the subsequent changes in the fair value of an investment in an equity instrument within the scope of Ind AS -109.

## (ii) Measurement

At initial recognition, the Company measures a financial asset at its fair value plus, in the case of a financial asset not at fair value through profit or loss, transaction costs that are directly attributable to the acquisition of the financial asset. Transaction costs of financial assets carried at fair value through profit or loss are expensed in the statement of profit or loss.

### Debt Instruments

Subsequent measurement of debt instruments depends on the Company's business model for managing the asset and the cash flow characteristics of the asset. There are three measurement categories into which the Company classifies its debt instruments:

Amortised cost: Assets that are held for collection of contractual cash flows where those cash flows represent solely payments of principal and interest are measured at amortised cost. A gain or loss on a debt investment that is subsequently measured at amortised cost and is not part of a hedging relationship is recognised in the statement of profit or loss when the asset is derecognised or impaired. Interest income from these financial assets is included in finance income using the effective interest rate method.

Fair value through other comprehensive income: Assets that are held for collection of contractual cash flows and for selling the financial assets, where the assets' cash flows represent solely payments of principal and interest, are measured at fair value through other comprehensive income. Movements in the carrying amount are taken through OCI, except for the recognition of impairment gains or losses, interest revenue and foreign exchange gains and losses which are recognised in profit and loss. When the financial asset is derecognised, the cumulative gain or loss previously recognised in OCI is reclassified from equity to profit or loss and recognised in other name using the effective interest rate method.

0 pr G 245

DELHI -

Fair value through profit or loss: Assets that do not meet the criteria for amortised cost or FVOCI are measured at fair value through profit or loss. A gain or loss on a debt investment that is subsequently measured at fair value through profit or loss and is not part of a hedging relationship is recognised in the statement of profit or loss and presented net in the statement of profit and loss within other gains/(losses) in the period in which it arises. Interest income from these financial assets is included in other income.

## Investment in equity shares

The Company subsequently measures all equity investments at fair value. Where the management has elected to present fair value gains and losses on equity investments in other comprehensive income, there is no subsequent reclassification of fair value gains and losses to profit or loss. Dividends from such investments are recognised in the statement of profit or loss as other income when the Company's right to receive payments is established.

Changes in the fair value of financial assets at fair value through profit or loss are recognised in other gain/ (losses) in the statement of profit and loss. Impairment losses (and reversal of impairment losses) on equity investments measured at FVOCI are not reported separately from other changes in fair value.

The Company has equity investment in one entity which is not held for trading. The Company has elected the FVTOCI irrevocable option for this investment (see note 3). Fair value is determined in the manner described in note 36.

## (iii) Impairment of financial assets

The Company assesses on a forward looking basis the expected credit losses associated with its assets carried at amortised cost and FVOCI debt instruments. The impairment methodology applied depends on whether there has been a significant increase in credit risk. Note 37 details how the Company determines whether there has been a significant increase in credit risk.

For trade receivables only, the Company applies the simplified approach permitted by Ind AS 109 Financial Instruments, which requires expected lifetime losses to be recognised from initial recognition of the receivables.

Expected credit loss are measured through a loss allowance at an amount equal to the following:

(a) the 12-months expected credit losses (expected credit losses that result from default events on financial instrument that are possible within 12 months after reporting date); or

(b) Full lifetime expected credit losses (expected credit losses that result from those default events on the financial instrument).

The Company follows 'simplified approach' for recognition of impairment loss allowance on trade receivable. Under the simplified approach, the Company does not track changes in credit risk. Rather, it recognizes impairment loss allowance based on lifetime ECLs at each reporting date, right from initial recognition.

The Company uses a provision matrix to determine impairment loss allowance on the portfolio of trade receivables. The provision matrix is based on its historically observed default rates over the expected life of the trade receivable and Is adjusted for forward looking estimates. At every reporting date, the historical observed default rates are updated and changes in the forward-looking estimates are analysed.

Individual receivables which are known to be uncollectible are written off by reducing the carrying amount of trade receivable and the amount of the loss is recognised in the Statement of Profit and Loss within other expenses.

Subsequent recoveries of amounts previously written off are credited to other income.

### (iv) Derecognition of financial assets

A financial asset is derecognised only when:

- the Company has transferred the rights to receive cash flows from the financial asset or

- retains the contractual rights to receive the cash flows of the financial asset, but assumes a contractual obligation to pay the cash flows to one or more recipients.

Where the Company has transferred an asset, the Company evaluates whether it has transferred substantially all risks and rewards of ownership of the financial asset. In such cases, the financial asset is derecognised. Where the Company has not transferred substantially all risks and rewards of ownership of the financial asset, the financial asset is not derecognised.

Where the Company has neither transferred a financial asset nor retains substantially all risks and rewards of ownership of the financial asset, the financial asset is derecognised if the Company has not retained control of the financial asset. Where the Company retains control of the financial asset, the asset is continued to be recognised to the extent of continuing involvement in the financial asset.

## B. Financial Liabilities

## (i) Classification

The Company classifies its financial liabilities in the following measurement categories:

- Financial liabilities measured at fair value through profit or loss

- Financial liabilities measured at amortized cost

## (ii) Measurement

(111)

The measurement of financial liabilities depends on their classification, as described below:

## Financial liabilities measured at fair value through profit or loss:

Financial liabilities at fair value through profit or loss include financial liabilities held for trading. At initial recognition, such financial liabilities are recognised at fair value.

Financial liabilities at fair value through profit or loss are, at each reporting date, measured at fair value with all the changes recognized in the Statement of Profit and Loss.

## Financial liabilities measured at Amortized Cost :

At initial recognition, all financial liabilities other than fair valued through profit and loss are recognised initially at fair value less transaction costs that are attributable to the issue of financial liability. Transaction costs of financial liability carried at fair value through profit or loss is expensed in the statement of profit or loss.

After initial recognition, financial liabilities are subsequently measured at amortised cost using the effective interest method. Any difference between the proceeds (net of transaction costs) and the redemption amount is recognised in the statement of profit or loss over the period of the financial liabilities using the effective interest method. Fees paid on the establishment of loan facilities are recognised as transaction costs of the loan to the extent that it is probable that some or all of the facility will be drawn down.

# De recognition of financial liability

arrying amount of a mancial bilities assumed, is recognised

4/1	infancial infailing interecognised when the obligation under the liability is discharged or cancelled or expires. The difference between the ability that has been extinguished or transferred to another party and the consideration paid, including any non-cash assets transferred or lia in the statement of profit actions as other income or finance costs.	cartyino	amount o	t a finan	i
ial	ability that has been extinduished or transferred to another party and the consideration paid, including any non-cash assets transferred or lin	abilities a	ssumed, is	s recount	k
n	the statement of profit or loss as other income or finance costs.	121	JULIT	10	ĺ
1		1	DBUH	10	i

## (t) Offsetting financial instruments

Financial assets and liabilities are offset and the net amount is reported in the Balance Sheet where there is a legally enforceable right to offset the recognised amounts and there is an intention to settle on a net basis or realise the asset and settle the liability simultaneously. The legally enforceable right must not be contingent on future events and must be enforceable in the normal course of business and in the event of default, insolvency or bankruptcy of the Company or the counterparty.

## (u) Derivative financial instruments

The Company uses derivative financial instruments, such as forward currency contracts to hedge its foreign currency risks. Derivative financial instruments are initially recognised at fair value on the date a derivative contract is entered into and are subsequently re-measured at their fair value at the end of each period. Any gains or losses arising from changes in the fair value of derivatives are taken directly to profit or loss.

## (v) Segment information

The Company determines reportable segment based on information reported to the Chief Operating Decision Maker (CODM) for the purposes of resource allocation and assessment of segmental performance. The CODM evaluates the Company's performance and allocates resources based on an analysis of various performance indicators by business segments. The accounting principles used in the preparation of the financial statements are consistently applied to record revenue and expenditure in individual segments.

The Company is engaged in the business of production of ERW steel tubes. As the Group's business activity primarily falls within a single business and geographical segment i.e manufacture of steel tubes, there are no disclosures required to be provided in terms of Ind AS 108 on 'Segment Reporting'.

## 1(iv) Recent Accounting Developments

## Balance Sheet:

- (a) Lease liabilities should be separately disclosed under the head 'financial liabilities', duly distinguished as current or non-current.
- (b) Certain additional disclosures in the statement of changes in equity such as changes in equity share capital due to prior period errors and restated balances at the beginning of the current reporting period.
- (c) Specified format for disclosure of shareholding of promoters.
- (d) Specified format for ageing schedule of trade receivables, trade payables, capital work-in-progress and intangible asset under development.
- (e) If a company has not used funds for the specific purpose for which it was borrowed from banks and financial institutions, then disclosure of details of where it has been used.
- (f) Specific disclosure under 'additional regulatory requirement' such as compliance with approved schemes of arrangements, compliance with number of layers of companies, title deeds of immovable property not held in name of company, loans and advances to promoters, directors, key managerial personnel (KMP) and related parties, details of benami property held etc.

## Statement of profit and loss:

- (a) Additional disclosures relating to Corporate Social Responsibility (CSR), undisclosed income and crypto or virtual currency specified under the head 'additional Information' in the notes forming part of financial statements.
- (b) The amendments are extensive and the Company will evaluate the same to give effect to them as required by law.





2(a) Property, Plant and Equipment								(Rupees in crore)
							As at March 31, 2021	As at March 31, 2020
Carryings amounts of :							00 2	7 .
Freehold land							07.1 55 8	848
Building							25.73	27.
Plant and machinery							0.00	
Office equipments							0.43	
Vehicles							0.11	0.13
Furniture and fixtures							0.01	0
Computers						1 11	42.53	44.50
	Freehold land	Building	Plant and	Office	Vehicles	Furniture and fixtures	Computers	Total
	Freehold land	Building	Plant and machinery	Office equipments	Vehicles	Furniture and fixtures	Computers	Total
<u>Deemed cost</u> As at Anril 1, 2019	7.90	8.89	36.25	0.04	0.88	0.17	0.02	54.15
Additions	x	0.22	0.43	a		a	0.01	0.66
Sales during the year		(/0.0)	36 21	0.04	0.88	0.17	0.03	54.37
Balance at March 31, 2020	06.1	0.30	1.45		3	×	0.01	1.76
Addicions	27 (M		(0.37)	516	,	34	x	(0)
balance at March 31, 2021	7.90	9.34	37.39	0.04	0.88	0.17	0.04	55.
Accumulated depreciation As at April 1, 2019		0.13	5.97	0.02	0.27	0.02	0.01	<b>6.42</b>
Elimination on disposal of assets	a	a .	(0.24)	301 - 2	00.0	200	0.01	<u>o</u> m
Depreciation expense	K2	0.43	3.14	0.02	0.36	0.04	0.02	6
Balance at March 31, 2020	6.0		(0.15)				×	0)
Elimination on disposal of assets	1.24	0.45	2.94		0.09	0.02	0.01	3.51
Belance at March 31, 2021		1.01	11.66	0.02	0.45	0.06	0.03	13.
Net carrying value		8.48	27.44	0.02	0.52	0.13	0.01	44.50
Balance at Marcn 31, 2020				000	07.0	0 11	0.01	42.

Note : (1) Property, plant and equipment as detailed in note 2 have been pledged as security for term loans taken as at March 31, 2021. See note 14 and 17 for loans taken against which these assets are pledged.





## SHRI LAKSHMI METAL UDYOG LIMITED

Notes to the financial statements for the year ended March 31, 2021

## 2(b) Capital work in progress

		Rupees in crore)
Particulars	Plant & machinery	Total
As at April 1, 2019	0.16	0.16
Add : Additions during the year	1.05	1.05
Less : Transfer to property, plant and equipment (see note 2(a))	(0.43)	(0.43)
Closing balance as at March 31, 2020	0.78	0.78
Add : Additions during the year	1.02	1.02
Less : Transfer to property, plant and equipment (see note 2(a))	(1.45)	(1.45
Closing balance as at March 31, 2021	0.35	0.35

#### а Investment (Non-current)

		(Rupees in crore)
Particulars	As at March 31, 2021	As at March 31, 2020
Investment in subsidiary - (quoted, fully paid) :		
16,970,000 equity shares of Rupees 10 each fully paid up in Apollo Tricoat Tubes Limited (March 31, 2020 : 15,460,000 equity shares) - (see note below)	252.38	206.18
Total	252.38	206.18
Market value of quoted Investment	2,036.40	420.98

### Note :

(i)

The Company holds 55.82% (March 31, 2020 : 50.86%) equity shares of Apollo Tricoat Tubes Limited ('ATTL'), a Company engaged in the business of manufacturing of steel pipes.

In previous year, the Board of Directors of Api Apollo Tubes Limited (the Holding Company) in their meeting held on October 18, 2018 considered and approved the acquisition / investment by Shri Lakshmi Metal Udyog Limited ('SLMUL'), by way of entering into a Share Purchase Agreement ('Agreement') for the acquisition of 8,030,030 Equity Shares and Options attached to 4,300,000 Warrants of Apollo Tricoat Tubes Limited ('Target Entity', unrelated party). Investment by SLMU in Target Entity was approved by Shareholders via Special resoluation dated October 18, 2018,

Pursuant to the said Agreement, SLMUL made an open offer, which got completed on February 1, 2019 and SLMUL became promoter of Target Entity in compliance with the provisions of Regulation 3(1) and Regulation 4 of SEBI (Substantial Acquisition of Shares and Takeovers) Regulations, 2011. During the offer period, SLMUL acquired 1,325,000 Equity Shares from open market and 1,536,209 Equity Shares were tendered under open offer, aggregating to 2,861,209 Equity Shares, representing 10.33 % of the paid up share capital of Apollo Tricoat Tubes Limited as on March 31, 2019

During the quarter ended June 30, 2019, SLMUL, under the above Share purchase agreement completed the acquisition of 8,030,030 Equity Shares and Options attached to 4,300,000 Warrants of Apollo Tricoat Tubes Limited. Further the warrants were converted into equity shares. On completion and transfer of shares on June 17, 2019, SLMUL, held 15,191,239 equity shares representing 50.56% of paid up share capital of the target entity. Accordingly, Target Entity became a subsidiary of SLMUL with effect from June 17, 2019.

Subsequently, SLMUL further acquired 268,761 equity shares and held 15,460,000 equty shares representing 50.86% of paid up share capital of Apollo Tricoat Tubes Limited as at March 31, 2020.

In current year, SLMUL further acquired 1,510,000 equity shares and as at year end March 31, 2021, SLMUL holds 16,970,000 equity shares representing 55.82% of paid up share capital of Apollo Tricoat Tubes Limited.

#### 4 Other financial assets (Non-current)

(Unsecured, considered good)

			(Rupees in crore)
	Particulars	As at March 31, 2021	As at March 31, 2020
(a)	Security deposit	0.72	0.72
	Total	0.72	0.72
5	Non-current tax assets (net)		(Rupees in crore)
	Particulars	As at March 31, 2021	As at March 31, 2020
(a)	Advance income tax (net of Provision of tax for Rupees 14.98 crore, March 31, 2020 : Rupees 14.98 crore)	0.12	0.12
	Total	0.12	0.12
6	Other non current assets (Unsecured, considered good)		
	Particulars	As at March 31, 2021	(Rupees In crore) As at March 31, 2020

(a) Capital advances

Payment under protest (see note below) (b) (i) Income tax

## Total

## Note :

The Company has reviewed all its pending litigations and proceedings and has adequately provided for where provisions are required and disclosed as contingent liabilities where applicable, in its financial statements. The Company does not expect the outcome of these proceedings to have a materially effect on its financial statements.

0.01

0.30

0.31

0.82

0.30

1.12

#### Inventories 7

			(Rupees in crore)
	Particulars	As at March 31, 2021	As at March 31, 2020
(a) (b) (c) (d) (e)	Raw materials (including stock lying with third party) Work in progress (including stock in transit) Finished goods (including stock in transit) Stores and sparss Rejection and scrab Chartered Total	5.05 21.28 10.01 1.06 1.95 39.35	6.86 15.81 10.26 1.18 0.92 <b>35.03</b>
	155		

## Notes :

(i) Cost of inventory (including stores & spares) recognised as expense during the year amounted to Rupees 611.96 crore (March 31, 2020 : Rupees 564.59 crore).

	(Rupees in crore)
As at March 31, 2021	As at March 31, 2020
0.23	
5.44	0.20
1.90	×
0.45	5.04
	March 31, 2021 0.23 5.44 1.90

(iv) The Company has created a provision for slow moving inventory of stores & spares of Rupees 0.02 crores (March 31, 2020 : Rupees 0.02 crores).

(v) The mode of valuation of inventories has been stated in note 1(iii)(k) of significant accounting policies.

(vi) Inventories have been pledged as security towards Company's borrowings from banks.

## 8 Trade receivables (Current) (Unsecured)

	(onsecurea)		(Rupees in crore)
	Particulars	As at March 31, 2021	As at March 31, 2020
(a)	Considered good () Related parties	18.50	25.89
	(ii) Other than related parties	6.47	66.40
	Total	24.97	92.29

The average credit period on sale of goods is 0-60 days. No interest is charged on the trade receivables for the amount overdue above the credit period. There are no customers who represent more than 10% of the total balance of trade receivables except as follows :-

	(Rupees in crore)
Particulars	As at March 31, 2021
Customer C	18.24
Customer A	3.27
	21.51
% of total trade receivables	86.14%
	(Rupees in crore)
Particulars	As at March 31, 2020
Customer A	28.97
Customer B	16.82
Customer C	9.07
	54.86
% of total trade receivables	59.44%

## (1) Ageing of trade receivables and credit risk arising there from is as below :

		4	(Rupees In crore)
		As at March 31, 2021	
Particulars	Gross credit risk	Allowance for credit losses	Net credit risk
Amounts not yet due	24.97	(*)	24.97
0-90 days overdue	1		*
91-180 days overdue	(a)	(e)	8
181-270 days overdue	(m)	36	
271-365 days overdue			
More than 365 days overdue		6	
	24.97		24.97

			(Rupees In crore)
		As at March 31, 2020	)
Particulars	Gross credit risk	Allowance for credit losses	Net credit risk
Amounts not yet due	74.13		74.13
0-90 days overdue	18.15	÷	18.15
91-180 days overdue	-	×	÷
181-270 days overdue	0.01	8	0.01
271-365 days overdue	<u>2</u> 8	÷	
More than 365 days overdue			
	92.29		92.29

## (2) Ageing wise % of expected credit loss

		(Rupees in crore)
Particulars	As at March 31, 2021	As at March 31, 2020
Amounts not yet due		
0-90 days overdue skins		( <b>a</b> )
91-180 days overdue	2	120
181-270 days overdue		343
271-365 days/overdue	34	Se
More than 365 days overhatered	100 %	100
		METAN
Trade receivables have been pledged as security towards Company's borrowings from banks.	1	Star CE
Note:	(3	2/ 1
There are no outstanding debts due from directors or other officers of the Company.	<	( DALHI )
	-	-
	1	

÷

	As at	(Rupees In crore) As at
Particulars	March 31, 2021	March 31, 2020
Cash on hand	0.02	0.02
Balances with banks		
- in current accounts	0.03	0.21
- in cash credit accounts (see note 17 for security details)	1.23	
Total	1.28	0.23
Loans (Current) (Unsecured, considered good)		
		(Rupees in crore)
Particulars	As at March 31, 2021	As at March 31, 2020
Loans to employees	0.03	0.02
Total	0.03	0.02
Other financial assets (Current)		
(Unsecured, considered good)		(Rupees in crore)
Particulars	As at March 31, 2021	As at March 31, 2020
Other claim receivable	0.49	4.99
Total	0.49	4.99
Other current assets (Unsecured, considered good)		
		(Rupees in crore)
Particulars	As at	As at
	March 31, 2021	March 31, 2020
Advance to suppliers	3.28	0.98
Prepaid expenses	0.03	0.11
Total	3.31	1.09
Chartered Accountants	TAKEN	MI METAL UD TOG

		As at March 31, 2021		As at March 31, 2020	(Kupees III civie, except outer wise succe) As at March 31, 2020
	Particulars	Number of Shares	Amount	Number of Shares	Amount
13	Equity				
13(a)	Equity share capital				
(i)	<u>Authorised capital</u> Equity shares of Rupees 10 each with voting rights	70,00,000 <b>70,00,000</b>	7.00	70,00,000 70,00,000	7.00
(ii)	<u>Issued capital</u> Equity shares of Rupees 10 each with voting rights	58,95,000 <b>58,95,000</b>	5.90 5.90	58,95,000 58,95,000	5.90
	<u>Subscribed and fully paid up capital</u> Equity shares of Rupees 10 each with voting rights	58,95,000 58,95,000	5.90 <b>5.90</b>	58,95,000 <b>58,95,000</b>	5.90 5.90
(1)	Reconciliation of the number of shares and amount outstanding as at March 31, 203	as at March 31, 2021 and March 31, 2020			
,	Particulars	Number of shares As at March 31, 2021 March	f shares As at March 31, 2020	Amount As at March 31, 2021 M	unt As at March 31, 2020
	Equity share capital Outstanding at the beginning of the year	58,95,000	58,95,000	5.90 States in crock in the second se	5.90
	Add: Issued during the year Outstanding at the end of the year	58,95,000	58,95,000	2.90	5.90
(2)	Rights, Preferences and restrictions attached to equity shares				of Directo
	The Company has one class of equity shares having a par value of Rupees 10 each. Each shareholder is eligible for one vote per share held. The dividend proposed by the board of Directors is subject to the approval of the shareholders in the Annual General Meeting. In the event of liquidation, the equity shareholders are eligible to receive the remaining assets of the Company after distribution of all preferential amounts, in proportion to their shareholding.	nareholder is eligible for on of liquidation, the equity sh	e vote per share held. T areholders are eligible t	The dividend proposed by to receive the remaining a	the board of Directo assets of the Compai
(3)	Details of shares held by the holding Company :			Number of shares	f shares
	Particulars			As at March 31, 2021	As at March 31, 2020
	APL Apollo Tubes Limited*			58,95,000	58,95,000
(4)	Details of shares held by each shareholder holding more than 5% shares :-				1.3
11		As at March 31, 2021	at l, 2021	As at March 31, 2020	at 1, 2020
. el	Name of shareholder	Number of shares held	% holding	Number of shares held	% holding
SLI	Equity shares with voting rights APL Apollo Tubes Limited*	58,95,000	100%	58,95,000	100%

\* Out of total 5,895,000 equity shares, 5,894,994 equity shares are held by APL Apollo TUDES LIMITED (for notaning Company) and reinfaming o s Gupta, Mr. Sameer Gupta, Mrs. Neera Gupta, Mrs. Vandana Gupta & Mrs. Meenakshi Gupta (each holding 1 share) as nominee/representatives.

Securities premium General reserve Retained earnings Total	As at	As at
Securities premium General reserve Retained earnings <b>Total</b>	March 31, 2021	March 31, 2020
General reserve Retained earnings Total	7.40	7.40
denteral reserve Retained earnings Total	13.95	13,95
Total	188.61	142.32
	209.96	163.67
	≜c at	As at
	March 31, 2021	March 31, 2020
	(Rupees in crore)	(Rupees in crore)
(1) Security premium		1
	7.40	7.40
Addi Additions	÷	10
Balance at the end of the year	7.40	7.40
(2) General reserve		
	13.95	2.85
Add: Transferred from items of other comprehensive income		11.10
Balance at the end of the year	13.95	13.95
	142.32	97.41
Balance at the beginning of the year	06 97	44.98
Add: Total comprehensive income for the year		(0.07)
Less: lax on dividend paid	100 61	147 27
Balance at the end of the year	10.001	
(4) Items of other comprehensive income		
Balance at the beginning of the year	đ i	8.90
Add: Equity instruments through other comprehensive income (see note 3)	×	2.20
Less: Transfer to general reserve		(01.11)
Balance at the end of the year	3	*
	300.00	163 67
Total	04:607	10:004

(i) Securities premium : Securities premium is used to record the premium on issue of shares. The reserve is utilised in accordance with the provisions of the Indian Companies Act, 2013 ("the Companies Act"). (ii) General reserve : The general reserve is used from time to time to transfer profits from retained earnings for appropriation purposes. There is no policy of regular transfer. General reserves represents the free profits of the Company available for distribution. As per the Companies Act, certain amount was required to be transferred to General Reserve every time Company distribute dividend. General reserve is not an item of OCI, items included in the general reserve will not be reclassified to profit or loss.

(iii) Retained earnings : It represents unallocated/un-distributed profits of the Company. The amount that can be distributed as dividend by the Company as dividends to its equity shareholders is determined based on the separate financial statements of the Company and also considering the requirements of the Companies Act, 2013. Thus amount reported above are not distributable in entirety. (iv) Items of other comprehensive income : This represents gain on fair valuation of investments in Apollo Tricoat Tubes Limited ('ATTL') which are carried at fair value through the other comprehensive income. During the previous year, the Company had acquired 50.86% stake in ATTL and on completion of acquisition, the balance was transfered to general reserve.





14	Borrowings (Non-current)				(Rupees in crore)
	Particulars			As at March 31, 2021	As at March 31, 2020
(a)	Term Loan: - From others (i) Secured (see note (i) below)			i	40.00
(q)	Borrowings from APL Apollo Tubes Limited (Unsecured, see note (ii) below)			100.00	75.00
	Total		1 1	100.00	115.00
		As at Marc Non-current borrowings	As at March 31, 2021 urrent Current Maturities of vings non-current borrowings	As at Marc Non-current borrowings	As at March 31, 2020 irrent Current Maturities of vings non-current borrowings
	(i) Term loan from others are as follows: Term Loan facility is secured by first pari passu charge on entire present and future movable and immovable fixed assets of the Company situated at KIADB Industrial Area, Plot No. 9-11, Balagaranahali Village, Atthele, Anekal Taluk, Banglore and second charge on the entire present and future current assets of the Company. Credit facilities are further secured by presonel guarantee of the Mr. Sanjay Gupta and Mr. Vinay Gupta and corporate guarantee of APL Apollo Tubes Limited. The loan outstanding was repayable in 20 quarterly instaiments commencing from May 2020 and ending in February 2025. Applicable rate of interest was 9.50 %. During the current financial year, loan has been fully repaid.	1.	,	40.00	10.00
	(ii) Borrowings from APL Apollo Tubes Limited is as follows : During the year, the Company has taken Rupees 40.00 crores additional unsecured loan from APL Apollo Tubes Limited, the holding Company, repayable in 5 years as and when funds are available with Company. The loan is taken for the purpose of meeting its operational requirements. During the year, loan amount to Rupees 20.00 crore was repaid. Applicable	100.00	у.	75.00	41
	rate of interest is 8.50% (March 31, 2020 : 10.00 %.)	100.00		115.00	10.00
15	Provisions (Non-current)			1	(Rupees in crore)
	Particulars			As at March 31, 2021	March 31, 2020
(a) (b)	Provision for compensated absences Provision for gratuity (see note 34) <b>Total</b>		I II	0.29 0.78 <b>1.07</b>	0.26 0.74 <b>1.00</b>
	Chartered Chartered Chartered				LAKSTAN METAL

16	Deffered Tax Liabilities (net)				
(a)	Component of deferred tax assets and liabilities are :-				(Rupees in crore)
	Particulars			As at March 31, 2021	As at March 31, 2020
(i)	Deferred Tax Liabilities on account of : Property, plant and equipments Total deferred tax liabilities (A)		ŗ	4.75 4.75	5.10 5.10
(ii)	Deferred Tax Assets on account of : Provision for employee benefit expenses Total deferred tax assets (B)			0.27 0.27	0.42 <b>0.42</b>
	Disclosed as Deferred Tax Liabilities (Net - A-B)		1 11	4.48	4.68
( <b>p</b> )	Movement in deferred tax liabilities / asset	As at April 1, 2019	(Profit) / Loss Recognised in profit or loss	Recognised in other comprehensive income	As at March 31, 2020
	Deferred Tax Liabilities (A) Property, plant and equipments Total	7.53 <b>7.53</b>	(2.43) (2.43)	× ,	5.10 <b>5.10</b>
	<b>Deferred Tax Assets (B)</b> Provision for employee benefit expenses Financial Assets (Transaction cost on loans) Total	0.29 0.03 <b>0.32</b>	0.05 (0.03) <b>0.02</b>	0.08	0.42 - <b>0.42</b>
	Deferred tax liabilities (Net - A-B)	7.21	(2.45)	(0.08)	4.68
	Movement in deferred tax liabilities / asset	As at April 1, 2020	(Profit) / Loss Recognised in profit or loss	Recognised in other comprehensive income	As at March 31, 2021
	Deferred Tax Liabilities (A) Property, plant and equipments Total	5.10 <b>5.10</b>	(0.35) (0.35)	r ;	4.75 <b>4.75</b>
	Deferred tax liabilities (Net - A-B)	0.42 0.42 4.68	(0.07) (0.07) (0.28)	(0.08)	0.27 0.27 0.27 0.27 0.27

## SHRI LAKSHMI METAL UDYOG LIMITED

Notes to the financial statements for the year ended March 31, 2021

#### Borrowings (Current) 17

(a)

		(Rupees in crore)
Particulars	As at March 31, 2021	As at March 31, 2020
Loan repayable on demand - From banks (secured)		
(i) Working capital facilities (see note (i) below)		17.28
Total		17.28

## Nature of security:

(i) Working Capital facilities are secured by first parl passu charge on entire present and future current assets and second charge on entire present and future movable and immovable fixed assets of the company situated at KIADB Industrial Area, Plot No. 9-11, Balagaranahalli Village, Attibele, Anekal Taluk, Banglore. Credit facilities are further secured by personel gurantee of the Mr. Sanjay Gupta and Mr. Vinay Gupta and corporate guarantee of APL Apollo Tubes Limited.

#### 18 Trade payables (Current)

			(Rupees in crore)
	Particulars	As at March 31, 2021	As at March 31, 2020
(a)	Total outstanding dues of micro and small enterprises	0.32	0.11
(b)	Total outstanding dues other than micro and small enterprises	36.02	59.95
	Total	36.34	60.06

The amount due to Micro and small enterprises as defined in "The Micro, Small and Medium Enterprises Development act, 2006" has been determined to the extent such parties have been identified on the basis of information available with the Company. The disclosures relating to Micro and Small Enterprises are as below: 10 

		(Rupees in crore
Particulars	As at March 31, 2021	As at March 31, 2020
(i) The principal amount remaining unpaid to supplier as at the end of the year	0.32	0.1
(ii) The interest due thereon remaining unpaid to supplier as at the end of the year	2	(a)
(iii) The amount of interest-due and payable for the period of delay in making payment (which have been paid by beyond the appointed day during the year) but without adding the interest specified under this Act	¥	
(iv) The amount of interest accrued during the year and remaining unpaid at the end of the year	2	
(v) The amount of interest remaining due and payable to suppliers disallowable as deductible expenditure under Income Tax Act, 1961	X	۲

#### 19 Other financial liabilities (Current)

	2		(Rupees in crore)
	Particulars	As at March 31, 2021	As at March 31, 2020
(a)	Current maturities of non-current borrowings (see note 14)		10.00
(b)	Payable on purchase of property, plant and equipment		0.19
(c)	Interest accrued and due on borrowings	2.46	1.85
	Total	2.46	12.04

#### 20 **Other current liabilities**

			(Rupees in crore)
	Particulars	As at March 31, 2021	As at March 31, 2020
(a)	Statutory remittances	3.64	3.51
(b)	Advance from customers	0.57	0,14
	Total	4.21	3.65
(a) (b)	Advance from customers	0.57	

#### 21 **Provisions (Current)**

		(Rupees in crore)
Particulars	As at March 31, 2021	As at March 31, 2020
(a) Provision for compensated absences	0.01	0.10
(b) Provision for gratulty (see note 34)	0.01	0.22
Total	0.02	0.32

22	Current tax liabilties (net)		(Rupees in crore)
	Particulars	As at March 31, 2021	As at March 31, 2020
(a)	Provision for tax (net of advance tax Rupees 68.72 crores, March 31, 2020 Rupees 50.13 crores)	1.40	3.47
		1.40	3.47





#### 23 **Revenue from operations** (Rupees in crore) Year ended March 31, 2020 Year ended Particulars March 31, 2021 Sale of products (see note (i) below) 718.39 666.49 (a) Other operating revenue (see note (ii) below) 13.21 (b) 11.97 730.36 679.70 Total

Notes :

#### (I) Reconciliation of revenue recognised with contract price :

		(Rupees in crore)
Particulars	Year ended	Year ended
	March 31, 2021	March 31, 2020
Contract price	735.83	684.04
Adjustments for:		
Discount & Incentives	(17.44)	(17.55)
Revenue from operations	718.39	666.49
Other operating revenue comprises		
Sale of scrap	11.97	13.21
Total	11.97	13.21

#### Other income 24

(ii)

			(Rupees in crore)
	Particulars	Year ended March 31, 2021	Year ended March 31, 2020
(a)	Interest income on fixed deposit	0.05	
(b)	Gain on foreign currency transactions (net)	0.06	8
(c)	Interest Income on others (see note 35)	5	0.95
(d)	Profit on sale of property, plant and equipment (net)		0.04
(e)	Miscellaneous income	-	0.37
	Total	0.11	1.36

#### 25 Cost of material consumed

		(Rupees in crore)
Particulars	Year ended March 31, 2021	Year ended March 31, 2020
Inventories of raw material at the beginning of the year	6.86	30.89
Add: Purchases during the year	553.42	478.20
Less: Inventories of raw material as at the end of the year	5.05	6.86
Total	555.23	502.23

#### 26 **Change in inventorles**

			(Rupees in crore)
	Particulars	Year ended March 31, 2021	Year ended March 31, 2020
	Inventories at the end of the year:		
(a)	Finlshed goods	10.01	10.26
(b)	Work in progress	21.28	15.81
(c)	Rejection and scrap	1.95	0.92
		33.24	26.99
	Inventories at the beginning of the year:		
(a)	Finished goods	10.26	5.21
(b)	Work in progress	15.81	3.35
(c)	Rejection and scrap	0.92	0.79
		26.99	9.35
	Total	(6.25)	(17.64)

#### **Employee benefits expense** 27

			(Rupees in crore)
	Particulars	Year ended March 31, 2021	Year ended March 31, 2020
(a)	Salarles and wages	6.23	7.33
(b)	Contribution to provident fund (see note 34)	0.32	0.31
(c)	Gratulty expense (see note 34)	0.18	0.17
(d)	Share-based payments to employees (see note (31(b))	0.02	0.07
(e)	Staff welfare expenses	0.16	0.17
	Total	6.91	7.42

During the year, the Company recognised an amount of Rupees NII (Year ended March 31, 2020 Rupees 1.72 crore) as remuneration to key managerial personnel. The details of such remuneration Is as below :

1.42

0.20 0.10

1.72



#### 28 Finance costs

			(Rupees in crore)
	Particulars	Year ended March 31, 2021	Year ended March 31, 2020
(a)	Interest expense on:		
	(I) working capital facilities	0.91	4.03
	(ii) borrowings from related party	10.96	11.66
	(iii) delayed payment of income tax	0.13	0.16
(b)	Other borrowing cost	0.29	0.30
	Total	12.29	16.15

#### 29 Other expenses

		(Rupees in crore)
Particulars	Year ended March 31, 2021	Year ended March 31, 2020
Consumption of stores and spare parts	5.78	7.12
Power and fuel	11.25	12.53
Security charges	0.11	0.12
Repair and maintenance:		
(I) Building	0.07	0.01
(il) Plant and machinery	0.26	0.33
(iii) Others	0.01	-
Rates and taxes	0.07	0.22
Travelling and conveyance	0.04	0.12
Legal and professional charges (see note (I) below)	0.37	0.38
Loss on sale of property, plant and equipment (net)	0.15	-
Freight outward	15.63	11.55
Provision for slow moving inventory of stores and spares	0.02	0.02
Advertisement and sales promotion		1.90
Corporate Social Responsibility	1.05	-
Insurance	0.04	0.03
Management Support Services (see note 31(a))	4.11	5.90
Miscellaneous expenses	0.45	0.38
	39.41	40.61
Less : Allocation of common expenses (see note 31(a))	×	(1.75)
Total	39.41	38.86

## Note :-

a)

b

Legal & professional charges include auditor's remuneration (excluding indirect taxes) as follows (i)

(a) To statutory auditors	0.45	0.40
For audit	0.15	0.18
For other services		0.02
Total	0.15	0.20
(b) To cost auditors for cost audit	0.01	0.01
Total	0.01	0.01

#### Corporate social responsibility 30

As per Section 135 of the Companies Act, 2013, a company, meeting the applicability threshold, needs to spend at least 2% of its average net profit for the immediately preceding three financial years on corporate social responsibility (CSR) activities. A CSR committee has been formed by the Company as per the Act. The funds were primarily allocated to a corpus and utilized through the year on these activities which were specified in schedule VII of the Companies Act,2013:

Particulars			(Rupees in crore) Year ended
			March 31, 2021
Amount required to be spent as per section 135 of Companies Act, 2013			1.05
Particulars	In Cash	Yet to be paid in cash	Total
Amount spent during the year out of the above :			
1) Construction / acquisition of any asset			
<ol><li>On purposes other than(1) above</li></ol>	0.55	0.50	1.05
	0.55	0.50	1.05
Consequent to the Companies (Corporate Social Responsibility Policy) Amended Rules, 20 has deposited amount of Rupees 0.50 crore to a separate bank account.	021 ("the rules"), the	Company has subsequer	nt to balance sheet dat
Particulars			Year ended March 31, 2020
Amount required to be spent as per section 135 of Companies Act, 2013			1.07

Particulars	In Cash	Yet to be paid in cash	Total
b) Amount spent during the year out of the above : 1) Construction / acquisition of any asset 2) On nurpose other than(1) above Chartered Accountants		- Taller	METAL ED

## 31 Allocation of common expenses

- (a) During the year, the parent Company / Company has charged back the common expenses incurred by It on behalf of group companies on cost I.e. cost to cost basis. The allocation of common expenses has been carried out on the basis of turnover of respective companies, as per latest financial statements / results.
- (b) The employees of the Company covered under APL Apollo Tubes Limited (Holding Company) "Employee Stock Option Scheme 2015" (ESOS 2015) are granted an option to purchase shares of holding Company in accordance with the terms and conditions of the scheme as approved by shareholders from time to time. Each Option entitles the holder thereof to apply for and be allotted One Ordinary Shares of holding Company of Rupees 2.00 each after giving effect of share split upon payment of the exercise price during the exercise period.

The Options have been granted at the 'market price' as defined from time to time under the erstwhile Securities and Exchange Board of India (Employee Stock Option Scheme and Employee Stock Purchase Scheme) Guidelines, 1999 and Securities and Exchange Board of India (Share Based Employee Benefits) Regulations, 2014. The fair value of the options granted is determined using the Black Scholes Option Pricing model at the grant date.

The scheme has been recognized as equity settled share based payment scheme in accordance with Ind AS 102 - Share Based Payment. The fair value of options granted is recognized as employee benefits expense, net of reimbursements, if any. The total cost recognized during the year ended March 31, 2021 amounted to Rupees 0.02 crore (March 31, 2020 : Rupees 0.07 crore). The Company consider these amounts as not material and accordingly has not provided for the disclosures. (See note 27(d))





## 32 Earnings per Equity share

The following table reflects the profit and shares data used in the computation of basic and diluted earnings per share.

(	Rupees in crore, unle	ss otherwise stated)
Particulars	Year ended March 31, 2021	Year ended March 31, 2020
Profit for the year attributable to the owners of the Company used in calculating basic and diluted earnings per share	46.05	45.23
Weighted average number of equity shares used as the denominator in calculating basic and diluted earnings per share	58,95,000	58,95,000
<ul><li>(a) Basic earnings per share in Rupees</li><li>(b) Diluted earnings per share in Rupees</li></ul>	78.12 78.12	76.72 76.72

## 33 Contingent liabilities and commitments (to the extent not provided for)

			(Rupees in crore)	
	Particulars	As at	As at	
		March 31, 2021	March 31, 2020	
a)	Contingent liabilities (for pending litigations)			
L)	Disputed claims/levies in respect of income tax	2.28	1.51	
2)	Contribution to provident fund under the Employees Provident Fund & Miscellaneous provisions Act, 1952 (see note (i) below)	5	ā.	
	Total	2.28	1.51	

(i) Based upon the legal opinion obtained by the management, there are various interpretation issues and thus management is in the process of evaluating the impact of the recent Supreme Court Judgement in relation to non-exclusion of certain allowances from the definition of "basic wages" of the relevant employees for the purpose of determining contribution to provident fund under the Employees Provident Fund & Miscellaneous provisions Act, 1952. Pending issuance of guidelines by the regulatory authorities on the application of this ruling, the impact on the Company, if any, can not be ascertained.

(ii) The Company has reviewed all its pending litigations and proceedings and has adequately provided for where provisions are required and disclosed as contingent liabilities where applicable, in its financial statements. The Company does not expect the outcome of these proceedings to have a materially effect on its financial statements.

2.80

0.03

## (b) Commitments

(1) Estimated amount of contracts remaining to be executed on capital account and not provided for

- Property, plant and equipment (net of capital advance)

(2) The Company has other commitments, for purchase orders which are issued after considering requirements per operating cycle for purchase of services. The Company does not have any long term commitments or material non-cancellable contractual commitments/ contracts, including derivative contracts for which there were any material foreseeable losses.

(c) There were no amounts which were required to be transferred to the Investor Education and Protection Fund by the Company.

## 34 Employee benefits obligations

			(Rupees in crore)		
Particulars	As at March 31, 2021				
	Current	Non-current	Total		
Gratuity					
Present value of obligation	0.01	0.78	0.79		
Total employee benefit obligations	0.01	0.78	0.79		
			(Rupees in crore)		
Particulars					
Particulars	Current A	s at March 31, 2020 Non-current	(Rupees in crore		
	A.	s at March 31, 2020	(Rupees in crore		

## (a) Defined benefit plans

a) Gratulty

Ð

0

Chartered Accountants

The Company has an unfunded defined benefit gratuity plan. The gratuity scheme provides for lump sum payment to vested employees at retirement/death while in employment or on termination of employment of an amount equivalent to 15 days salary payable for each completed year of service or part thereof in excess of 6 months subject to a limit of Rupees 0.20 crores. Vesting occurs upon completion of 5 years of service.

## (b) Defined contribution plans

The Company makes Provident Fund contributions which are defined contribution plans, for qualifying employees. Under the schemes, the Company Is required to contribute a specified percentage of the payroll costs to fund the benefits. The Company recognised Rupees (1932, cores (Year ended March 31, 2020 Rupees 0.31 crores) for Provident Fund contributions in the statement of profit and loss) The contributions payable to these plans by the Company are at rates specified in the rules of the schemes. The obligation of the Company is limited to the amount contributed and It has no further contractual nor any constructive obligation.

166

## (c) Movement of defined benefit obligation :

The amounts recognised in the balance sheet and the movements in the net defined benefit obligation over the year are as follows :

	(Rupees in crore)
Particulars	Gratulty
Opening balance as at April 1, 2019	0.51
Current service cost	0.13
Interest expense/(Income)	0.04
Total amount recognised in profit or loss	0.17
Remeasurements	
effect of change in financial assumptions	0.21
effect of experience adjustments	0.12
Total amount recognised in other comprehensive income	0.33
Employer contributions : Benefit payments	(0.05)
Balance as at March 31, 2020	0.96
Balance as at March 31, 2020	0.96
Current service cost	0.11
Interest expense/(income)	0.07
Total amount recognised in profit or loss	0.18
Remeasurements	
Loss due to experience	(0.28)
Loss due to change in financial assumptions	(0.04
Total amount recognised in other comprehensive income	(0.32)
Employer contributions : Benefit payments	(0.03
Balance as at March 31, 2021	0.79

## - /

Post-Employment benefits

The significant actuarial assumptions were as follows:

Particulars	Year ended March 31, 2021	Year ended March 31, 2020
Discount rate	7.09%	6.77%
Salary growth rate	8.00%	8.00%
Retirement age	60 Years	60 Years
Mortality	Indian Assured Lives Mortality 2012-14	Indian Assured Lives Mortality 2012-14
Attrition Rate 18 to 30 years 30 to 45 years Above 45 years	3.00% 2.00% 1.00%	3.00% 2.00% 1.00%

## Notes :

(d)

(1) The discount rate is based on the prevailing market yield of Indian Government Securities as at balance sheet date for the estimated term of obligation.

(2) The estimate of future salary increase considered in acturial valuation takes into account Inflation, seniority, promotion and other relevant factors such as supply and demand in the employment market.

## (e) Sensitivity analysis

The sensitivity of the defined benefit obligation to changes in the weighted principal assumptions is:

		(Rupees in crore)	
	Increase	rease by 1%	
Particulars	Year ended March 31, 2021 M	Year ended March 31, 2020	
Gratulty			
Discount rate (increase by 1%)	(0.11)	(0.11)	
Salary growth rate (increase by 1%)	0.13	0.14	
	Decreas	e by 1%	
Particulars	Year ended March 31, 2021	Year ended March 31, 2020	
Gratulty			
Discount rate (decrease by 1%)	0.14	0.14	
Salary growth rate (decrease by 1%)	(0.11)	(0.11)	

The above sensitivity analyses are based on a change in an assumption while holding all other assumptions constant. In practice, this is unlikely to occur, and changes in some of the assumptions may be correlated. When calculating the sensitivity of the defined benefit obligation to significant actuarial assumptions the same method i.e. projected unit credit method has been applied as that used for calculating the defined benefit liability recognised in the balance sheet.

## (f) Risk exposure

The defined benefit obligations have the undermentioned risk exposures :

Interest rate risk : The defined benefit obligation calculated uses a discount rate based on government bonds. If bond yields fall, the defined benefit obligation will tend to increase.

Salary Inflation risk : Higher than expected increases in salary will increase the defined benefit obligation.

Demographic risk : This is the risk of variability of results due to unsystematic nature of decrements that include mortality, withdrawal, disability and retirement. The effect of these decrements on the defined benefit obligation is not straight forward and depends upon the combination of salary increase, discount rate and vesting criteria.

## (g) Defined benefit liability and employer contributions

The weighted average duration of the defined benefit obligation is 16.95 years (Year ended March 31, 2020 17.20 years). The expected maturity analysis of undiscounted gratuity is as follows:

				Rupees in crore)
Particulars		N METAL	Year ended March 31, 2021	Year ended March 31, 2020
Less than a year		18/1 01	0.02	0.22
Between 1 - 1 years		19/ 1	0.02	0.01
Between 2 - 3 years 0 / or a taxed		S IH BA	0.08	0.02
Between 3 - 4 years - Chartered		AL DUN IN	0.03	0.09
Between 4 - 5 years Accountants / 60 //		1-1 15	0.03	0.04
Beyond 5 years		12 .01	0.40	0.41
Total		18	0.58	0.79
9 * 8	167	*		

#### 35 **Related party transactions**

	NUMPERATE STREET AND	
(a)	Details of related partles:	Name of related partles
	(i) Holding Company	APL Apollo Tubes Limited
	(ii) Fellow Subsidlaries	Apollo Metalex Private Limited Blue Ocean Projects Private Limited APL Apollo Building Products Private Limited APL Apollo Tubes FZE
	(iii) Subsidiary	Apollo Tricoat Tubes Limited w.e.f June 17, 2019
	(iv) Key Management Personnel (KMP) (with whom transactions have taken place during the year)	Mr. Saniav Guota (Director) Mr. Vinay Gupta (Director) Mr. Rahul Gupta (Son of Mr. Sanjay Gupta) Mr. Romi Sehgal (Whole Time Director) (w.e.f July 1, 2018 and till February 1, 2020) Mr. Romi Sehgal (Non Executive Director) (w.e.f February 1, 2020)
	(v) Enterprises significantly influenced by KMP and their relatives (with whom transactions have taken place during the year)	Apollo Tricoat Tubes Limited (till June 16, 2019) APL Infrastructure Private Limited Apolio Pipes Limited

(b)

Details of related party transactions during the year ended March 31, 2021 and balances outstanding as at March 31, 2021:

Particulars	Holding Company	Fellow Subsidiaries	Subsidiaries	Enterprises significantly Influenced by KMP and their relatives	Key Managerial Personnel and their Relatives	(Rupees In crore) Total
urchase of raw material & stock in trade (net of PL Apollo Tubes Limited	f discounts) 48.91					48.91
	(34.58)	(-)	(-)	(-)	(-)	(34.58)
Apollo Metalex Private Limited	(-)	0.15 (1.22)	(-)	(-)	(-)	0.15 (1.22)
Apollo Tricoat Tubes Limited	(-)	(-)	55.34 (16.33)	(3.27)	(-)	55.34 (19.60)
	48.91 (34.58)	0.15 (1.22)	55.34 (16.33)	(3.27)	(-)	104.40 (55.40)
Job work expense Apollo Tricoat Tubes Limited	143	÷	20.11		125	20.11
	(-)	(-)	(3.66) 20.11	(-)	(-)	(3.66)
	(-)	(-)	(3.66)	(-)	(-)	(3.66)
Sale of goods (net of discounts) APL Apollo Tubes Limited	143.68	~		(*)	-	143.68
	(50.93)	(-)	(-)	(-)	(-)	(50.93)
Apollo Tricoat Tubes Limited	(-)	(-)	7.99 (54.97)	(21.39)	(-)	7.99 (76.36)
	143.68 (50.93)	- (-)	7.99 (54.97)	(21.39)	- (-)	151.67 (127.29)
Sale of property, plant and equipment						
Apollo Tricoat Tubes Limited	- (-)	(-)	(0.11)	- (-)	-	(0.11)
		*	9			
	(-)	(-)	(0.11)	(-)	(-)	(0.11)
Sale of scrap (other operating income) APL Apollo Tubes Limited	1.92	12	848	2	2	1.92
	(3.16)	(-)	(-)	(-)	(-)	(3.16
	1.92 (3.16)	(-)	(-)	(-)	- (-)	1.92 (3.16
Purchase of store and spares						
APL Apollo Tubes Limited	0,02	1	1. E.	<u>i</u>	9	0.02
Apollo Tricoat Tubes Limited	(-)	(-)	(-) 0.03	(-)	(-)	(-) 0_03
	(-)	(-)	(-)	(-)	(-)	0-03 (-)
	0.02	- (-)	0.03	(-)	- (-)	0.05 (-)
Allocation of common expense						
APL Apollo Tubes Limited	4.07	-		3	-	4.07
Apollo Tricoat Tubes Limited	(5.90)	(-)	(-) 0.04	(-)	(-)	(5.90 0.04
	(-)	(-)	(-)		(-)	(-)
	4.07 (5.90)	(-)	0.04 (-)	-)	(-)	4.11 (5.90
Expenses incured by Company on behalf of:						
APL Apollo Tubes Limited	10	S#2	×	2	22	18
Apollo Tricoat Tubes Limited	(1.35)	(-)	(-)	(-)	(-)	(1.35
Apollo Metalex Private Limited	(-)	(-)	(0.13)	(-)	(-)	(0.13
	(-)	(0.27)	(-)	(-)	(-)	(0.27
	- (1.35)	(0.27)	(0.13)	- (-)	(-)	(1.75
Employee benefit expense Incured by Company						
APL Apollo Tubes Limited	(0.48)	- (-)	(-)	(-)	- (-)	(0.48
Apollo Tricoat Tubes Limited	340	÷3		(m);		522
Apolio Metalex Private Limited	(-)	(-)	(0.05)	(-)	MI ME	(0.0
Apolio Metalex Private Emilia	(-)	(0.10)	(-)	(-)		(0.10
Chartered Accountants	(0.48)	(0.10)	(0.05)	(-)	ANTIALIS	HI 8 (0.63
100 H 8		168				

Particulars	Holding Company	Fellow Subsidiaries	Subsidiaries	Enterprises significantly influenced by KMP and their relatives	Key Managerial Personnel and their Relatives	Total
Allocation of share based expense						
APL Apollo Tubes Limited	0.02		÷	£.,	2	0.02
	(0.07)	(-)	(-)	(-)	(-)	(0.07)
	0.02	2	-			0.02
	(0.07)	(-)	(-)	(-)	(-)	(0.07)
Salary paid						
Mr. Romi Sehgal			-	-	2	1
	(-)	(-)	(-)	(-)	(1.72)	(1.72)
	=	2	-	(a)	-	
	(-)	(-)	(-)	(-)	(1.72)	(1.72)
Interest Income						
Apollo Tricoat Tubes Limited						
Apolio Aricoat Tabes Elimited	(-)	(-)	(0.77)	(0.18)	(-)	(0.95)
	·	(-)	(0.77)	(0.18)	(-)	(0.95)
	(-)	(-)	(0.77)	(0.18)	(-)	(0.95)
Interest expense						
APL Apollo Tubes Limited	40.00					40.00
APE Apollo Tubes Elitited	10.23		-	-	-	10.23
Apollo Tricoat Tubes Limited	(8.42)	(-)	(-)	(-)	(-)	(8.42)
Apono meose rabes cimited	(-)		(0.10)	(-)	(-)	(0.10)
	10.23		(0.10)			10.23
	(8.42)	(-)	(0.10)	(-)	(-)	(8.52)
Loans received						
APL Apollo Tubes Limited	45.00		·		140	45.00
Ar E Apollo Tabes Elimited	(150.00)	- (-)	(-)	(-)	(-)	(150.00
	45.00					45.00
	(150.00)	(-)	(-)	(-)	(-)	(150.00)
114						
Loans repaid					12	
APL Apolio Tubes Limited	20.00	8				20.00
	(75.00) 20.00	(-)	(-)	(-)	(-)	(75.00 <b>20.00</b>
	(75.00)	(-)	- (-)	: (-)	-) (-)	(75.00
	(,,,,,,,,,,,,,,,,,,,,,,,,,,,,,,,,,,,,,,				.,	
Loan given received back						
Mr. Romi Sehgal*	-	-		-	E3	5:
	(-)	(-)	(-)	(-)	(0.27)	(0.27
				3	390 1	253
	(-)	(-)	(-)	(-)	(0.27)	(0.27

\*During the previous year loan of Rs 0.27 crore has been transferred to Apollo Tricoat Tubes Limited

Balances outstanding at the end of the year Trade receivables APL Apollo Tubes Limited					their Relatives	
	18.24	32		-	2	18.24
	(9.07)	(-)	(-)	(-)	(-)	(9.07)
Apollo Tricoat Tubes Limited	3	12	0.26		2 · · · ·	0.26
	(-)	(-)	(16.82)	(-)	(-)	(16.82)
	18.24	*	0.26	~	()#)	18.50
	(9.07)	(-)	(16.82)	(-)	(-)	(25.89)
Loans received from related party						
APL Apollo Tubes Limited	100.00	(m)	÷:			100.00
	(75.00)	(-)	(-)	(-)	(-)	(75.00)
	100.00			2.00		100.00
	(75.00)	(-)	(-)	(-)	(-)	(75.00)
Claim receivables						
APL Apollo Tubes Limited	0.48	-	÷.	-	-	0.48
	(3.37)	(-)	(-)	(-)	(-)	(3.37)
Apollo Tricoat Tubes Limited	*	-	0.01	-		0.01
Apollo Metalex Private Limited	(-)	(-)	(1.15)	(-)	(-)	(1.15)
Apono metalex envate Enriced	(-)	(0.39)	(-)	(-)	(-)	(0.39)
	0.48	-	0.01			0.49
	(3.37)	(0.39)	(1.15)	(-)	(-)	(4.91)
Expenses payable						
APL Apollo Tubes Limited	1.41	1.80	*		(8)	1.41
	(1.06)	(-)	(-)	(-)	(-)	(1.06)
Apollo Tricoat Tubes Limited	(-)	- (-)	0.38	(-)	(-)	0.38
	1.41	- (-)	0.38			1.79
	(1.06)	(-)	(-)	(-)	(-)	(1.06)
Interest payable						
APL Apollo Tubes Limited	2.44	Sec.			(a)	2.44
APL Apollo Tubes Limited	(1.65)	(-)	(-)	(-)	(-)	(1.65)
2000	2.44 (1.65)	- (-)	- (-)	(-)	1-1-	2.44 (1.65)
	(1.05)	(-)	(-)	(-)	ME	TAT (1.05)

(1)

up a source of the Company has also given corporate guarantee for term loan and other credit facilities taken by the Company from banks. (see note 14 and 17 for credit facilities taken by the Company from banks. (see note 14 and 17 for credit facilities taken by the Company from banks. (see note 14 and 17 for credit facilities taken by the Company from banks. (see note 14 and 17 for credit facilities taken by the Company from banks. (see note 14 and 17 for credit facilities taken by the Company from banks. (see note 14 and 17 for credit facilities taken by the Company from banks. (see note 14 and 17 for credit facilities taken by the Company from banks. (see note 14 and 17 for credit facilities taken by the Company from banks.) APL ADD from ba Die

\*

(ii) The terr THE

Amount of experies of previous and compensated absences is taken on actuarial basis. Figures in bracket relates to previous year ended March 31, 2020. (iii)

(iv)

169

## 36 Income tax expense

The reconciliation of estimated income tax to income tax expense is as below :-

		Rupees in crore)
Particulars	Year ended March 31, 2021	Year ended March 31, 2020
Profit before tax as per statement of profit and loss	62.17	57.48
Income tax expenses calculated as per tax rates of Income tax act of 25.168% (March 31, 2020 ; 25,168%)	15.65	14.47
(i) Items not deductible	0.47	(0.27)
(ii) Reversal of deferred tax liabilities as at March 31, 2019 (see note below)	÷.	(2.02)
(iii) Tax related to previous years		0,09
Tax expense as reported	16.12	12.26

Note:

During the previous year, the Company elected to be assessed at lower tax rate of 25.17% (inclusive of surcharge and cess) under section 115BAA of the Income Tax Act, 1961 as introduced by the Taxation Laws (Amendment) Ordinance 2019. The impact of this change is included in deferred tax credit for year ended March 31, 2020. This change has resulted in reversal of deferred tax expense of Rupees 2.02 crores on account of remeasurement of deferred tax liability as at March 31, 2019.

### 37 Fair value measurements

The following tables presents the carrying value and fair value of each category of financial assets and liabilities as at March 31, 2021 and March 31, 2020.

	As a	at March 31, 20	)21	As	at March 31, 20	)20
Particulars	FVTPL	FVTOCI	Amortised cost	FVTPL	FVTOCI	Amortised cost
Financial assets - Non Current						
Security deposit		(a)	0.72	10 C	(m)	0.72
Financial assets - Current						
Loans to employees	- 14 /	12	0.03	-	12	0.02
Trade receivables	.a/	ie:	24.97		(E)	92.29
Cash and cash equivalents	585	25	0.02	<u>.</u>		0.02
Balances with banks			1,26	÷.		0.21
Claim receivable (net of provision)		i É i	0.49			4.99
Total financial assets			27.49	-		98.25
Financial liabilities - Non Current						
Borrowings	1. I I I I I I I I I I I I I I I I I I I	÷.	100.00	22	=	115.00
Financial liabilities -Current						
Borrowings			÷			27.28
Trade payable			36.34	×	÷	60.25
Interest accrued but not due on borrowings	201		2.46	8	<u>.</u>	1.85
Total financial liabilities		-	138,80	0 <u>4</u> 6		204.38

### (a) Fair value hierarchy

This section explains the judgements and estimates made in determining the fair values of the financial instruments that are (a) recognised and measured at fair value and (b) measured at amortised cost and for which fair values are disclosed in the financial statements. To provide an indication about the reliability of the inputs used in determining fair value, the Company has classified its financial instruments into the three levels prescribed under the accounting standard.

Level 1: Level 1 hierarchy includes financial instruments measured using quoted prices. This includes listed equity instruments that have quoted price. The fair value of all equity instruments which are traded In the stock exchanges is valued using the closing price as at the reporting period.

Level 2: The fair value of financial instruments that are not traded in an active market is determined using valuation techniques which maximise the use of observable market data and rely as little as possible on entity-specific estimates. If all significant inputs required to fair value an instrument are observable, the instrument is included in level 2.

Level 3: If one or more of the significant inputs is not based on observable market data, the instrument is included in level 3. This is the case for unlisted equity securities, security deposits included in level 3.

## (b) Assets and liabilities which are measured at amortised cost for which fair values are disclosed

All the financial asset and financial liabilities measured at amortised cost, carrying value is an approximation of their respective fair value.

## 38 Financial risk management objectives

The Company's activities expose it to market risk (including foreign currency risk and interest rate risk, liquidity risk and credit risk.

This note explains the sources of risk which the entity is exposed to and how the entity manages the risk :

The Company's risk management is carried out by a treasury department under policies approved by the Board of Directors, Company Treasury Department identifies, evaluates and hedges financial risks in close co-operation with the Company's operating units. The board provides principles for overall risk management, as well as policies covering specific areas, such as hedging of foreign currency transactions foreign exchange risk.

## (a) Market risk

Market risk is the risk of any loss in future earnings, in realisable fair values or in future cash flows that may result from a change in the price of a financial Instrument. The value of a financial instrument may change as result of changes in interest rates, foreign currency exchange rates, liquidity and other market changes. Future specific market movements can not be normally predicted with reasonable accuracy.

## (i) Foreign currency risk

The Company's functional currency in Indian Rupees (INR). The Company undertakes transactions denominated in the foreign currencies; consequently, exposure to exchange rate fluctuations arise. Volatility in exchange rates affects the Company's the costs of imports, primarily in relation to raw material. The Company is exposed to exchange rate risk under its trade and debt portfolio.

Adverse movements in the exchange rate between the Rupee and any relevant foreign currency result's in the increase in the Company's overall debt positions in Rupee terms without the Company having incurred additional debt and favourable movements in the exchange rates will conversely result inreduction in the Company's receivable in foreign currency. In order to hedge exchange rate risk, the Company has a policy to hedge cash flows up to a specific tenure using forward exchange contracts and options. At any point in time, the Company hedges its estimated foreign currency exposure in respect of forecast sales over the following 6 months. In respect of imports and other payables, the Company hedges its payable as when the exposure arises.





## Details on derivative instruments and unhedged foreign currency exposures

## (1) The year end foreign currency exposures that have not been hedged by a derivative instrument or otherwise are given below:

Currency	As at March 31, 2021	As at March 31, 2020
Advance paid to vendors:		
EURO		86,000
Equivalent amount In Rupees in crore	5	0.71

## (ii) Interest rate risk

Interest rate risk is the risk that the fair value or future cash flows of a financial instrument will fluctuate because of changes in market interest rates. The Company is exposed to interest rate risk because funds are borrowed at both fixed and floating interest rates. Interest rate risk is measured by using the cash flow sensitivity for changes in variable interest rate. The borrowings of the Company are principally denominated in rupees and US dollars with a mix of fixed and floating rates of interest. The Company uses a mix of interest rate sensitive financial instruments to manage the liquidity and fund requirements for its day to day operations like short term loans. The risk is managed by the Company by maintaining an appropriate mix between fixed and floating rate borrowings.

		(Rupees in Crore)
Particulars	As at March 31, 2021	As at March 31, 2020
Variable rate borrowings	2	67.28
Fixed rate borrowings	100.00	75.00
Total borrowings	100.00	142.28

As at the end of the reporting period, the Company had the following variable rate borrowings outstanding:

Particulars	Balance	% of total loans
As at March 31,2021 Bank overdrafts, bank loans, Cash Credit		0%
As at March 31,2020 Bank overdrafts, bank loans, Cash Credit	67.28	47%

## Sensitivity

Profit or loss is sensitive to higher/lower interest expense from borrowings as a result of changes in interest rates.

<u></u>	Impact on pr	(Rupees in crore)
Particulars	Year ended March 31, 2021	
Interest rates – increase by 50 basis points (50 bps)		(0.25)
Interest rates – decrease by 50 basis points (50 bps)	181	0.25

## (b) Credit risk

Credit risk arises when a counter party defaults on contractual obligations resulting in financial loss to the Company.

The Company's trade receivables are generally categories into following categories

Institutional customers
 Dealers

In case of sale to institutional customers certain credit period is allowed. In order to mitigate credit risk, majority of the sales are secured by letter of credit, bank guarantee, post dated cheques, etc.

In case of sale to dealers certain credit period Is allowed. In order to mitigate credit risk, majority of the sales made to dealers are secured by way of post dated cheques (PDC).

Further, the Company has an ongoing credit evaluation process in respect of customers who are allowed credit period.

In general, It is presumed that credit risk has significantly increased since initial recognition if the payments are more than 30 days past due.

In current year ended March 31, 2021, revenues arising from direct sales of goods as disclosed in note 23(a) Includes revenue of approximately Rupees 251.87 crore from customer who contributed more than 10% to the Company's revenue.

In previous year ended March 31, 2020, revenues arising from direct sales of goods as disclosed in note 23(a) includes revenue of approximately Rupees 221.00 crore from customer who contributed more than 10% to the Company's revenue.

## (c) Liquidity risk

The Company has a liquidity risk management framework for managing its short term, medium term and long term sources of funding vis-à-vis short term and long term utilization requirement. This is monitored through a rolling forecast showing the expected net cash flow, likely availability of cash and cash equivalents, and available undrawn borrowing facilities.

## (i) Financing arrangements: The position of undrawn borrowing facilities at the end of reporting period are as follows:

		(Rupees in crore)
Particulars	As at March 31, 2021	As at March 31, 2020
Floating rate borrowings	90.00	72.72
Nature of facility	Working Capital	Working Capital
	90.00	72.72

## (ii) Maturities of financial liabilities

The table below analyses the Company's all non-derivative financial liabilities into relevant maturity based on their contractual maturities.

The amounts disclosed in the table are the contractual undiscounted cash flows.





## Contractual maturities of financial liabilities:

				(Rupees in crore)
Particulars	Not later than 1 year	Between 1 and 5 years	Later than 5 years	Total
As at March 31, 2021				
Borrowings (Interest bearing)	Ξ.	100.00	2	100.00
Trade payable	36.34	14 C	2	36.34
Interest accrued but due on borrowings	2.46		2	2.46
Total non-derivative liabilities	38.80	100.00		138.80
As at March 31, 2020				
Borrowings (Interest bearing)	27.28	115.00	÷	142.28
Payable on purchase of property, plant and equipment	0.19	-	8	0.19
Trade payable	60.06	-		60.06
Interest accrued but due on borrowings	1.85			1.85
Total non-derivative liabilities	89.38	115.00	-	204.38

## 39 Reconciliation of liabilities arising from financing activities

				(Rupees in crore)
Particulars	Opening balance as at April 1, 2019	Net Cash flows	Non-cash changes-foreign exchange movement	As at March 31, 2020
Non-current borrowings		115.00		115.00
Current borrowings	16.33	0.95	2	17.28
Current maturities of non-current borrowings	-	10.00	3	10.00
Total liabilities from financing activities	16.33	125.95		142.28
				(Rupees in crore)
Particulars	As at March 31, 2020	Net Cash flows	Non-cash changes-foreign exchange movement	As at March 31, 2021

Total liabilities from financing activities	142.28	(42.28)		100.00
Current maturities of non-current borrowings	10.00	(10.00)	G.L	
Current borrowings	17.28	(17.28)	- C	-
Non-current borrowings	115.00	(15.00)	(m);	100.00

## 40 Capital Management

## (a) Risk Management

The Company being in a capital intensive industry, its objective is to maintain a strong credit rating healthy capital ratios and establish a capital structure that would maximise the return to stakeholders through optimum mix of debt and equity.

The Company's capital requirement is mainly to fund its capacity expansion, repayment of principal and interest on its borrowings and strategic acquisitions. The principal source of funding of the Company has been, and is expected to continue to be, cash generated from its operations supplemented by funding from bank borrowings and the capital markets. The Company is not subject to any externally imposed capital requirements.

The Company regularly considers other financing and refinancing opportunities to diversify its debt profile, reduce interest cost and elongate the maturity of its debt portfolio, and closely monitors its judicious allocation amongst competing capital expansion projects and strategic acquisitions, to capture market opportunities at minimum risk.

The Company monitors its capital using gearing ratio, which is net debt divided to total equity. Net debt includes, Interest bearing loans and borrowings less cash and cash equivalents, Bank balances other than cash and cash equivalents.

		(Rupees in crore)
Particulars	As at March 31, 2021	As at March 31, 2020
Non current borrowings	100.00	115.00
Current maturities of long term debt	8	10.00
Current borrowings	*	17.28
Less: Cash and cash equivalents	(1.28)	(0.23)
Total debts (net)	98.72	142.05
Total equity	215.86	169.57
Gearing Ratio	0.46	0.84

Equity inludes all capital and reserves of the Company that are managed as capital.

The Board of Directors of Shri Lakshmi Metal Udyog Limited ("Company"), at Its meeting on February 27, 2021, has considered and approved a draft scheme of amalgamation of the Company and Apollo Tricoat Tubes Limited ("Apollo Tricoat ") with APL Apollo Tubes Limited ("APL Apollo"), its ultimate holding Company and their respective shareholders and creditors, as may be modified from time to time ("Scheme"), under Sections 230 to 232 of the Companies Act, 2013. The Scheme is subject to receipt of approvals from the shareholders and creditors of the Company as may be directed by the National Company Law Tribunal, Delhi bench ("NCLT"), stock exchanges and approval of other regulatory or statutory authorities as may be required.



41

For and on behalf of the Board of Directors of SHMI METAL UDYOG LIMITED RI LA

VINAY GI Director DIN : 00005149

SANJAY GUPTA Director DIN : 00233188

Shivan

SHIVAM MAHESHWARI Company Secretary ICSI Membership No. : A38467

Place: New Delhi Date: June 2, 2021



Walker Chandiok & Co LLP 21st Floor, DLF Square Jacaranda Marg, DLF Phase II Gurugram - 122 002 India

T +91 124 462 8099 F +91 124 462 8001

## Independent Auditor's Report

To the Members of Apollo Tricoat Tubes Limited

## Report on the Audit of the Financial Statements

## Opinion

- 1. We have audited the accompanying financial statements of Apollo Tricoat Tubes Limited ('the Company'), which comprise the Balance Sheet as at 31 March 2021, the Statement of Profit and Loss (including Other Comprehensive Income), the Cash Flow Statement and the Statement of Changes in Equity for the year then ended, and a summary of the significant accounting policies and other explanatory information.
- 2. In our opinion and to the best of our information and according to the explanations given to us, the aforesaid financial statements give the information required by the Companies Act, 2013 ('Act') in the manner so required and give a true and fair view in conformity with the accounting principles generally accepted in India including Indian Accounting Standards ('Ind AS') specified under section 133 of the Act, of the state of affairs of the Company as at 31 March 2021, and its profit (including other comprehensive income), its cash flows and the changes in equity for the year ended on that date

## **Basis for Opinion**

3. We conducted our audit in accordance with the Standards on Auditing specified under section 143(10) of the Act. Our responsibilities under those standards are further described in the Auditor's Responsibilities for the Audit of the Financial Statements section of our report. We are independent of the Company in accordance with the Code of Ethics issued by the Institute of Chartered Accountants of India ('ICAI') together with the ethical requirements that are relevant to our audit of the financial statements under the provisions of the Act and the rules thereunder, and we have fulfilled our other ethical responsibilities in accordance with these requirements and the Code of Ethics. We believe that the audit evidence we have obtained is sufficient and appropriate to provide a basis for our opinion.

## **Key Audit Matter**

4. Key audit matters are those matters that, in our professional judgment, were of most significance in our audit of the financial statements of the current period. These matters were addressed in the context of our audit of the financial statements as a whole, and in forming our opinion thereon, and we do not provide a separate opinion on these matters.



Chartered Accountants
Offices in Bengaluru, Chandigarh, Chennai, Gurugram, Hyderabad, Kochi, Kolkata, Mumbai, New Delhi, Noida and Pune
170

Walker Chandiok & Co LLP is registered with limited liability with identification number AAC-2085 and its registered office at L-41 Connaught Circus, New Delhi, 110001, India

Independent Auditor's Report to the Members of Apollo Tricoat Tubes Limited on the Audit of the Financial Statements as at and for the year ended 31 March 2021 (Cont'd)

5. We have determined the matter described below to be the key audit matters to be communicated in our report.

Key audit matter         How our audit addressed the key audit matter           Revenue Recognition         Revenue for the Company consists primarily of sale of steel tubes and GP coils recognized in accordance with the accounting policy described in Note (i) to the accompanying financial statements. Refer Note 28 for details of revenue recognition involves certain key judgments relating to identification of contracts with customers, identification of contracts with customers (such as discounts) and selection of a method to allocate the transaction price to the performance obligations. (such as discounts) and selection of a method to allocate the transaction price to the performance obligation is satisfied i.e., when 'control' of the goods underlying the particular performance obligation is transferred to the customer.         How our audit addressed the key audit matter           Revenue is recognition         In view of the significance of the matter, the following key audit procedures were performed by us:           Performed substantive testing of revenue transactions recorded during the year on a sample basis by verifying the underlying documents, to assess the accuracy of the sale.           Performed substantive testing for samples of revenue transactions recorded during the year on a sample basis of underlying documents, to assess the accuracy of the period in which revenue was recognized.           The Company and its external stakeholders focus on revenue as a key performance measure, which could create an incentive for revenue transactions recorded during the year of the variance analysis of current year revenue with previous year revenue and corroborating the variance considering both qualitative and quantitative factors.           Further, there were considerable audifor efforts involve
<ul> <li>stel tubes and GP coils recognized in accordance with the accounting policy described in Note (i) to the accompanying financial statements. Refer Note 26 for details of revenue recognized during the year.</li> <li>Revenue recognition involves certain key judgments relating to identification of contracts with customers, identification of distinct performance obligations.</li> <li>Tested the design, implementation and operating effectiveness of key internal controls relating to revenue recognition is satisfied i.e., when 'control' of the goods underlying the particular performance obligation is satisfied i.e., when 'control' of the goods underlying the particular performance obligation is transferred to the customer.</li> <li>The Company and its external stakeholders focus on revenue as a key performance measure, which could create an incentive for revenue transactions recorded during the year due to the large volume involved.</li> <li>Purther, there were considerable auditor efforts, when year due to the large volume involved.</li> <li>Purther, there were considerable auditor efforts revenue transactions recorded during the year due to the large volume involved.</li> <li>Circularized balance confirmations (including transactions during the year due to the large volume involved.</li> <li>Assessed that the disclosures made by the management are in accordance with applicable lingian</li> </ul>
accounting standards.

# Information other than the Financial Statements and Auditor's Report thereon

6. The Company's Board of Directors is responsible for the other information. The other information comprises the information included in the Management Discussion and Analysis, Report on Corporate Governance and Director's Report, but does not include the financial statements and our auditor's report thereon. The Management Discussion



# Independent Auditor's Report to the Members of Apollo Tricoat Tubes Limited on the Audit of the Financial Statements as at and for the year ended 31 March 2021 (Cont'd)

and Analysis, Report on Corporate Governance and Director's Report is expected to be made available to us after the date of this auditor's report.

Our opinion on the financial statements does not cover the other information and we will not express any form of assurance conclusion thereon.

In connection with our audit of the financial statements, our responsibility is to read the other information identified above when it becomes available and, in doing so, consider whether the other information is materially inconsistent with the financial statements or our knowledge obtained in the audit or otherwise appears to be materially misstated.

When we read the Annual Report, if we conclude that there is a material misstatement therein, we are required to communicate the matter to those charged with governance.

# Responsibilities of Management and Those Charged with Governance for the Financial Statements

- 7. The accompanying financial statements have been approved by the Company's Board of Directors. The Company's Board of Directors is responsible for the matters stated in section 134(5) of the Act with respect to the preparation of these financial statements that give a true and fair view of the financial position, financial performance including other comprehensive income, changes in equity and cash flows of the Company in accordance with the accounting principles generally accepted in India, including the Ind AS specified under section 133 of the Act. This responsibility also includes maintenance of adequate accounting records in accordance with the provisions of the Act for safeguarding of the assets of the Company and for preventing and detecting frauds and other irregularities; selection and application of appropriate accounting policies; making judgments and estimates that are reasonable and prudent; and design, implementation and maintenance of adequate internal financial controls, that were operating effectively for ensuring the accuracy and completeness of the accounting records, relevant to the preparation and presentation of the financial statements that give a true and fair view and are free from material misstatement, whether due to fraud or error.
- 8. In preparing the financial statements, management is responsible for assessing the Company's ability to continue as a going concern, disclosing, as applicable, matters related to going concern and using the going concern basis of accounting unless management either intends to liquidate the Company or to cease operations, or has no realistic alternative but to do so.
- 9. I hose Board of Directors is also responsible for overseeing the Company's financial reporting process.

# Auditor's Responsibilities for the Audit of the Financial Statements

- 10. Our objectives are to obtain reasonable assurance about whether the financial statements as a whole are free from material misstatement, whether due to fraud or error, and to issue an auditor's report that includes our opinion. Reasonable assurance is a high level of assurance, but is not a guarantee that an audit conducted in accordance with Standards on Auditing will always detect a material misstatement when it exists. Misstatements can arise from fraud or error and are considered material if, individually or in the aggregate, they could reasonably be expected to influence the economic decisions of users taken on the basis of these financial statements.
- 11. As part of an audit in accordance with Standards on Auditing, we exercise professional judgment and maintain professional skepticism throughout the audit. We also:
  - Identify and assess the risks of material misstatement of the financial statements, whether due to fraud or error, design and perform audit procedures responsive to those risks, and obtain audit evidence that is sufficient and appropriate to provide a basis for our opinion. The risk of not detecting a material misstatement resulting from fraud is higher than for one resulting from error, as fraud may involve collusion, forgery, intentional omissions, misrepresentations, or the override of internal control;



Independent Auditor's Report to the Members of Apollo Tricoat Tubes Limited on the Audit of the Financial Statements as at and for the year ended 31 March 2021 (Cont'd)

- Obtain an understanding of internal control relevant to the audit in order to design audit procedures that are
  appropriate in the circumstances. Under section 143(3)(i) of the Act, we are also responsible for expressing our
  opinion on whether the Company has adequate internal financial controls with reference to financial statements
  in place and the operating effectiveness of such controls;
- Evaluate the appropriateness of accounting policies used and the reasonableness of accounting estimates and related disclosures made by management;
- Conclude on the appropriateness of management's use of the going concern basis of accounting and, based on
  the audit evidence obtained, whether a material uncertainty exists related to events or conditions that may cast
  significant doubt on the Company's ability to continue as a going concern. If we conclude that a material
  uncertainty exists, we are required to draw attention in our auditor's report to the related disclosures in the
  financial statements or, if such disclosures are inadequate, to modify our opinion. Our conclusions are based on
  the audit evidence obtained up to the date of our auditor's report. However, future events or conditions may cause
  the Company to cease to continue as a going concern;
- Evaluate the overall presentation, structure and content of the financial statements, including the disclosures, and whether the financial statements represent the underlying transactions and events in a manner that achieves fair presentation;
- 12. We communicate with those charged with governance regarding, among other matters, the planned scope and timing of the audit and significant audit findings, including any significant deficiencies in internal control that we identify during our audit.
- 13. We also provide those charged with governance with a statement that we have complied with relevant ethical requirements regarding independence, and to communicate with them all relationships and other matters that may reasonably be thought to bear on our independence, and where applicable, related safeguards.
- 14. From the matters communicated with those charged with governance, we determine those matters that were of most significance in the audit of the financial statements of the current period and are therefore the key audit matters. We describe these matters in our auditor's report unless law or regulation precludes public disclosure about the matter or when, in extremely rare circumstances, we determine that a matter should not be communicated in our report because the adverse consequences of doing so would reasonably be expected to outweigh the public interest benefits of such communication.

## Other Matter

Chartered Accountants

15. The financial statements of the Company for the year ended 31 March 2020 were audited by the predecessor auditor, VAPS & Company, who have expressed an unmodified opinion on those financial statements vide their audit report dated 30 April 2020.

# Report on Other Legal and Regulatory Requirements

- 16. As required by section 197(16) of the Act, based on our audit, we report that the Company has paid remuneration to its directors during the year in accordance with the provisions of and limits laid down under section 197 read with Schedule V to the Act.
- 17. As required by the Companies (Auditor's Report) Order, 2016 ('the Order') issued by the Central Government of India in terms of section 143(11) of the Act, we give in the Annexure A, a statement on the matters specified in paragraphs 3 and 4 of the Order.



# Independent Auditor's Report to the Members of Apollo Tricoat Tubes Limited on the Audit of the Financial Statements as at and for the year ended 31 March 2021 (Cont'd)

- 18. Further to our comments in Annexure A, as required by section 143(3) of the Act, based on our audit, we report, to the extent applicable, that:
  - a) we have sought and obtained all the information and explanations which to the best of our knowledge and belief were necessary for the purpose of our audit of the accompanying financial statements;
  - b) in our opinion, proper books of account as required by law have been kept by the Company so far as it appears from our examination of those books;
  - c) the financial statements dealt with by this report are in agreement with the books of account;
  - d) in our opinion, the aforesaid financial statements comply with Ind AS specified under section 133 of the Act;
  - e) on the basis of the written representations received from the directors and taken on record by the Board of Directors, none of the directors is disqualified as on 31 March 2021 from being appointed as a director in terms of section 164(2) of the Act;
  - f) we have also audited the internal financial controls with reference to financial statements of the Company as on 31 March 2021 in conjunction with our audit of the financial statements of the Company for the year ended on that date and our report dated 03 May 2021 as per Annexure B expressed unmodified opinion; and
  - g) with respect to the other matters to be included in the Auditor's Report in accordance with rule 11 of the Companies (Audit and Auditors) Rules, 2014 (as amended), in our opinion and to the best of our information and according to the explanations given to us:
    - i. the Company does not have any pending litigation which would impact its financial position as at 31 March 2021;
    - ii. the Company did not have any long-term contracts including derivative contracts for which there were any material foreseeable losses as at 31 March 2021;
    - iii there were no amounts which were required to be transforred to the Investor Education and Protection Fundby the Company during the year ended 31 March 2021; and
    - iv. the disclosure requirements relating to holdings as well as dealings in specified bank notes were applicable for the period from 8 November 2016 to 30 December 2016, which are not relevant to these financial statements. Hence, reporting under this clause is not applicable.

For **Walker Chandiok & Co LLP** Chartered Accountants Firm's Registration No.: 001076N/N500013

NKER

Nas

Neeraj Sharma Partner Membership No.: 502103 UDIN: 21502103AAAAAU8232

Place: New Delhi Date: 03 May 2021

**Chartered Accountants** 



Annexure A to the Independent Auditor's Report of even date to the members of Apollo Tricoat Tubes Limited, on the financial statements for the year ended 31 March 2021

## Annexure A

Based on the audit procedures performed for the purpose of reporting a true and fair view on the financial statements of the Company and taking into consideration the information and explanations given to us and the books of account and other records examined by us in the normal course of audit, and to the best of our knowledge and belief, we report that:

- (i) (a) The Company has maintained proper records showing full particulars, including quantitative details and situation of property, plant and equipment (including right-of-use assets).
  - (b) The Company has a regular program of physical verification of its property, plant and equipment (including right-of-use assets) under which property, plant and equipment (including right-of-use assets) are verified in a phased manner over a period of 2 years, which, in our opinion, is reasonable having regard to the size of the Company and the nature of its assets. In accordance with this program, certain property, plant and equipment (including right-of-use assets) were verified during the year and no material discrepancies were noticed on such verification.
  - (c) The title deeds of all the immovable properties (which are included under the head 'Property, plant and equipment') are held in the name of the Company.
- (ii) In our opinion, the management has conducted physical verification of inventory at reasonable intervals during the year, except for goods-in-transit and stocks lying with third parties. For stocks lying with third parties at the year-end, written confirmations have been obtained by the management. No material discrepancies were noticed on the aforesaid verification.
- (iii) The Company has not granted any loan, secured or unsecured to companies, firms, Limited Liability Partnerships (LLPs) or other parties covered in the register maintained under Section 189 of the Act. Accordingly, the provisions of clauses 3(iii)(a), 3(iii)(b) and 3(iii)(c) of the Order are not applicable.
- (iv) In our opinion, the Company has not entered into any transaction covered under Sections 185 and 186 of the Act. Accordingly, the provisions of clause 3(iv) of the Order are not applicable.
- In our opinion, the Company has not accepted any deposits within the meaning of Sections 73 to 76 of the Act and the Companies (Acceptance of Deposits) Rules, 2014 (as amended). Accordingly, the provisions of clause 3(v) of the Order are not applicable.
- (vi) We have broadly reviewed the books of account maintained by the Company pursuant to the Rules made by the Central Government for the maintenance of cost records under sub-section (1) of Section 148 of the Act in respect of Company's products and are of the opinion that, prima facie, the prescribed accounts and records have been made and maintained. However, we have not made a detailed examination of the cost records with a view to determine whether they are accurate or complete.
- (vii)(a) Undisputed statutory dues including provident fund, employees' state insurance, income-tax, sales-tax, service tax, duty of customs, duty of excise, value added tax, goods and services tax, cess and other material statutory dues, as applicable, have generally been regularly deposited to the appropriate authorities, though there has been a slight delay in a few cases. Further, no undisputed amounts payable in respect thereof were outstanding at the year-end for a period of more than six months from the date they became payable.
  - (b) There are no dues in respect of income-tax, sales-tax, service tax, duty of customs, duty of excise and value added tax and goods and services tax that have not been deposited with the appropriate authorities on account of any dispute.



Chartered Accountants

# Annexure A to the Independent Auditor's Report of even date to the members of Apollo Tricoat Tubes Limited, on the financial statements for the year ended 31 March 2021

- (viii) The Company has not defaulted in repayment of loans or borrowings to any bank or financial institution or government during the year. The Company did not have any outstanding debentures during the year.
- (ix) The Company did not raise moneys by way of initial public offer or further public offer (including debt instruments). In our opinion, the term loans were applied for the purposes for which the loans were obtained.
- (x) No fraud by the Company or on the Company by its officers or employees has been noticed or reported during the period covered by our audit.
- (xi) Managerial remuneration has been paid and provided by the Company in accordance with the requisite approvals mandated by the provisions of Section 197 of the Act read with Schedule V to the Act.
- (xii) In our opinion, the Company is not a Nidhi Company. Accordingly, provisions of clause 3(xii) of the Order are not applicable.
- (xiii) In our opinion all transactions with the related parties are in compliance with Sections 177 and 188 of Act, where applicable, and the requisite details have been disclosed in the financial statements etc., as required by the applicable Ind AS.
- (xiv) During the year, the Company has not made any preferential allotment or private placement of shares or fully or partly convertible debentures.
- (xv) In our opinion, the Company has not entered into any non-cash transactions with the directors or persons connected with them covered under Section 192 of the Act.
- (xvi) The Company is not required to be registered under Section 45-IA of the Reserve Bank of India Act, 1934.

## For Walker Chandiok & Co LLP

Chartered Accountants Firm's Registration No.: 001076N/N500013

KER CHA Neeraj Sharma Partner Membership No.: 502103 COUNTRY UDIN: 21502103AAAAAU8232

Place: New Delhi Date: 03 May 2021

Annexure B to the Independent Auditor's Report of even date to the members of Apollo Tricoat Tubes Limited on the financial statements for the year ended 31 March 2021

## Annexure B

Independent Auditor's Report on the internal financial controls with reference to the financial statements under Clause (i) of Sub-section 3 of Section 143 of the Companies Act, 2013 ('the Act')

1. In conjunction with our audit of the financial statements of Apollo Tricoat Tubes Limited ('the Company') as at and for the year ended 31 March 2021, we have audited the internal financial controls with reference to financial statements of the Company as at that date.

# Responsibilities of Management and Those Charged with Governance for Internal Financial Controls

2. The Company's Board of Directors is responsible for establishing and maintaining internal financial controls based on the internal financial controls with reference to financial statements criteria established by the Company considering the essential components of internal control stated in the Guidance Note on Audit of Internal Financial Controls over Financial Reporting ('the Guidance Note') issued by the Institute of Chartered Accountants of India (the 'ICAI'). These responsibilities include the design, implementation and maintenance of adequate internal financial controls that were operating effectively for ensuring the orderly and efficient conduct of the Company's business, including adherence to the Company's policies, the safeguarding of its assets, the prevention and detection of frauds and errors, the accuracy and completeness of the accounting records, and the timely preparation of reliable financial information, as required under the Act.

# Auditor's Responsibility for the Audit of the Internal Financial Controls with Reference to Financial Statements

- 3. Our responsibility is to express an opinion on the Company's internal financial controls with reference to financial statements based on our audit. We conducted our audit in accordance with the Standards on Auditing issued by the Institute of Chartered Accountants of India ('ICAI') prescribed under Section 143(10) of the Act, to the extent applicable to an audit of internal financial controls with reference to financial statements, and the Guidance Note on Audit of Internal Financial Controls Over Financial Reporting ('the Guidance Note') issued by the ICAI. Those Standards and the Guidance Note require that we comply with ethical requirements and plan and perform the audit to obtain reasonable assurance about whether adequate internal financial controls with reference to financial statements were established and maintained and if such controls operated effectively in all material respects.
- 4. Our audit involves performing procedures to obtain audit evidence about the adequacy of the internal financial controls with reference to financial statements and their operating effectiveness. Our audit of internal financial controls with reference to financial statements includes obtaining an understanding of such internal financial controls, assessing the risk that a material weakness exists, and testing and evaluating the design and operating effectiveness of internal control based on the assessed risk. The procedures selected depend on the auditor's judgement, including the assessment of the risks of material misstatement of the financial statements, whether due to fraud or error.
- 5. We believe that the audit evidence we have obtained is sufficient and appropriate to provide a basis for our audit opinion on the Company's internal financial controls with reference to financial statements.



# Walker Chandiok & Co LLP

Annexure B to the Independent Auditor's Report of even date to the members of Apollo Tricoat Tubes Limited on the financial statements for the year ended 31 March 2021

## Meaning of Internal Financial Controls with Reference to Financial Statements

6. A company's internal financial controls with reference to financial statements is a process designed to provide reasonable assurance regarding the reliability of financial reporting and the preparation of financial statements for external purposes in accordance with generally accepted accounting principles. A company's internal financial controls with reference to financial statements include those policies and procedures that (1) pertain to the maintenance of records that, in reasonable detail, accurately and fairly reflect the transactions and dispositions of the assets of the company; (2) provide reasonable assurance that transactions are recorded as necessary to permit preparation of financial statements in accordance with generally accepted accounting principles, and that receipts and expenditures of the company are being made only in accordance with authorisations of management and directors of the company; and (3) provide reasonable assurance regarding prevention or timely detection of unauthorised acquisition, use, or disposition of the company's assets that could have a material effect on the financial statements.

## Inherent Limitations of Internal Financial Controls with Reference to Financial Statements

7. Because of the inherent limitations of internal financial controls with reference to financial statements, including the possibility of collusion or improper management override of controls, material misstatements due to error or fraud may occur and not be detected. Also, projections of any evaluation of the internal financial controls with reference to financial statements to future periods are subject to the risk that the internal financial controls with reference to financial statements may become inadequate because of changes in conditions, or that the degree of compliance with the policies or procedures may deteriorate.

### Opinion

8. In our opinion, the Company has, in all material respects, adequate internal financial controls with reference to financial statements and such controls were operating effectively as at 31 March 2021, based on the internal financial controls with reference to financial statements criteria established by the Company considering the essential components of internal control stated in the Guidance Note issued by the 'ICAI'.

For Walker Chandiok & Co LLP Chartered Accountants Firm's Registration No.: 001076N/N500013

Neeraj Sharma Partner Membership No.: 502103 UDIN: 21502103AAAAAU8232

Place: New Delhi Date: 03 May 2021

KER CHAN COUNTRY

#### **APOLLO TRICOAT TUBES LIMITED** BALANCE SHEET AS AT MARCH 31, 2021

ount in ₹ lakhs	As al	Noteo	Particulars
As a arch 31, 2020	March 31, 2021	Notab	
			ASSETS
			Non-current assets
28,811.16	32,293.48	2	Property, plant and equipment
136.17	1,238.54		Capital work-in-progress
33,94	21.17	3	Intangible assets
1,363.85	1,346.66	37	Right of use assets
			Financial assets
175.54	175.33	4	(i) Other financial assets
1,072.20	339.85	5	Other non-current assets
31,592.86	35,415.03		Total non-current assets
			Current assets
7,678.77	6,438.75	6	Inventories
			Financial assets
3,794.21	1,162.51	7	(i) Trade receivables
476.14	979.83	8	(ii) Cash and cash equivalents
12.89	4.88	9	(iii) Loans
1.00	39.62	10	(iv) Other financial assets
<u> </u>	1,601.79	11	Other current assets
13,914.68	10,227.38		Total current assets
45,507.54	45,642.41		Total assets
			EQUITY AND LIABILITIES
			Equity
	600 00	12	Equity share capital
608.00	608.00	12	Other equity
19,346.76 19,954.76	29,817.59 30,425.59	- 15	Total equity
		-	Liabilities
			Non-current liabilities
			Financial liabilities
9,820.00	4,898.91	14	(i) Borrowings
3.60	÷.	15	(ii) Lease liabilities
28.37	87.63	16	Provisions
767.11	1,212.48	17	Deferred tax liabilities (net)
1,686.93	2,073.81	18 _	Other non-current liabilities Total non-current liabilities
12,306.01	8,272.83	-	rotar non-current habilities
			<u>Current liabilities</u>
			Financial liabilities
456.48		19	(i) Borrowings (ii)Trade payable
		20	Total outstanding dues of micro and small enterprises
(H)	80.40		-Total outstanding dues of micro and small enterprises
11,243.12	3,309.11		enterprises and small enterprises
5.40	5.71	21	(iii) Lease liabilities
1,160.06	1,510.31	22	(iv) Other financial liabilities
219.84		23	Other current liabilities
9.98	26.10	24	Provisions
151.89	170.08	25	Current tax liabilities (net)
13,246.77	6,943.99		Total current liabilities
45,507.54	45 642 41		Fotal equity and liabilities
45,507.54	45,942.41		
		1-47	See accompanying notes to the financial statements
	1,842.28 26.10 170.08	23 24 25 	Other current liabilities Provisions Current tax liabilities (net) Fotal current liabilities Fotal equity and liabilities

See accompanying notes to the financial statements As per our report of even date attached.


For Walker Chandiok & Co LLP Chartered Accountants Firm Reg. No. 001076N/N500013

Ner

Neeraj Sharma Partner Membership No. 502103



Place : New Delhi Date : May 03, 2021



Rahul Gupta

Managing Director DIN: 07151792

a

Nandlal Bansal Chief Financial Officer

Place : Ghaziabad Date 2 May 03, 2021 Romi Sehgal

Whole Time Director DIN: 03320454



Surbhi Arora Company Secretary

Membership No. A33370

### APOLLO TRICOAT TUBES LIMITED STATEMENT OF PROFIT AND LOSS FOR THE YEAR ENDED MARCH 31, 2021

Amount in ₹ lakhs

Pari	iculars	Notes	Year ended March 31, 2021	Year ended March 31, 2020
I	Revenue from operations	26	1,47,281.05	66,325.06
II	Other income	27	179.64	113.97
III	Total income (I +II)	-	1,47,460.69	66,439.03
IV	Expenses			
	(a) Cost of materials consumed	20	1,08,721.47	51,058,78
	(b) Purchase of stock-in-trade	28	12,286.07	4,910.89
2	(c) Changes in inventories of finished goods, stock-in-trade and rejection and scrap	29	(773.04)	(2,235.70)
•	(d) Employee benefits expense	30	1,904.62	1,211.73
	(e) Finance costs	31	970.28	601.10
	(f) Depreciation and amortisation expense	32	1,652.74	1,012.91
	(g) Other expenses	33	8,773.45	3,955.51
	Total expenses		1,33,535.59	60,515.22
V	Profit before tax (III - IV)		13,925.10	5,923.81
VI	Tax expense:			
	(a) Current tax		3,024.91	977.85
	(b) Deferred tax	17	455.65	719.64
	(c) Adjustment of tax relating to earlier periods		(56.56)	
	Total tax expense	35	3,424.00	1,697.49
VII	Profit for the year (V-VI)		10,501.10	4,226.32
VIII	Other comprehensive income			
	Items that will not be reclassified to profit and loss			
	(a) Remeasurements of post employment benefit obligation		(40.45)	(2.09)
	(b) Income tax relating to above item		10.18	0.53
	Other comprehensive income for the year	· · · · ·	(30.27)	(1.56)
	other comprehensive meaner of the year	:)	(30.27)	(1.50)
	Total comprehensive income for the year (VII+VIII)		10,470.83	4,224.76
	Earnings per equity share of face value of ₹ 2 each			
	(a) Basic (in ₹)	36	34.54	14.01
	(b) Diluted (in ₹)	36	34.54	14.01
	See accompanying notes to the financial statements	1-47	3	

See accompanying notes to the financial statements As per our report of even date attached.

ç

RCHA

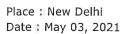
COUNT

### For Walker Chandiok & Co LLP

Chartered Accountants Firm Reg. No. 001076N/N500013



Neeraj Sharma Partner Membership No. 502103



For and on behalf of the Board of Directors of Apollo Tricoat Tubes Ltd.



Rahul Gupta Managing Director DIN: 07151792

R μ

Nandlal Bansal Chief Financial Officer

Place : Ghaziabad Date : May 03, 2021

Romi Sengal Whole Time Director DIN: 03320454



Company Secretary

Membership No. A33370

#### APOLLO TRICOAT TUBES LIMITED STATEMENT OF CHANGES IN EQUITY FOR THE YEAR ENDED MARCH 31, 2021

(a) Equity share capital	Amount in ₹ lakhs
Particulars	Amount
Balance as at March 31, 2019	554.00
Changes during the year ended March 31, 2020	54.00
Balance as at March 31, 2020	608.00
Changes during the year ended March 31, 2021	(#)
Balance as at March 31, 2021	608.00

### (b) Other equity

					Amount in ₹ lakhs
Particulars	Reserves and surplus				Total
	Securities premium	Money received against share warrant	Capital reserve	Retained earnings	
Balance as at April 01, 2019	10,856.00	840.00	4	1,050.00	12,746.00
Profit for the year ended March 31, 2020	5	( <b>5</b> )		4,226.32	4,226.32
Other comprehensive income for the year (net of tax)	÷	(*)	(e)	(1.56)	(1.56)
Share issued during the year	3,186.00	(810.00)	5	8	2,376.00
Share warrants forfeited during the year	-	(30.00)	30.00		
Opening balance as at April 01, 2020	14,042.00		30.00	5,274.76	19,346.76
Profit for the year ended March 31, 2021		5		10,501.10	10,501.10
Other comprehensive income for the year (net of tax)			÷	(30.27)	(30.27)
Balance as at March 31, 2021	14,042.00	<u></u>	30.00	15,745.59	29,817.59

The accompanying notes form an integral part of these financial statements. As per our report of even date attached.

COUNTR

### For Walker Chandiok & Co LLP

Chartered Accountants Firm Reg. No. 001076N/N500013

Neeraj Sharma Partner Membership No. 50210

Place : New Delhi Date : May 03, 2021 For and on behalf of the Board of Directors of Apollo Trispat Tubes Ltd.



Managing Director DIN: 07151792

μ

Nandlal Bansal Chief Financial Officer

Place : Ghaziabad Date : May 03, 2021

Romi Sehgal

Whole Time Director DIN: 03320454

Surbhi Arora Company Secretary

Membership No. A33370

#### APOLLO TRICOAT TUBES LIMITED STATEMENT OF CASH FLOW FOR THE YEAR ENDED MARCH 31, 2021

	·	132	Amount in ₹ lakhs
I	Particulars	Year ended	Year ended
A. (	Cash flow from operating activities	March 31, 2021	March 31, 2020
	Vet profit before tax	13,925.10	5,923.81
	Adjustments for	15,525.10	5,925.01
	Depreciation and amortisation expense	1,652.74	1,012.91
	Profit on sale of property, plant and equipment	(0.06)	1,012.51
	Bad debts written off	1.16	
	Unrealized (gain)/loss on foreign exchange fluctuations	(2.95)	0.90
	Finance cost	970.28	601.10
	Interest income		(17.73)
	Unwinding of deferred income	(102.47)	(79.19)
c	Operating profit before working capital changes	16,443.80	7,441.80
	Changes in working capital:		.,
	djustment for (increase)/decrease in operating assets:		
	Inventories	1,240.02	(6,890.03)
	Trade receivables	2,630.53	(3,641.05)
	Current loans and other financial assets	(30.62)	483.89
	Non-current other financial assets	0.21	(90.22)
	Other current assets	349.89	(907.17)
	Other non-current assets	7.98	1,318.95
A	djustment for increase/(decrease) in operating liabilities:		
	Trade payables	(7,850.66)	11,121.94
	Other current liabilities	1,602.85	(1,597.54)
	Other current financial liabilities		(100.00)
	Provisions	34.92	30.97
C	ash generated from operations	14,428.92	7,171.54
N	et income tax paid	(2,950.25)	(850.50)
	et cash flow from operating activities (A)	11,478.67	6,321.04
	ash flow from investing activities	11,478.67	0,321.04
р. с.	ash now nom investing activities		
Ρι	urchase of property, plant and equipment and intangible assets*	(5,024.87)	(13,427.59)
Pr	oceeds from sale of property, plant and equipment	59.11	-
In	terest received	-	17.73
N	et cash flow used in investing activities (B)	(4,965.76)	(13,409.86)
c. ca	ash flow from financing activities		
	oceeds from/ (repayment) of current borrowings (net)	(456.48)	(2,090.88)
	oceeds from issue of equity share capital	5	2,430.00
	nance charges paid	(952.22)	(563.89)
	nyment of lease liabilities	(3.84)	(5.40)
	epayment of long-term borrowings	(11,201.68)	(209.35)
	eceipts from long-term borrowings	6,605.00	8,000.00
N	ct cash flow (used in)/ generated from financing activities (C)	(0,009.22)	7,300.48
Ne	et increase in cash and cash equivalents (A+B+C)	503.69	471.66
Ca	ich and cach equivalents at the beginning of the year	176.11	1.18
	ish and cash equivalents at the end of the year	979.83	476.14
Ca	ish and cash equivalents comprises		
	sh in hand	0.17	1.38
	lance with scheduled banks	0117	1.50
	-In current accounts	979.66	474.76
То	tal cash and cash equivalents	979.83	476.14

\*Including adjustments on account of capital work in progress, capital advances and capital creditors

Refer note 44 for reconciliation of liabilities arising from financing activities.

The above Cash Flow Statement has been prepared under the 'Indirect Method' as set out in Indian Accounting Standard 7, "Statement of Cash flows".

The above statement of cash flows should be read in conjunction with the accompanying notes.

As per our report of even date attached.

For Walker Chandiok & Co LLP Chartered Accountants

Firm Reg. No. 001076N/N500013

Na

Neeraj Sharma Partner Membership No. 502103



For and on behalf of the Board of Directors of Apollo Tricoat Tubes Ltd.

**Rahul Gupta** Managing Director DIN: 07151792

Nandlal Bansal Chief Financial Officer

Place : Ghaziabad Date : May 03, 2021

185

es

Romi Sehgal Whole Time Director DIN: 03320454

0 Surbhi Arora

Company Secretary

Membership No. A33370

Place : New Delhi Date : May 03, 2021

### 1.(i) Company background

Apollo Tricoat Tubes Limited incorporated on January 12, 1983 is engaged in the business of production of ERW steel tubes and GP Coils. The Company has two manufacturing unit one at Bengaluru, Karnataka and second at Ghaziabad, Uttar Pradesh. The Company is a public company listed on Bombay Stock Exchange (BSE). The registered office of the Company is in New Delhi.

The financial statements for the year ended March 31, 2021 were approved by the Board of Directors and authorized for issue on May 03, 2021.

#### (ii) Significant Accounting Policies

The significant accounting policies applied by the Company in the preparation of its financial statements are listed below. Such accounting policies have been applied consistently to all the periods presented in these financial statements.

### (a) Statement of compliance

The financial statements are prepared and presented in accordance with Indian Accounting Standards (Ind AS) notified under the Companies (Indian Accounting Standards) Rules 2015, as amended from time to time as notified under Section 133 of the Companies Act 2013, the relevant provision of the Companies Act 2013 ("the Act").

#### (b) Basis of preparation

The financial statements have been prepared on accrual basis under the historical cost basis except for certain financial instruments which are measured at fair value at the end of each reporting period.

Fair value is the price that would be received to sell an asset or paid to transfer a liability in an orderly transaction between market participants at the measurement date, regardless of whether that price is directly observable or estimated using another valuation technique. In estimating the fair value of an asset or a liability, the Company takes into account the characteristics of the asset or liability if market participants would take those characteristics into account when pricing the asset or liability at the measurement date. Fair value for measurement and/or disclosure purposes in these financial statements is determined on such a basis, except for leasing transactions that are within the scope of Ind AS 116, and measurements that have some similarities to fair value but are not fair value, such as net realizable value in Ind AS 2 or value in use in Ind AS 36.

In addition, for financial reporting purposes, fair value measurements are categorised into Level 1, 2, or 3 based on the degree to which the inputs to the fair value measurements are observable and the significance of the inputs to the fair value measurement in its entirety, which are described as follows:

Level 1 inputs are quoted prices (unadjusted) in active markets for identical assets or liabilities that the entity can access at the measurement date;

Level 2 inputs are inputs, other than quoted prices included within Level 1, that are observable for the asset or liability, either directly or indirectly; and

Level 3 inputs are unobservable inputs for the asset or liability.

### (c) Use of estimates and critical accounting judgements

In preparation of the financial statements, the Company makes judgements, estimates and assumptions about the carrying values of agents and liabilities that are not readily apparent from other nources. The estimates and the associated assumptions are based on historical experience and other factors that are considered to be relevant. Actual results may differ from these estimates.

The estimates and the underlying assumptions are reviewed on an ongoing basis. Revisions to accounting estimates are recognised in the period in which the estimate is revised and future periods affected.

The following are the critical judgements, apart from those involving estimations that the directors have made in the process of applying the Company's accounting policies and that have the most significant effect on the amounts recognised in the financial statements.

#### Useful lives of property, plant and equipment ('PPE')

The Company reviews the estimated useful lives and residual value of PPE at the end of each reporting period. The factors such as changes in the expected level of usage, technological developments and product life-cycle, could significantly impact the economic useful lives and the residual values of these assets. Consequently, the future depreciation charge could be revised and thereby could have an impact on the profit of the future years.

#### Defined benefit plans

The cost of the defined benefit plans and the present value of the defined benefit obligation ('DBO') are based on actuarial valuation using the projected unit credit method. An actuarial valuation involves making various assumptions that may differ from actual developments in the future. These include the determination of the discount rate, future salary increases and mortality rates. Due to the complexities involved in the valuation and its long-term nature, a defined benefit obligation is highly sensitive to changes in these assumptions. All assumptions are reviewed at each reporting date.



#### **Income Taxes**

Deferred tax assets and liabilities are recognized to the extent that it is regarded as probable that deductible temporary differences can be realized. The Company estimates deferred tax assets and liabilities based on current tax laws and rates and in certain cases, business plans, including management's expectations regarding the manner and timing of recovery of the related assets. Changes in these estimates may affect the amount of deferred tax liabilities or the valuation of deferred tax assets and thereby the tax charge in the Statement of Profit or Loss.

Provision for tax liabilities require judgements on the interpretation of tax legislation, developments in case law and the potential outcomes of tax audits and appeals which may be subject to significant uncertainty.

Therefore, the actual results may vary from expectations resulting in adjustments to provisions, the valuation of deferred tax assets, cash tax settlements and therefore the tax charge in the Statement of Profit or Loss.

### Fair value measurement of financial instruments

The fair value of financial instruments, that are not traded in an active market, is determined by using valuation techniques. This involves significant judgements in selection of a method in making assumptions that are mainly based on market conditions existing at the Balance Sheet date and in identifying the most appropriate estimate of fair value when a wide range of fair value measurements are possible.

#### (d) Operating cycle

Based on the nature of products / activities of the Company and the normal time between acquisition of assets and their realisation in cash or cash equivalents, the Company has determined its operating cycle as 12 months for the purpose of classification of its assets and liabilities as current and non-current.

#### (e) Foreign currency translation

#### (i) Functional and presentation currency

The financial statements are presented in Indian rupee (INR), which is functional and presentation currency.

#### (ii) Transactions and balances

Foreign currency transactions are translated into the functional currency using the exchange rates at the dates of the transactions. Foreign exchange gains and losses resulting from the settlement of such transactions and from the translation of monetary assets and liabilities denominated in foreign currencies at year end exchange rates are generally recognised in Statement of Profit and Loss.

Foreign exchange differences regarded as an adjustment to borrowing costs are presented in the Statement of Profit and Loss, within finance costs. All other foreign exchange gains and losses are presented in the Statement of Profit and Loss on a net basis within other gains/(losses).

#### (f) Revenue recognition

The revenue is recognised once the entity satisfied that the performance obligation and control are transferred to the customers.

#### (i) Sale of goods

The Company derives revenue from Sale of Goods and revenue is recognized upon transfer of control of promised goods to customers in an amount that reflects the consideration the Company expects to receive in exchange for those goods. To recognize revenues, the Company applies the following five step approach: (1) identify the contract with a customer, (2) identify the performance obligations in the contract, (3) determine the transaction price, (4) allocate the transaction price to the performance obligations in the contract, and (5) recognize revenues when a performance obligation is satisfied. The Company recognises revenue at point in time.

Any change in scope or price is considered as a contract modification. The Company accounts for modifications to existing contracts by assessing whether the services added are distinct and whether the pricing is at the selling price.

The Company accounts for variable considerations like, volume discounts, rebates and pricing incentives to customers as reduction of revenue on a systematic and rational basis over the period of the contract. The Company estimates an amount of such variable consideration using expected value method or the single most likely amount in a range of possible consideration depending on which method better predicts the amount of consideration to which we may be entitled.

Revenues are shown net of allowances/ returns, goods and services tax and applicable discounts and allowances.

#### (ii) Interest income

Interest income is accrued on a time proportion basis, by reference to the principle outstanding and the effective interest rate applicable.

#### (iii) Services rendered

Revenue from service related activities is recognised as and when services are rendered and on the basis of contractual terms with the parties.



#### (g) Income tax

The income tax expense or credit for the period is the tax payable on the current period's taxable income based on the applicable income tax rate for each year adjusted by changes in deferred tax assets and liabilities attributable to temporary differences and to unused tax losses.

The current income tax charge is calculated on the basis of the tax laws enacted or substantively enacted at the end of the reporting period. Management periodically evaluates positions taken in tax returns with respect to situations in which applicable tax regulation is subject to interpretation. It establishes provisions where appropriate on the basis of amounts expected to be paid to the tax authorities.

Deferred income tax is provided in full, using the liability method, on temporary differences arising between the tax bases of assets and liabilities and their carrying amounts in the financial statements. Deferred income tax is determined using tax rates (and laws) that have been enacted or substantially enacted by the end of the reporting period and are expected to apply when the related deferred income tax asset is realised or the deferred income tax liability is settled.

Deferred tax assets are recognised for all deductible temporary differences and unused tax losses only if it is probable that future taxable amounts will be available to utilise those temporary differences and losses.

Deferred tax assets and liabilities are offset when there is a legally enforceable right to offset current tax assets and liabilities and when the deferred tax balances relate to the same taxation authority. Current tax assets and tax liabilities are offset where the entity has a legally enforceable right to offset and intends either to settle on a net basis, or to realise the asset and settle the liability simultaneously.

The carrying value of deferred tax assets is reviewed at the end of each reporting period and reduced to the extent that it is no longer probable that sufficient taxable profits will be available to allow all or part of the asset to be recovered.

Current and deferred tax is recognised in Statement of Profit and Loss, except to the extent that it relates to items recognised in Other Comprehensive Income . In this case, the tax is also recognised in Other Comprehensive Income.

Deferred tax assets include Minimum Alternate Tax (MAT) paid in accordance with the tax laws in India, which is likely to give future economic benefits in the form of availability of set off against future income tax liability. MAT is recognised as deferred tax assets in the Balance Sheet when the asset can be measured reliably and it is probable that the future economic benefit associated with the asset will be realised.

#### (h) Government grants

Government grants are recognised where there is reasonable assurance that the grant will be received and all attached conditions will be complied with. Government grants related to assets are presented in the balance sheet as deferred income and is recognised in profit or loss on a systematic basis over the expected useful life of the related assets.

#### (i) Leases

#### As a lessee

The Company's lease asset classes primarily consist of leases for land, buildings and vehicles. The Company assesses whether a contract contains a lease, at inception of a contract. A contract is, or contains, a lease if the contract conveys the right to control the use of an identified asset for a period of time in exchange for consideration. To assess whether a contract conveys the right to control the use of an identified asset, the Company assesses whether (i) the contract involves the use of an identified asset (ii) the Company assesses whether (i) the contract involves the use of an identified asset (ii) the Company has substantially all of the economic benefits from use of the asset through the period of the lease and (iii) the Company has the right to direct the use of the asset.

At the date of commencement of the lease, the Company recognizes a right of use asset ("ROU") and a corresponding lease liability for all lease arrangements in which it is a lessee, except for leases with a term of twelve months or less (short-term leases) and low value leases. For these short-term and low value leases, the Company recognizes the lease payments as an operating expense on a straight-line basis over the term of the lease.

Certain lease arrangements includes the options to extend or terminate the lease before the end of the lease term. ROU assets and lease liabilities includes these options when it is reasonably certain that they will be exercised. The right of use assets are initially recognized at cost, which comprises the initial amount of the lease liability adjusted for any lease payments made at or prior to the commencement date of the lease plus any initial direct costs less any lease incentives. They are subsequently measured at cost less accumulated depreciation and impairment losses.

Right-of-use assets are depreciated from the commencement date on a straight-line basis over the shorter of the lease term and useful life of the underlying asset. Right of use assets are evaluated for recoverability whenever events or changes in circumstances indicate that their carrying amounts may not be recoverable. For the purpose of impairment testing, the recoverable amount (i.e. the higher of the fair value less cost to sell and the value-in-use) is determined on an individual asset basis unless the asset does not generate cash flows that are largely independent of those from other assets.



The lease liability is initially measured at amortized cost at the present value of the future lease payments. The lease payments are discounted using the interest rate implicit in the lease or, if not readily determinable, using the incremental borrowing rates in the country of domicile of these leases. Lease liabilities are remeasured with a corresponding adjustment to the related right of use asset if the Company changes its assessment if whether it will exercise an extension or a termination option.

Lease liability and ROU asset have been separately presented in the Balance Sheet and lease payments have been classified as financing cash flows.

#### As a lessor

Leases for which the Company is a lessor is classified as a finance or operating lease. Whenever the terms of the lease transfer substantially all the risks and rewards of ownership to the lessee, the contract is classified as a finance lease. All other leases are classified as operating leases.

When the Company is an intermediate lessor, it accounts for its interests in the head lease and the sublease separately. The sublease is classified as a finance or operating lease by reference to the right of use asset arising from the head lease. For operating leases, rental income is recognized on a straight line basis over the term of the relevant lease.

#### (j) Impairment of assets

At each balance sheet date ,the Company reviews the carrying values of its property, plant and equipment and intangible assets to determine whether there is any indication that the carrying value of those assets may not be recoverable through continuing use. If any such indication exists, the recoverable amount of the asset is reviewed in order to determine the extent of impairment loss (if any).Where the assets does not generate cash flows that are independent from other assets, the Company estimates the recoverable amount of the cash generating unit to which the asset belongs.

Recoverable amount is the highest of fair value less costs to sell and value in use. In assessing value in use, the estimated future cash flows are discounted to their present value using a pre-tax discount rate that reflects current market assessments of the time value of money and the risks specific to the asset for which the estimates of future cash flows have not been adjusted. An impairment loss is recognised in the statement of profit and loss as and when the carrying value of an asset exceeds its recoverable amount.

Where an impairment loss subsequently reverses, the carrying value of the asset (or cash generating unit) is increased to the revised estimate of its recoverable amount so that the increased carrying value does not exceed the carrying value that would have been determined had no impairment loss been recognised for the asset (or cash generating unit) in prior years. A reversal of an impairment loss is recognised in the statement of profit and loss immediately.

#### (k) Cash and cash equivalents and Cash Flow Statement

For the purpose of presentation in the Statement of Cash Flows, cash and cash equivalents includes cash on hand, other short-term, highly liquid investments with original maturities of three months or less that are readily convertible to known amounts of cash and which are subject to an insignificant risk of changes in value, and bank overdrafts. Bank overdrafts are shown within borrowings in current liabilities in the Balance Sheet.

Cash flows are reported using the indirect method, whereby net profit before tax is adjusted for the effects of transactions of a noncash nature, any deferrals or accruals of past or future cash receipts or payments. The cash flows from operating, investing and financing activities of the Company are segregated based on the available information.

Short term borrowings, repayments and advances having maturity of three months or less, are shown as net in cash flow statement.

#### (I) Inventories

#### Raw materials and stores, traded and finished goods

Inventories are valued at the lower of cost (First in First Out -FIFO basis) and the net realisable value after providing for obsolescence and other losses, where considered necessary. Cost includes cost of purchase, all charges in bringing the goods to the point of sale, including indirect levies, transit insurance and receiving charges. Finished goods include appropriate proportion of overheads and, where applicable.

Cost of inventories also include all other costs incurred in bringing the inventories to their present location and condition.

#### **Rejection and scrap**

Rejection and scrap are valued at net realisable value.

Net realisable value is the estimated selling price in the ordinary course of business less the estimated costs of completion and the estimated costs necessary to make the sale.

#### (m) Property, plant and equipment and Capital work-in-progress

Freehold land is carried at historical cost. All other items of property, plant and equipment are stated at historical cost less depreciation. Historical cost includes expenditure that is directly attributable to the acquisition of the items.

Cost is inclusive of inward freight, duties and taxes and incidental expenses related to acquisition or construction. All upgradation / enhancements are charged off as revenue expenditure unless they bring similar significant additional benefits. An item of property, plant and equipment is derecognised upon disposal or when no future economic benefits are expected to arise from the continued use of asset. Any gain or loss arising on the disposal or retirement of an item of property, plant and equipment is determined as the difference between the sales proceeds and the carrying amount of the asset and is recognised in the statement of profit and loss.



Subsequent costs are included in the asset's carrying amount or recognised as a separate asset, as appropriate, only when it is probable that future economic benefits associated with the item will flow to the Company and the cost of the item can be measured reliably. The carrying amount of any component accounted for as a separate asset is derecognised when replaced. All other repairs and maintenance are charged to Statement of Profit or Loss during the reporting period in which they are incurred.

Projects under which property, plant and equipment are not yet ready for their intended use are carried at cost, comprising direct cost, related incidental expenses and attributable interest.

Machinery spares which can be used only in connection with an item of fixed asset and whose use is expected to be irregular are capitalised and depreciated over the useful life of the principal item of the relevant assets.

The Company has a policy of capitalizing insurance spares having value more than or equal to ₹ 1 lakh.

#### Capital work-in-progress

Projects under which tangible fixed assets are not yet ready for their intended use are carried at cost, comprising direct cost, related incidental expenses and attributable interest.

#### Depreciation methods, estimated useful lives and residual value

Depreciable amount for assets is the cost of an asset less its estimated residual value.

Depreciation on tangible property, plant and equipment has been provided on the straight-line method as per the useful life prescribed in Schedule II to the Companies Act, 2013 except in the case of the certain categories of assets, in whose case the life of the assets has been assessed as under based on technical advice, taking into account the nature of the asset, the estimated usage of the asset, the operating conditions of the asset, past history of replacement, anticipated technological changes, manufacturers warranties and maintenance support, etc.

The estimated useful life of various property, plant and equipment is as under:-

- (a) Buildings- 10 to 60 years
- (b) Roads- 10 years
- (c) Plant and machinery used in manufacturing of pipe 10-20 years
- (d) Other plant and machinery- 2 to 10 years
- (e) Vehicles- 8 years
- (f) Furniture and fixtures- 10 years
- (g) Office equipment 2.5 years
- (h) Computer and server- 3 to 6 years

#### (n) Intangible assets

Intangible assets are amortised over their estimated useful life on straight line method as follows:

Computer software - 3 to 6 years

The estimated useful life of the intangible assets and the amortisation period are reviewed at the end of each financial year and the amortisation period is revised to reflect the changed pattern, if any.

#### (o) Earnings per share

Basic earnings per share is computed by dividing the profit / (loss) after tax by the weighted average number of equity shares outstanding during the year. Diluted earnings per share is computed by dividing the profit / (loss) after tax as adjusted for dividend, interest and other charges to expense or income relating to the dilutive potential equity shares, by the weighted average number of equity shares considered for deriving basic earnings per share and the weighted average number of equity shares which could have been issued on the conversion of all dilutive potential equity shares. Potential equity shares are deemed to be dilutive only if their conversion to equity shares would decrease the net profit per share from continuing ordinary operations. Potential dilutive equity shares are deemed to be converted as at the beginning of the period, unless they have been issued at a later date. Dilutive potential equity shares are determined independently for each period presented.

#### (p) Provisions

Provisions are recognised when the Company has a present legal or constructive obligation as a result of past events, it is probable that an outflow of resources will be required to settle the obligation and the amount can be reliably estimated. Provisions are not recognised for future operating losses.

Provisions are measured at the present value of management's best estimate of the expenditure required to settle the present obligation at the end of the reporting period.

#### (q) Contingent liabilities

A contingent liability is a possible obligation that arises from past events whose existence will be confirmed by the occurrence or nonoccurrence of one or more uncertain future events beyond the control of the Company or a present obligation that is not recognised because it is not probable that an outflow of resources will be required to settle the obligation. A contingent liability also arises in extremely rare cases where there is a liability that cannot be recognized because it cannot be measured reliably. The Company does not recognize a contingent liability but discloses its existence in the financial statements.

Contingent liabilities and commitments are reviewed at each Balance Sheet date.



#### (r) Employee benefits

Employee benefits include provident fund, employee state insurance scheme, gratuity, compensated absences and performance incentives.

#### (i) Short-term obligations

Liabilities for wages and salaries, including non-monetary benefits that are expected to be settled wholly within 12 months after the end of the period in which the employees render the related service are recognised in respect of employees' services up to the end of the reporting period and are measured at the amounts expected to be paid when the liabilities are settled. The liabilities are presented as current employee benefit obligations in the Balance Sheet.

The cost of short-term compensated absences is accounted as under:

(a) in case of accumulated compensated absences, when employees render the services that increase their entitlement of future compensated absences; and

(b) in case of non-accumulating compensated absences, when the absences occur.

#### (ii) Other long-term employee benefit obligations

The liabilities for earned leave and sick leave are not expected to be settled wholly within 12 months after the end of the period in which the employees render the related service. They are therefore measured as the present value of expected future payments to be made in respect of services provided by employees up to the end of the reporting period using the projected unit credit method. The benefits are discounted using the market yields at the end of the reporting period that have terms approximating to the terms of the related obligation. Remeasurements as a result of experience adjustments and changes in actuarial assumptions are recognised in profit or loss.

The obligations are presented as current liabilities in the balance sheet if the entity does not have an unconditional right to defer settlement for at least twelve months after the reporting period, regardless of when the actual settlement is expected to occur.

#### (iii) Post-employment obligations

Defined contribution plans: The Company's contribution to provident fund are considered as defined contribution plans and are charged as an expense based on the amount of contribution required to be made and when services are rendered by the employees.

Defined benefit plans: For defined benefit plans in the form of gratuity, the cost of providing benefits is determined using the Projected Unit Credit method, with actuarial valuations being carried out at each balance sheet date. Actuarial gains and losses are recognised in the Other Comprehensive Income in the period in which they occur. Past service cost is recognised immediately to the extent that the benefits are already vested and otherwise is amortised on a straight-line basis over the average period until the benefits become vested. The retirement benefit obligation recognised in the Balance Sheet represents the present value of the defined benefit obligation as adjusted for unrecognised past service cost.

#### (s) Borrowings

Borrowings are initially recognised at fair value, net of transaction costs incurred. Borrowings are subsequently measured at amortised cost. Any difference between the proceeds (net of transaction costs) and the redemption amount is recognised in Statement of Profit and Loss over the period of the borrowings. Fees paid on the establishment of loan facilities are recognised as transaction costs of the loan to the extent that it is probable that some or all of the facility will be drawn down. In this case, the fee is deferred until the draw down occurr. To the extent there is no evidence that it is probable that some or all of the facility will be drawn down, the fee in capitalised as a prepayment for liquidity services and amortised over the period of the facility to which it relates

Borrowings are removed from the Balance Sheet when the obligation specified in the contract is discharged, cancelled or expired. The difference between the carrying amount of a financial liability that has been extinguished or transferred to another party and the consideration paid, including any non-cash assets transferred or liabilities assumed, is recognised in Statement of Profit and Loss as other gains/(losses).

Borrowings are classified as current liabilities unless the Company has an unconditional right to defer settlement of the liability for at least 12 months after the reporting period. Where there is a breach of a material provision of a long-term loan arrangement on or before the end of the reporting period with the effect that the liability becomes payable on demand on the reporting date, the entity does not classify the liability as current, if the lender agreed, after the reporting period and before the approval of the financial statements for issue, not to demand payment as a consequence of the breach.

#### (t) Borrowing costs

General and specific borrowing costs that are directly attributable to the acquisition, construction or production of a qualifying asset are capitalised during the period of time that is required to complete and prepare the asset for its intended use or sale. Qualifying assets are assets that necessarily take a substantial period of time to get ready for their intended use or sale.

Investment income earned on the temporary investment of specific borrowings pending their expenditure on qualifying assets is deducted from the borrowing costs eligible for capitalisation.



Other borrowing costs are expensed in the period in which they are incurred.

### (u) Financial instruments - initial recognition, subsequent measurement and impairment

A financial instrument is any contract that gives rise to a financial asset of one entity and a financial liability or equity instrument of another entity.

### A. Investments and other financial assets

#### (i) Classification

The Company classifies its financial assets in the following measurement categories: - those to be measured subsequently at fair value (either through other comprehensive income, or through profit or loss), and

- those measured at amortised cost.

The classification depends on the entity's business model for managing the financial assets and the contractual terms of the cash flows.

For assets measured at fair value, gains and losses will either be recorded in the statement of profit or loss or other comprehensive income.

The classification criteria of the Company for debt and equity instruments is provided as under:

### (a) Debt instruments

Depending upon the business model of the Company, debt instruments can be classified under following categories:

- Debt instruments measured at amortised cost
- Debt instruments measured at fair value through other comprehensive income
- Debt instruments measured at fair value through profit or loss

The Company reclassifies debt instruments when and only when its business model for managing those assets changes.

### (b) Equity instruments

The equity instruments can be classified as:

- Equity instruments measured at fair value through profit or loss ('FVTPL')
- Equity instruments measured at fair value through other comprehensive income ('FVTOCI')

Equity instruments and derivatives are normally measured at FVTPL. However, on initial recognition, an entity may make an irrevocable election (on an instrument-by-instrument basis) to present in OCI the subsequent changes in the fair value of an investment in an equity Instrument within the scope of Ind AS -109.

#### (ii) Measurement

At initial recognition, the Company measures a financial asset at its fair value plus, in the case of a financial asset not at fair value through profit or loss, transaction costs that are directly attributable to the acquisition of the financial asset. Transaction costs of financial assets carried at fair value through profit or loss or expensed in the statement of profit or loss.

#### Debt instruments

Subsequent measurement of debt instruments depends on the Company's business model for managing the asset and the cash flow characteristics of the asset. There are three measurement categories into which the Company classifies its debt instruments:

**Amortised cost:** Assets that are held for collection of contractual cash flows where those cash flows represent solely payments of principal and interest are measured at amortised cost. A gain or loss on a debt investment that is subsequently measured at amortised cost and is not part of a hedging relationship is recognised in the statement of profit or loss when the asset is derecognised or impaired. Interest income from these financial assets is included in finance income using the effective interest rate method.

**Fair value through other comprehensive income:** Assets that are held for collection of contractual cash flows and for selling the financial assets, where the assets' cash flows represent solely payments of principal and interest, are measured at fair value through other comprehensive income. Movements in the carrying amount are taken through OCI, except for the recognition of impairment gains or losses, interest revenue and foreign exchange gains and losses which are recognised in profit and loss. When the financial asset is derecognised, the cumulative gain or loss previously recognised in OCI is reclassified from equity to profit or loss and recognised in other gains/ (losses). Interest income from these financial assets is included in other income using the effective interest rate method.

**Fair value through profit or loss:** Assets that do not meet the criteria for amortised cost or FVOCI are measured at fair value through profit or loss. A gain or loss on a debt investment that is subsequently measured at fair value through profit or loss and is not part of a hedging relationship is recognised in the statement of profit or loss and presented net in the statement of profit and loss within other gains/(losses) in the period in which it arises. Interest income from these financial assets is included in other income.



#### Investment in equity shares

The Company subsequently measures all equity investments at fair value. Where the management has elected to present fair value gains and losses on equity investments in other comprehensive income, there is no subsequent reclassification of fair value gains and losses to profit or loss. Dividends from such investments are recognised in the statement of profit or loss as other income when the Company's right to receive payments is established.

Changes in the fair value of financial assets at fair value through profit or loss are recognised in other gain/ (losses) in the statement of profit and loss. Impairment losses (and reversal of impairment losses) on equity investments measured at FVOCI are not reported separately from other changes in fair value.

#### (iii) Impairment of financial assets

The Company assesses on a forward looking basis the expected credit losses associated with its assets carried at amortised cost and FVOCI debt instruments. The impairment methodology applied depends on whether there has been a significant increase in credit risk. Note 42 details how the Company determines whether there has been a significant increase in credit risk.

For trade receivables only, the Company applies the simplified approach permitted by Ind AS 109 Financial Instruments, which requires expected lifetime losses to be recognised from initial recognition of the receivables.

Expected credit loss are measured through a loss allowance at an amount equal to the following:

(a) the 12-months expected credit losses (expected credit losses that result from default events on financial instrument that are possible within 12 months after reporting date); or

(b) Full lifetime expected credit losses (expected credit losses that result from those default events on the financial instrument).

The Company follows 'simplified approach' for recognition of impairment loss allowance on trade receivable. Under the simplified approach, the Company does not track changes in credit risk. Rather, it recognizes impairment loss allowance based on lifetime ECLs at each reporting date, right from initial recognition.

The Company uses a provision matrix to determine impairment loss allowance on the portfolio of trade receivables. The provision matrix is based on its historically observed default rates over the expected life of the trade receivable and is adjusted for forward looking estimates. At every reporting date, the historical observed default rates are updated and changes in the forward-looking estimates are analysed.

Individual receivables which are known to be uncollectible are written off by reducing the carrying amount of trade receivable and the amount of the loss is recognised in the Statement of Profil and Loss within other expenses.

Subsequent recoveries of amounts previously written off are credited to other income.

### (iv) Derecognition of financial assets

A financial asset is derecognised only when:

- the Company has transferred the rights to receive cash flows from the financial asset or

- retains the contractual rights to receive the cash flows of the financial asset, but assumes a contractual obligation to pay the cash flows to one or more recipients.

Where the Company has transferred an asset, the Company evaluates whether it has transferred substantially all risks and rewards of ownership of the financial asset. In such cases, the financial asset is derecognised. Where the Company has not transferred substantially all risks and rewards of ownership of the financial asset, the financial asset, the financial asset is not derecognised.

Where the Company has neither transferred a financial asset nor retains substantially all risks and rewards of ownership of the financial asset, the financial asset is derecognised if the Company has not retained control of the financial asset. Where the Company retains control of the financial asset, the asset is continued to be recognised to the extent of continuing involvement in the financial asset.

#### **B.** Financial Liabilities

#### (i) **Classification**

The Company classifies its financial liabilities in the following measurement categories:

- Financial liabilities measured at fair value through profit or loss
- Financial liabilities measured at amortized cost

#### (ii) Measurement

The measurement of financial liabilities depends on their classification, as described below:

### Financial liabilities measured at fair value through profit or loss:

Financial liabilities at fair value through profit or loss include financial liabilities held for trading. At initial recognition, such financial liabilities are recognised at fair value.

Financial liabilities at fair value through profit or loss are, at each reporting date, measured at fair value with all the changes recognized in the Statement of Profit and Loss.



### Financial liabilities measured at Amortized Cost :

At initial recognition, all financial liabilities other than fair valued through profit and loss are recognised initially at fair value less transaction costs that are attributable to the issue of financial liability. Transaction costs of financial liability carried at fair value through profit or loss is expensed in the statement of profit or loss.

After initial recognition, financial liabilities are subsequently measured at amortised cost using the effective interest method. Any difference between the proceeds (net of transaction costs) and the redemption amount is recognised in the statement of profit or loss over the period of the financial liabilities using the effective interest method. Fees paid on the establishment of loan facilities are recognised as transaction costs of the loan to the extent that it is probable that some or all of the facility will be drawn down.

### (iii) De-recognition of financial liability

A financial liability is derecognised when the obligation under the liability is discharged or cancelled or expires. The difference between the carrying amount of a financial liability that has been extinguished or transferred to another party and the consideration paid, including any non-cash assets transferred or liabilities assumed, is recognised in the statement of profit or loss as other income or finance costs.

### (t) Offsetting financial instruments

Financial assets and liabilities are offset and the net amount is reported in the Balance Sheet where there is a legally enforceable right to offset the recognised amounts and there is an intention to settle on a net basis or realise the asset and settle the liability simultaneously. The legally enforceable right must not be contingent on future events and must be enforceable in the normal course of business and in the event of default, insolvency or bankruptcy of the Company or the counterparty.

#### (u) Segment information

The Company is engaged in the business of production of ERW steel tubes. As the Company's business activity primarily falls within a single business and geographical segment i.e. manufacture of steel tubes, there are no disclosures required to be provided in terms of Ind AS 108 on 'Segment Reporting'.

#### (v) Rounding off amounts

All amounts disclosed in the financial statements and notes have been rounded off to the nearest lakhs as per the requirements of schedule III of the Act unless otherwise stated.

#### (w) Recent accounting pronouncements

On March 24, 2021, the Ministry of Corporate Affairs ("MCA") through a notification, amended Schedule III of the Companies Act, 2013. The amendments revise Division I, II and III of Schedule III and are applicable from April 01, 2021. Key amendments relating to Division II which relate to companies whose financial statements are required to comply with Companies (Indian Accounting Standards) Rules 2015 are:

#### **Balance Sheet:**

- Lease liabilities should be separately disclosed under the head 'financial liabilities', duly distinguished as current or non-current.

- Certain additional disclosures in the statement of changes in equity such as changes in equity share capital due to prior period errors and restated balances at the beginning of the current reporting period.

- Specified format for disclosure of shareholding of promoters.

- Specified format for ageing schedule of trade receivables, trade payables, capital work in progress and intangible asset under development.

- If a company has not used funds for the specific purpose for which it was borrowed from banks and financial institutions, then disclosure of details of where it has been used.

- Specific disclosure under 'additional regulatory requirement' such as compliance with approved schemes of arrangements, compliance with number of layers of companies, title deeds of immovable property not held in name of company, loans and advances to promoters, directors, key managerial personnel (KMP) and related parties, details of benami property held etc.

#### Statement of profit and loss:

-Additional disclosures relating to Corporate Social Responsibility (CSR), undisclosed income and crypto or virtual currency specified under the head 'additional information' in the notes forming part of financial statements.

- The amendments are extensive and the Company will evaluate the same to give effect to them as required by law.



equipment
plant and
Property,
Note :

							Amount in ₹ lakhs
						As at	
carryings amounts of ;						Marcn 31, 2021	March 31, 2020
Freehold land							
Building						1,429.46	1.429.46
Furniture and fixtures						5.599.02	
							0.424.00
Plant and machinery						93.10	69.86
Office equipment						24,906.84	21,666.26
Vehicles						91.41	109.27
						173.65	47.78
						32,293.48	28,811.16
Particulars	Erochold Inc.2	:::					Amount in ₹ lakhs
		guildings	Furniture and fixtures	Plant and	Office	Vehicles	Total
Vors and of March 24 2000					equipment		
rear enueu marcn 31, 2020 Gross carrving amount							
Opening gross carrying amount							
Additions for the year	2,025.14	806.40	32.21	6,595.68	33.50	27 11	10 013 0
Transfer (regrouping of assets)		4,232.03	47.95	15,952.78	95.30	31.30	20.020,04 20.350.26
Addition (regrouping of assers)	(89.666)	t	(	1			
Reclassification on account of adoption of Ind AS 116		595.68	1.	Ĩ	10.00	•	(595.68) 595.68
Closing gross carrying amount	1,429.46	5 634 11	- + vo	1 07 1 00	E .	(11.58)	(11.58)
1		11120010	01.00	22,548.46	128.80	46.83	29,867.82
C Accumulated depreciation							
Depreciation charge for the vear	. к	27.35	5.13	37.16	2.42	1.19	73 75
Reclassification on account of adoption of Ind AS 116		112./3	5.18	845.04	17.10	3.80	983.85
Closing accumulated depreciation		140.08	10.01		<u>*</u>	(0.44)	(0.44)
			TC'NT	882.20	19.52	4.55	1,056.66
Net carrying amount as on March 31, 2020	1,429.46	5,494.03	69.85	21,666.26	109.28	42.28	28.811.16
Year ended March 31, 2021							071770/0-
Gross carrying amount							
Upening gross carrying amount	1,429.46	5,634.11	80.16	22.54R 46	178 80		
Disposals for the year	a <b>v</b>	304.11	32.49	4,669.06	13.96	01 141	29,867.82
Closing gross carrying amount		a.	a <b>r</b>	(62.24)	•	07.717	7/1001'C
	1,429.46	5,938.22	112.65	27,155.28	142.76	187.93	34 966 20
Accumulated depreciation						a bruje	חריחחבידר
Opening accumulated depreciation	1						
Reversal on disposals for the year	•	140.08	10.31	882.20	19.52	4.55	1,056.66
Depreciation charge for the year	1. 01			(3.19)		3	(3.19)
Closing accumulated depreciation		71.641	9.24	1,369.43	31.83	9.73	1,619.35
		02.600	19.55	2,248.44	51.35	14.28	2,672.82
Net carrying amount as on March 31, 2021	1,429.46	5.599.02	93.10	74 005 04	24 44		
		No.colo	DTICE	24,300.84	91.41	173.65	32,293.48
A VER CHAN					Ŀ		
10h							



_	iculars	Computer softwar
Year	ended March 31, 2020	
	s carrying amount	
Oper	ing gross carrying amount	28.0
	ions for the year	19.5
	ng gross carrying amount	47.5
Accu	mulated amortisation	
	ing accumulated amortisation	
	tisation for the year	1.8
	ng accumulated amortisation	11.7 <sup>.</sup> 13.64
Net	arrying amount as on March 31, 2020	33.94
	ended March 31, 2021	
	s carrying amount	
	ng gross carrying amount	47.5
	ons for the year ng gross carrying amount	3.43
CIUSI	ig gross carrying amount	51.01
	nulated amortisation	
	ng accumulated amortisation	13.64
	isation for the year	16.20
Closi	ng accumulated amortisation	29.84
Net c	arrying amount as on March 31, 2021	21.17
	ulars As at March 31, 2021	<u>Amount in ₹ lakhs</u> As at
Consec	cured, considered good unless otherwise stated) ty deposit 175-33	March 31, 2020
Fotal		http://www.
. ocur	175.55	175.54
	175.33 175.33	http://www.
Note	175.33 175.33	175.54 <b>175.54</b>
	5 : Other non-current assets	175.54
Partic	5 : Other non-current assets ulars As at March 31, 2021	175.54 175.54 Amount in ₹ lakhs
<b>Partic</b>	5 : Other non-current assets ulars As at ured, considered good unless otherwise stated)	175.54 175.54 Amount in ₹ lakhs As at March 31, 2020
Partic Unsec a) Ca	175.33         5       : Other non-current assets         ulars       As at         ured, considered good unless otherwise stated)       327.91         sital advances       327.91	<u>175.54</u> <b>175.54</b> Amount in ₹ lakhs As at March 31, 2020 1,052 28
Partic Unsec a) Car b) Pre	175.33         5       : Other non-current assets         ulars       As at         ured, considered good unless otherwise stated)       March 31, 2021         bital advances       327.91	175.54 175.54 Amount in ₹ lakhs As at March 31, 2020
Partic Unsec a) Car b) Pre Total	175.33         March 31, 2021         March 31, 2021         March 31, 2021         11.94         339.85	<u>175.54</u> <b>175.54</b> Amount in ₹ lakhs As at March 31, 2020 1,052 28 19.92 <b>1,072.20</b>
Partic Unsec a) Cap b) Pre Fotal	175.33         As at March 31, 2021         March 31, 2021         March 31, 2021         March 31, 2021         11.94         339.85         6       : Inventories (refer note 1 (l))	175.54 <b>175.54</b> Amount in ₹ lakhs As at March <b>31, 2020</b> 1,052 28 19.92 <b>1,072.20</b> Amount in ₹ lakhs
Partic Unsec a) Car b) Pre Total	175.33         As at         March 31, 2021         11.94         339.85         6       : Inventories (refer note 1 (l))         As at	175.54 <b>175.54</b> <b>Amount in ₹ lakhs</b> As at March <b>31, 2020</b> 1,052 28 19.92 <b>1,072.20</b> <b>Amount in ₹ lakhs</b> As at
Partic Unsec a) Cap b) Pre Fotal lote an lice aw m	175.33         175.33         175.33         175.33         175.33         5 : Other non-current assets         ulars         March 31, 2021         wred, considered good unless otherwise stated)         bital advances         paid expenses         11.94         339.85         6 : Inventories (refer note 1 (l))         Jalais         As at         March 31, 2021         aterial (including stock-in-transit)	175.54 175.54 Amount in ₹ lakhs As at March 31, 2020 1,052 28 19.92 1,072.20 Amount in ₹ lakhs As at March 31, 2020
Partic (Unsec a) Cap b) Pre Total tote Partic	175.33         As at         March 31, 2021         aterial (including stock-in-transit)         2,678.96	175.54 <b>175.54</b> <b>Amount in ₹ lakhs</b> <b>As at</b> <b>March 31, 2020</b> 1,052 28 19.92 <b>1,072.20</b> <b>Amount in ₹ lakhs</b> <b>As at</b> <b>March 31, 2020</b> 4,526.32
Partic Unsec a) Cap b) Pre Fotal lote au lice aw mainishe tores	175.33         175.33         175.33         175.33         175.33         175.33         175.33         175.33         175.33         175.33         175.33         175.33         175.33         175.33         175.33         175.33         175.33         175.33         175.33         March 31, 2021         11.94         339.85         6       : Inventories (refer note 1 (l))         Jalais       As at March 31, 2021         Asterial (including stock-in-transit)       2,678.96         d goods (including stock-in-transit)       3,065.14         and spares       619.40	175.54 175.54 Amount in ₹ lakhs As at March 31, 2020 1,052 28 19.92 1,072.20 Amount in ₹ lakhs As at March 31, 2020 4,526.32 2,217.43
Partic Unsec a) Cap b) Pre Total lote au lice aw mainishe tores ejectio	175.33         11.94         377.91         11.94         339.85         6       : Inventories (refer note 1 (l))         Jalais       As at March 31, 2021         aterial (including stock-in-transit)       2,678.96         19.065.14       3,065.14	175.54 <b>175.54</b> <b>Amount in ₹ lakhs</b> <b>As at</b> <b>March 31, 2020</b> 1,052 28 19.92 <b>1,072.20</b> <b>Amount in ₹ lakhs</b> <b>As at</b> <b>March 31, 2020</b> 4,526.32 2,217.43 785.10
Partic Unsecta a) Cap c) Pre Fotal ote autic aw man nishe tores ejectio	5       : Other non-current assets         ulars       As at         ured, considered good unless otherwise stated)       327.91         paid expenses       3175.33         6       : Inventories (refer note 1 (I))         alars       As at         March 31, 2021         aterial (including stock-in-transit)       2,678.96         d goods (including stock-in-transit)       3,065.14         and spares       619.40	175.54 175.54 Amount in ₹ lakhs As at March 31, 2020 1,052 28 19.92 1,072.20 Amount in ₹ lakhs As at March 31, 2020 4,526.32 2,217.43 785.10
Partic (Unsec a) Cap b) Pre Total tote Partic autic total	175.33         112         112         11.94         339.85         6       : Inventories (refer note 1 (l))         Jalais       As at         March 31, 2021         aterial (including stock-in-transit)       2,678.96         3,065.14         and spares       619.40         on and scrap (including stock-in-transit)       75.25         6,438.75       6,438.75	175.54 <b>175.54</b> <b>Amount in ₹ lakhs</b> <b>As at</b> <b>March 31, 2020</b> 1,052 28 19.92 <b>1,072.20</b> <b>Amount in ₹ lakhs</b> <b>As at</b> <b>March 31, 2020</b> 4,526.32 2,217.43 785.10 149.92
Partic Unsec a) Cap b) Pre Total lote autic autic autic autic autic autic autic autic autic autic autic autic autic autic otal otes (i)	175.33         112         112         11.94         339.85         6       : Inventories (refer note 1 (l))         Jalais       As at         March 31, 2021         aterial (including stock-in-transit)       2,678.96         3,065.14         and spares       619.40         on and scrap (including stock-in-transit)       75.25         6,438.75       6,438.75	175.54 175.54 Amount in ₹ lakhs As at March 31, 2020 1,052 28 19.92 1,072.20 Amount in ₹ lakhs As at March 31, 2020 4,526.32 2,217.43 785.10 149.92 7,678.77
Partic Unsecta) Cap b) Pre Fotal lote au lice aw mainishe tores ejectio otal otes (i)	175.33         18         19         19         11.94         11.94         339.85         6       : Inventories (refer note 1 (l))         Jalais       As at March 31, 2021         As at       March 31, 2021         2,678.96       3,065.14         and spares       619.40         on and scrap (including stock-in-transit)       75.25         6,438.75       6,438.75         1       Cost of inventory recognised as expense during the year amounted to ₹ 1,22,723.90 lakhs (March 31	175.54 175.54 Amount in ₹ lakhs As at March 31, 2020 1,052 28 19.92 1,072.20 Amount in ₹ lakhs As at March 31, 2020 4,526.32 2,217.43 785.10 149.92 7,678.77
Partic Unsec a) Cap b) Pre Total lote Partic aw mainishe tores ejectio otal otes (i) (ii)	175.33         175.33         175.33         175.33         175.33         175.33         1175.33         1175.33         1175.33         1175.33         1175.33         1175.33         1175.33         1175.33         1175.33         113         March 31, 2021         11.94         339.85         6       : Inventories (refer note 1 (l))         Jalars       As at March 31, 2021         aterial (including stock-in-transit)       2,678.96         d goods (including stock-in-transit)       3,065.14         and spares       619.40         on and scrap (including stock-in-transit)       75.25         6.438.75       6,438.75         Cost of inventory recognised as expense during the year amounted to ₹ 1,22,723.90 lakhs (March 31 lakhs).	175.54 175.54 Amount in ₹ lakhs As at March 31, 2020 1,052 28 19.92 1,072.20 Amount in ₹ lakhs As at March 31, 2020 4,526.32 2,217.43 785.10 149.92 7,678.77

Rejection and scrap	1,217.53 6.72	98.54
Note 7 : Trade receivables	A	Amount in ₹ lakhs
Particulars	As at	As at
	March 31, 2021	March 31, 2020
(Unsecured, considered good unless otherwise stated)		
(i) Related parties (Refer note 38)	142.13	227.34
(ii) Other than related parties	1.020.38	3,566.87
Total	1,162.51	3,794.21

The average credit period on sale of goods is 0-60 days. No interest is charged on the trade receivables for the amount overdue above the credit period. There are no customers who represent more than 10% of the total balance of trade receivables except as follows :-



	Amount in ₹ lakhs
Particulars	As at
	March 31, 2021
Customer A	177.92
Customer B	170.39
Customer C	132.74
Customer D	130.06
	611.11
% of total trade receivables	52.57%
	Amount in ₹ lakhs
Particulars	As at
	March 31, 2020
Customer A	1,356.55
Customer B	832.10
	2,188.65

57.68%

% of total trade receivables

## (1) Ageing of trade receivables and credit risk arising there from is as below :

			Amount in ₹ lakhs
			As at
Particulars	Gross credit risk	Allowance for credit	March 31, 2021
	Gross credit fisk	Iosses	Net credit risk
		(refer note 42 (b))	
Amounts not yet due	1,020.43	Trefer Hote 42 (0)	1,020.43
0-90 days overdue	142.08		142.08
	1,162.51		1,162.51
			Amount in ₹ lakhs
			As at
Particulars	0 11.1.1		March 31, 2020
Faiticulars	Gross credit risk	Allowance for credit	Net credit risk
		losses	
Amounts not yet due	2 (20 (2	(refer note 42 (b))	0.000.00
0-90 days overdue	3,639.62		3,639.62
91-180 days overdue	152.62	-	152.62
181-270 days overdue	0.81	-	0.81
271-365 days overdue	1.10		
	1.16 <b>3,794.21</b>	*	<u> </u>
Note 8 : Cash and cash equivalents	07701121		
Note 8 : Cash and cash equivalents Particulars			Amount in ₹ lakhs
a dealars		As at	As at
Cash on hand		March 31, 2021	March 31, 2020
Balances with banks -current accounts		0.17	1.38
Total		979.66 979.83	474.76
	8 <b>4</b>	979.03	476.14
Note 9 :Loans (current)		<i>F</i>	Mount in ₹ lakhs
Particulars		As at	As at
(Unsecured, considered good unless otherwise stated)		March 31, 2021	March 31, 2020
Loans to employees		4.00	12.00
Total		4.88	12.89
	(=	4.88	12.89
Note 10 : Other financial assets (current)		A	mount in ₹ lakhs
Particulars		As at	As at
		March 31, 2021	March 31, 2020
(Unsecured, considered good unless otherwise stated)			
Security deposit		1.00	1.00
Claim receivables	-	38.62	<u>527</u>
lotal .	=	39.62	1.00
Note 11 : Other current assets		А	mount in ₹ lakhs
Particulars		As at	As at
		March 31, 2021	March 31, 2020
Unsecured, considered good unless otherwise stated) repaid expenses			
alances with government authorities		5.81	22.37
ales tax appeal		152) 	1,701.28
			13.12
		13.12	5 <u>2</u> 0
Less a Flovision made during the year / w/		(13.12)	
dvances to suppliers		1,595.97	212.24
dvances to employees	-	0.01	2.66
dvances to suppliers dvances to employees Fotal	197 =	1,601.79	1,951.67
13			
Pro 15			

Note 12 : Equity share capital

(₹ in lakhs, except otherwise stated)

	As at March 31,	2021	As at March 31, 2	020
Particulars	Number of shares	Amount	Number of shares	Amount
(a) Share capital				
(i) Authorised capital				
Equity shares of ₹ 2 each	3,25,00,000	650.00	3,25,00,000	650.00
	3,25,00,000	650.00	3,25,00,000	650.00
(ii) <u>Issued capital</u>				
Equity shares of ₹ 2 each	3,04,00,000	608.00	3,04,00,000	608.00
	3,04,00,000	608.00	3,04,00,000	608.00
iii) Subscribed and fully paid up capital				
Equity shares of ₹ 2 each with voting rights	3,04,00,000	608.00	3,04,00,000	608.00
	3,04,00,000	608.00	3,04,00,000	608.00

(b) Reconciliation of the number of shares and amount outstanding at the beginning and at the end of the reporting period:

Particulars	As at March 31, 2021		As at March 31, 2020	
	Number of shares	Amount	Number of shares	Amount
Equity shares with voting rights				
Outstanding at the beginning of the year	3,04,00,000	608.00	2,77,00,000	554.00
Add: Issued during the year			27,00,000	54.00
Outstanding at the end of the year	3,04,00,000	608.00	3,04,00,000	608.00

#### (c) Detail of shareholder holding more than 5% shares of the Company: \*

Name of shareholder	As at March 3	1, 2021	As at March 31, 2020	
	Number of shares held	% of holding	Number of shares held	% of holding
Saket Agarwal			35,48,321	11.67
Shri Lakshmi Metal Udyog Limited (Holding Company)	1,69,70,000	55.82	1,54,60,000	50.86

#### (d) Rights, preferences and restrictions attached to equity shares

The Company has one class of equity shares having a par value of ₹ 2 per share. Each shareholder is eligible for one vote per share. In the event of liquidation, the equity shareholders are eligible to receive the remaining assets of the Company, after distribution of all preferential amount, in proportion of their shareholding

(e) During the quarter ended December 31, 2018, Shri Lakshmi Metal Udyog Limited ('SLMUL'), a wholly owned subsidiary of the APL Apollo Tubes Limited entered into a share purchase agreement for the acquisition of 80,30,030 equity shares and options attached to 43,00,000 warrants of Apollo Tricoat Tubes Limited ('the Company'). Pursuant to the said agreement, SLMUL made an open offer, which got completed on February 01, 2019. During the offer period, SLMUL acquired 13,25,000 equity shares from open market and 15,36,209 equity shares were tendered under open offer, aggregating to 28,61,209 equity shares, representing 10.33 % of the paid up share capital of the Company as on March 31, 2019. During the quarter ended June 30, 2019, SLMUL, under the above Share purchase agreement completed the acquisition of 80,30,030 equity shares and options attached to 43,00,000 warrants of the Company. Further the warrants were converted into equity shares. On completion and transfer of shares on June 17, 2019, SLMUL, held 1,51,91,239 equity shares representing 50.56% of paid up share capital of the Company. Accordingly, the Company became a subsidiary of SLMUL with effect from June 17, 2019.

Subsequent to June 17, 2019, SLMUL further acquired 17,78,761 equity shares of the Company. As at March 31, 2021, SLMUL holds 1,69,70,000 equity shares representing 55.82% of paid up share capital of the Company.

### Note 13 : Other equity

13 : Other equity		Amount in ₹ lakhs
Particulars	As at	As at
	March 31, 2021	March 31, 2020
ecurities premium	14,042.00	14,042.00
etained earnings	15,745.59	5,274.76
apital reserve	30.00	30.00
hare warrants outstanding account		
lotal	29,817.59	19,346.76
		Amount in ₹ lakhs
articulars	As at	As at
	March 31, 2021	March 31, 2020
ecurities premium		
alance at the beginning of the year	14,042.00	10,856.00
dd: addition during the year	,	3,186.00
alance at the end of the year	14,042.00	14,042.00
etained earnings		
alance at the beginning of the year	5,274.76	1 050 00
dd: addition during the year	10,470-83	1,050.00
alance at the end of the year		4,224.76
and the are the end of the year	15,745.59	5,274.76
apital reserve		
alance at the beginning of the year	30.00	
dd: addition during the year		30.00
alance at the end of the year	30.00	30.00
hare warrants outstanding account		
alance at the beginning of the year		
		840.00
ess: share issued during the year		(840.00)
alance at the end of the year	(*)	

#### Nature and purpose of reserves

6

(i) Securities premium: Securities premium is used to record the premium on issue of shares. The reserve is utilised in accordance with the provisions of the Indian Companies Act, 2013 ("the Companies Act").

(ii) Retained earnings: It represents unallocated / undistributed profits of the Company. The same is available for distribution,

(iii) Capital reserve: Accumulated capital surplus not available for distribution of dividend and expected to remain invested permanently.

(iv) Items of other comprehensive income : It represents profits / (loss) of the Company which will not be reclassified to statement of profit or loss.

(v) Share warrants outstanding accounts Share warrant issued in earlier years were converted into equity shares.

8

Note 14 : Borrowings (non-current) Particulars		Amount in ₹ lakhs		
(a) Term loan:	As at March 31, 2021	As at March 31, 2020		
- From bank Secured (refer note below) Total	4,898.91 <b>4,898.91</b>	9,820.00 <b>9,820.00</b>		
Particulars	As at March 31, 2021	2021	Al As at March 31 2020	Amount in ₹ lakhs
	Non-current borrowing	Current maturities of non-current	Non-current borrowing	
Term loan from bank are secured as follows:		borrowings		non-current borrowings
Term Ioan -1				
Term loan facilities are secured by first charge through equitable mortgage of the Company lar d and building situated at Dujana, Dadri, Gautam Budhha Nagar, Uttar Pradesh. Term loan facilities are secured by "irs: charge on building and second charge on land situated at Malur, Kolar, Karnataka. Term Loan facilities are further æcured by way of first charge on entire present and future movable property, plant and equipment of the Company situated a: Dujana, Dadri, Gautam Budhha Nagar, Uttar Pradesh. Term Loan facilities are further æcured by way of first charge on entire present and future movable property, plant and equipment of the Company situated a: Dujana, Dadri, Gautam Budhha Nagar, Uttar Pradesh and Malur, Kolar, Karnataka. Credit facilities are further æcured by vecord charge on the entire present and future current assets of the Company, by personal guarantee of Mr. Sanjay Gupta and corporate guarantee of APL Apollo Tubes Limited ultimate holding Company. The loan outstanding s "apayable in 19 quarterly with MCLR) (March 31, 2020; 9.35% p.a. (linked with 1 year MCLR)).	3,750.00	1,000.00	5,070.00	730.00
Term loan facilities are secured by first charge through equitable mortgage of the Company lard and building situated at Define Date. Date: Gautam Budhha Nagar, Uttar Pradesh. Term loan facilities are secured by first charge on building and stuated at Reference on land situated at Malur. Kolar, Karnataka. Term Loan facilities are secured by first charge on building and second charge on land situated at Malur. Kolar, Karnataka. Term Loan facilities are further =>ct.red by way of first charge on entire present and future movable property, plant and equipment of the Company situated at Dujana, Dadri, Gautam Budhha Nagar, Uttar Pradesh and Malur, Kolar, Karnataka. Credit facilities are further =>ct.red by way of first charge on the puck and future current assets of the Company. by personal guarantee of Mr. San, ay Gupta and corporate guarantee of APL Apollo Tubes Limited ultimate holding Company. The loan outstanding is re_rayable in 9 unequal half yearly installments commencing from May 2021 and ending in May 2025, Applicable rate of nterest is 7.25% p.a. (linked with 6 month MCLR) (March 31, 2020; 9.35% p.a. (linked with 1 year MCLR)).	1,145.72	302.86	4,750.00	250.00
Vehicle loan from bank are secured as follows:				
Vehicle Loan is secured by way of hypothecation of respective vehicle and repayable in 36 monthly installments commencing from February 2021. As on March 31, 2021 there were 34 installments ourstanding. Applicable rate of interest is 7.75% p.a.	3.19	1.56		•
Note 15 : Lease liabilities (non-current)	4	Amount in ₹ lakhs		
On account of	As at March 31, 2021	As at March 31, 2020		
- Building -Vehicle Total	a Ka	0.85 2.75 <b>3.60</b>		
Note 16 : Provisions (non- current)		Amount in ₹ lakhs		
Provision for gratuity (refer note 40)	As at March 31, 2021 40.42 47.21 87.63	As at March 31, 2020 14.72 13.65 28.37		

NOK & CO WTANT5 CHARTERED Provision for compensated absences Provision for gratuity (refer note 40) Total

Note 17 : Deferred tax liabilities / assets (net)

1.	
are	
liabilities ;	
and	
assets a	
tax	
deferred	
of	
ponent	
B	ilars
(a)	Particu

Amount in ₹ lakhs

		As at		
(i) Deferred tax liabilities on account of :	March 31, 2021	March 31, 2020		
<ul> <li>Property, plant and equipment and intangible assets</li> <li>Total deferred tax liabilities (A)</li> </ul>	1,244.50 1.244.50	776.77 776 77		
(ii) Deferred tax assets on account of :				
- Provision for sales tax	28.72	9.66		
Total deferred tax assets (B)	3.30 32 02			
Deferred tax liabilities (net)[A-B]	1,212.48	767.11		
(b) <u>Movement in deferred tax liabilities / asset</u>				
Particulars	As at	Reconniced in	Descripted in Lt.	Amount in ₹ lakhs
	March 31, 2019	profit and loss	comprehensive income	As at March 31, 2020
Deferred tax liabilities (A)				
Property, plant and equipment and intangible assets	122.25	654.52		365
- 200	122.25	654.52		776.77
Deferred tax assets (B)				
Provision for employee benefit expenses	1 47	7 66		
Minimum alternate Tax Total	72.78	(72.78)		9.66
	74.25	(65.12)	0.53	9.66
Deferred tax liabilities (Net - A-B)	40.00			
	40.00	/19.64	(0.53)	767.11
Movement in deferred tax liabilities / asset				Amount in F 1-1-1
Particulars	As at	Recognised in	Recognised in other	Amount in c lakins As at
	Marcn 31, 2020	profit and loss	comprehensive income	March 31, 2021
<b>Deferred tax liabilities (A)</b> Property, plant and equipment and intangible assets	77.977	24 734	0	
Total	776.77	467.73		1,244.50
Deferred tax assets (B)				
Provision for employee benefit expenses Provision for sales Tay	9.66	8.78	10,18	28.72
Total	99.66	3.30		3.30
		22.4	01'01	32.02

Note (i) : Refer note 35 for effective tax reconciliation Deferred tax liabilities (net - A-B)

provides for the concessional tax rate of 22% plus applicable start and cess (totaling to 25.17%). Accordingly, the Company has recognised provision for income-tax for the year ended March 31, 2020 and March 31, 2021 basis the revised rates. Note (ii) : In previous year, the Company has decided to opt for the new tax regime announced by the Government of India and avail the benefit of Section 115BAA of the Income Tax Act. This

1,212.48

9,66 767.11

(10.18)

455.65

OUNTANTS +

Note 18 : Other non-current liabilities		Amount in ₹ lakhs
Particulars	As at	As at
	March 31, 2021	March 31, 2020
Deferred income*	. 2,073.81	1,686.93
	2,073.81	1,686.93

\*Deferred income arises in respect of import of capital goods without payment of custom duty under Export Promotion Capital Goods Scheme. (refer note 39)

Note 19 : Borrowings (current)		Amount in ₹ lakhs
Particulars	As at	As at
	March 31, 2021	March 31, 2020
Loan repayable on demand		
- From bank (Secured)		
Cash credit		456.48
Fotal		456.48

Cash credit and working capital facilities of Apollo Tricoat Tubes Limited from banks are secured by first pari passu charge on entire present and future current assets and second charge on entire present and future property, plant and equipment of the manufacturing unit situated at Dujana, Dadri, Gautam Budhha Nagar, Uttar Pradesh and Malur, Kolar, Karnataka. Credit facilities are further secured by personal guarantee of the Mr. Sanjay Gupta and Mr. Rahul Gupta (Managing director of Apollo Tricoat Tubes Limited) and corporate guarantee of APL Apollo Tubes Limited, the ultimate holding Company. Applicable rate of interest is 8.55% 9.35% p.a (March 31, 2020: 9.35% - 10.00% p.a.).

Note 20 : Trade payables		Amount in ₹ lakhs
Particulars	As at	As at
	March 31, 2021	March 31, 2020
Outstanding dues to micro and small enterprises (refer note a)	80.40	
Outstanding dues of creditors other than micro enterprises and small enterprises	3,309.11	11,243.12
Total	3,389.51	11,243.12

The amount due to micro and small enterprises as defined in "The Micro, Small and Medium Enterprises Development act, 2006" has been determined to the extent such parties have been identified on the basis of information available with the Company. The disclosures relating to Micro and Small Enterprises are as below:

Note a		Amount in ₹ lakhs
Particulars	As at	As at
	March 31, 2021	March 31, 2020
(i) The principal amount and the interest due thereon remaining unpaid to any supplier as at the end of each		
accounting year		
-Principal amount due to micro and small enterprise	80.40	-
-Interest due on above		-
(ii) The amount of interest paid by the buyer in terms of section 16 of the MSMED Act, 2006 along with the		-
amounts of the payment made to the supplier beyond the appointed day during each accounting year		
(iii) The amount of interest due and payable for the period of delay in making payment (which have been paid but	<i>ω</i>	
beyond the appointed day during the year) but without adding the interest specified under the MSMED Act, 2006	-	-
(iv) The amount of interest accrued and remaining unpaid at the end of each accounting year	×	()#C
(v) The amount of further interest remaining due and payable even in the succeeding years, until such date when		
the interest dues as above are actually paid to the small enterprise for the purpose of disallowance as a	Ê	-
deductible expenditure under section 23 of the MSMED Act, 2006		

### Note 21 : Lease liabilities (current)

Total

Note 21 : Lease liabilities (current)		Amount in ₹ lakhs
Particulars	As at	As at
	March 31, 2021	March 31, 2020
On account of		
- Building (refer note 37)	2.81	1.93
- Vehicle (refer note 37)	2.90	3.47
Total	5.71	5.40
Note 22 : Other financial liabilities (current)		Amount in ₹ lakhs
Particulars	As at	As at
	March 31, 2021	March 31, 2020
Current maturities of long term debts (refer note 14)	1,304.42	980.00
Capital creditors	162.73	154.42
Interest accrued but not due	43.16	25.64
Total	1,510.31	1,160.06
Note 23 : Other current liabilities (current)		Amount in ₹ lakhs
Particulars	As at	As at
	March 31, 2021	March 31, 2020
Statutory dues payable	998.47	66.29
Advance from customers	730.31	60.17
Advance from employees	0.76	0.24
Deferred income**	112.74	93.14

\*\*Deferred income arises in respect of import of capital goods without payment of custom duty under Export Promotion Capital Goods Scheme. (refer note 39)

1,842.28

219.84

Note 24 : Provisions (current)		Amount in ₹ lakhs
Particulars	As at	As at
	March 31, 2021	March 31, 2020
Provision for compensated absences	5.76	9.82
Provision for gratuity (refer note 40)	20.34	0.16
Total	26.10	9.98
Note 25 : Current tax liabilities (net)		Amount in ₹ lakhs
Particulars	As at	As at
24 (8)	March 31, 2021	March 31, 2020
Provision for tax (net of prepaid taxes ₹ 2,862.61 lakhs, March 31, 2020 ₹ 811.48 lakhs)	170.08	151.89
Total	170.08	151.89
TARE ACCOUNTING 201		

Note 26 : Revenue from operations		Amount in ₹ lakhs
Particulars	For the year ended	For the year ended
	March 31, 2021	March 31, 2020
Sale of products	1,41,077.99	63,711.51
Other operating revenue *	6,203.06	2,613.55
Total	1,47,281.05	66,325.06

## Disclosure on revenue pursuant to Ind AS 115- Revenue from contract with customers:

(i) Reconciliation of revenue recognised with contract price : Particulars	For the years and ad	Amount in ₹ lakhs
- differences	For the year ended	For the year ended
Contract price	March 31, 2021	March 31, 2020
Adjustments for:	1,44,500.22	65,495.09
Discount and incentives	(3,422.23)	(1,783.58)
Revenue from operations	1,41,077.99	63,711.51
		03,711,51
(ii) Change in the contract liabilities balances during the year are as follows:		Amount in ₹ lakhs
Particulars	For the year ended	For the year ended
	March 31, 2021	March 31, 2020
Balance at the beginning of the year	60.17	
Addition during the year	730.31	60.17
Revenue recognised during the year	(60.17)	
Balance at the closing of the year	730.31	60.17
* Other operating revenue		Amount in ₹ lakhs
Particulars	For the year ended	For the year ended
	March 31, 2021	March 31, 2020
Sale of scrap	4,115.39	2,248.48
Job work	2,087.67	365.07
Total	6,203.06	2,613.55
Note 27 : Other income		Amount in ₹ lakhs
Particulars	For the year ended	For the year ended
	March 31, 2021	March 31, 2020
		17.73
Profit on foreign currency transactions (net)	53.12	2
nterest income - fixed deposit with banks Profit on foreign currency transactions (net) discellaneous income* Total		96.24

\* Miscellaneous income includes unwinding of deferred income ₹ 102.47 lakhs (March 31, 2020 ₹ 79.19 lakhs)

For the year ended	For the year ended
March 31, 2021	March 31, 2020
4,526,32	657.11
1,19,160.18	59,838.88
2,678.96	4,526.32
1,21,007.54	55,969.67
	March 31, 2021 4,526.32 1,19,160.18 2,678.96

		Amount in ₹ lakhs	
Particulars	For the year ended	For the year ended	
	March 31, 2021	March 31, 2020	
Inventories at the end of the year:			
Finished goods	3,065,14	2,217,43	
Rejection and scrap	75.25	149.92	
	3,140.39	2,367.35	
Inventories at the beginning of the year:		-	
Finished goods	2,217,43	114.93	
Rejection and scrap	149.92	16.72	
	2,367.35	131.65	
Total	(773.04)	(2,235.70)	

Hote bo T Employee bellents expense		Amount in ₹ lakhs
Particulars	For the year ended	For the year ended
	March 31, 2021	March 31, 2020
Salaries and wages	1,821.89	1,154.43
Contribution to provident and other funds	66.09	46.30
Staff welfare expenses	16.64	11.00
Total	1,904.62	1,211.73
	-	

During the year, the Company recognized an amount of ₹ 248.20 lakhs (Year ended March 31, 2020 ₹ 174.19 lakhs) as remuneration to key managerial personnel. The details of such remuneration is as below

Total	248.20	174.19
<ul> <li>Other long term employee benefits</li> </ul>	21.76	0.88
- Post employment benefits	6.99	9.01
- Short term employee benefits	219.45	164.30

Note 31 : Finance costs		Amount in ₹ lakhs
Particulars	For the year ended March 31, 2021	For the year ended March 31, 2020
(a) Interest expense :		
· Term loan	554.20	341.83
Interest on cash credit	54.67	99.59
delayed payment of income tax	52.45	20.00
On account of Ind AS 116 "Leases" (refer note 37)	0.55	1.02
(b) Other borrowing costs	308.41	158,66
fotal	970.28	601.10

For the year ended March 31, 2021	such as the market of
March 31 2021	Marsh 21 2020
	March 31, 2020
1,619.35	983.85
16.20	11.79
17.19	17.27
1,652.74	1,012.91
	16.20 17.19

Note 33 : Other expenses Particulars	For the year and ad	Amount in ₹ lakhs
	For the year ended	For the year ended
Consumption of stores and spare parts	March 31, 2021	March 31, 2020
Power and fuel	2,489.40	576.07
Rent expense (refer note 37)	2,016.11	1,010.53
Legal and professional charges*	0.42	0.15
Repair and maintenance:	61.22	64.87
-Building	16.26	
-Plant and machinery	16.36	-
Others	125.30	÷
Insurance expenses	74.19	11.36
Rates and taxes	26.81	3.55
Freight outward	14.17	14.10
	2,977.50	1,408.62
Advertisement and sales promotion	99.39	77.46
Job work charges	11.48	25.91
Corporate social responsibility expenses (refer note 34)	48.52	1
Loss on foreign currency transactions (net)	22	0.90
Travelling and conveyance	7.94	30.82
Security services	54.78	27.03
Director sitting fee	16.50	9.32
Management support services	357.06	505.85
Miscellaneous expenses	376.30	188.97
Total	8,773.45	3,955.51
*Legal and professional charges include auditor's remuneration as follows:		
To Statutory auditors		
For audit (including quarterly reviews)	14.00	1.00

For taxation matters For GST audit For reimbursement of expenses

#### Note 34 : Corporate social responsibility

As per section 135 of the Companies Act, 2013 and rules therein, the Company is required to spend at least 2% of average net profit of past three years towards Corporate Social Responsibility (CSR). Details of CSR Expenditure as required by the Management are as follows :

1.00

0.50

0.18

÷

0.08

		Amount in ₹ lakhs
Particulars	For the year ended March 31, 2021	For the year ended March 31, 2020
Gross amount required to be spent by the Company during the year Amount spent during the year on the following:	48.52	10.51
(a) Construction/acquisition of any asset	3¥3	14 C
(b) On purposes other than (a) above	41.00	-
Total	41.00	-

Consequent to the Companies (Corporate Social Responsibility Policy) Amendment Rules, 2021 ("the Rules"), the Company has transferred the unspent amount of ₹ 8.00 lakhs to a separate bank account subsequent to the balance sheet date.

	Amount in ₹ lakhs
For the year ended	For the year ended
March 31, 2021	March 31, 2020
3,024,91	977.85
	577105
	977.85
455.65	719.64
3,424.00	1,697.49
	March 31, 2021 3,024.91 (56.56) <b>2,968.35</b> 455.65

Reconciliation of tax expense and the accounting profit multiplied by India's tax rate for the year ended March 31, 2021:

1	or the year ended	For the year ended
	March 31, 2021	March 31, 2020
	13,925,10	5,923,81
	25,17%	25.17%
	3,504.67	1,490.91
	31.29	209.69
		(33.49)
	(1.81)	(00110)
		30.38
	3,480.56	1,697.49
	24.99%	28.66%
	14	March 31, 2021 13,925.10 25.17% 3,504.67 31.29 (1.81) (53.59) 3,480.56



#### Note 36 : Earnings per share Particulars

Particulars	Year ended	Year ended
	March 31, 2021	March 31, 2020
Basic and diluted earnings per share		
Profit attributable to equity shareholders- (A)	1,05,01,09,849	42,26,31,600
Equity shares outstanding at the beginning of the year	3,04,00,000	2,77,00,000
Add: Weighted average number of equity shares issued during the year	-	27,00,000
The weighted average number of equity shares outstanding during the year- (B)	3,04,00,000	3,04,00,000
Basic and diluted earnings per share of ₹ 2/- each (March 31, 2020: ₹ 2/- each)- (A) / (B)	34.54	14.01

Amount in ₹ lakhe

The Company does not have any potential equity shares and thus, weighted average number of equity shares for computation of basic earnings per share and diluted earnings per share remains same.

### Note 37 : Disclosure on lease transactions pursuant to Ind AS 116 - Leases

Effective April 1, 2019, the Company adopted Ind AS 116 "Leases" and applied the standard to all lease contracts existing on April 1, 2019 using the modified retrospective method. Consequently, the Company recorded the lease liability at the present value of the lease payments discounted at the incremental borrowing rate and the right of use asset at its carrying amount as if the standard had been applied since the commencement date of the lease.

On transition, the adoption of the new standard resulted in recognition of 'right of use' asset of ₹13.64 crore and a lease liability of ₹9.00 lakhs. The effect of this adoption was insignificant on the profit before tax, profit for the period and earnings per share. Ind AS 116 results in an increase in cash inflows from operating activities and an increase in cash outflows from financing activities on account of lease payments.

The following is the summary of practical expedients elected on initial application:

- Applied a single discount rate to a portfolio of leases of similar assets in similar economic environment with a similar end date

- Applied the exemption not to recognize right of use assets and liabilities for leases with less than 12 months of lease term on the date of initial application

- Excluded the initial direct costs from the measurement of the right of use asset at the date of initial application

The Interest rate applied to lease liabilities as at April 01, 2019 is 9% p.a.

The Company's lease asset classes primarily consist of leases for land and office premises that can be renewed after the mutual agreement of both the parties,

Each lease generally imposes a restriction that, unless there is a contractual right for the Company to sublet the asset to another party, the right of use assets can only be used by the Company. Leases are either non cancellable or may only be cancelled by incurring a substantive termination fee. For leases over office buildings and factory premises the Company must keep those properties in a good state of repair and return the properties in their original condition at the end of the lease.

Following are the changes in the carrying value of right of use assets for the year ended March 31, 2021 and March 31, 2020:

Year ended March 31, 2020	ehicle	Total
Year ended March 31, 2020	ehicle	
Gross carrying amount		
Opening gross carrying amount	-	(A)
	11.14	1,381.12
Deletions		120
Closing gross carrying amount1,365.95 4.03 1	1.14	1,381.12
Accumulated depreciation		
Opening accumulated depreciation		
	(1,38)	(17.27)
	1.38)	(17.27)
Net carrying amount as on March 31, 2020 1,351.93 2.16	9.76	1,363.85
Year ended March 31, 2021		
		1 201 12
Additions for the year	11.14	1,381.12
	1.14	1,381.12
Accumulated depreciation		
(100) (100)	1.38)	(17.27)
	1.37)	(17.19)
Closing accumulated depreciation (27.98) (3.73) (2	2.75)	(34.46)
Net carrying amount as on March 31, 2021 1,337.97 0.30	8.39	1,346.66

The aggregate depreciation expense on right of use assets is included under depreciation and amortization expense in the Statement of profit and loss.

The following is the break-up of current and non-current lease liabilities as at March 31, 2021 and March 31, 2020;

		Amount in ₹ lakhs
Particulars	As at	As at
	March 31, 2021	March 31, 2020
Current lease liability	5.71	5.40
Non-current lease liability	2	3.60
Total	5.71	9.00
Particulars		Amount in ₹ lakhs
Particulars		
	As at	As at
	March 31, 2021	March 31, 2020
Balance at the beginning	9.00	13.38
Finance cost incurred during the period	0.55	1.02
Payment of lease liabilities	(3.84)	(5.40)
Balance at the end	5.71	9.00

The table below provides details regarding the contractual maturities of lease liabilities as at March 31, 2021 and March 31, 2020:

			Amount in ₹ lakhs
	Α	s at March 31, 2021	
Particulars	Lease payments	Finance charges	Net present value
Less than one year	5.82	0.11	5.71
One to five years		2	
More than five years		2	-
Total	5.82	0,11	5.71
			Amount in ₹ lakhs
	Α	s at March 31, 2020	)
Particulars	Lease payments	Finance charges	Net present value
Less than one year	5.97	0.57	5.40
One to five years	3.71	0.11	3.60
More than five years			5100
Total	9.68	0.68	9.00

Total cash outflow pertaining to leases during the year ended March 31, 2021 is ₹ 3.84 lakhs (March 31, 2020 ₹ 5.40 lakhs)

The Company does not face a significant liquidity risk with regard to its lease liabilities as the current assets are sufficient to meet the obligations related to lease liabilities as and when they fall due.

Rental expense recorded for short-term leases is ₹ 0.42 lakh for the year ended March 31, 2021 (March 31, 2020 ₹ 0.15 lakh).

Rental income on assets given on operating lease is ₹ 24.00 lakhs for the year ended March 31, 2021 (March 31, 2020 ₹ 12.53 lakhs).

#### Note 38 : Related party disclosures (as per Ind AS 24)

#### **Details of related parties:**

#### (a) Details of related parties :

(i) Ultimate Holding Company

- (ii) Holding Company
- (iii) Fellow Subsidiary

(iv) Key Management Personnel (KMP)

(with whom transactions have taken place during the year)

(v) Relative of KMP

(with whom transactions have taken place during the year)

(vi) Enterprises significantly influenced by KMP and their relatives (with whom transactions have taken place during the year)



#### Name of related parties

APL Apollo Tubes Limited (w.e.f. June 17, 2019)	
Shri Lakshmi Metal Udyog Limited (w.e.f. June 17, 2019)	
Apollo Metalex Private Limited (w.e.f. June 17, 2019)	
APL Apollo Building Products Private Limited	
Mr. Rahul Gupta (Managing Director )	
Mr. Romi Sehgal (Whole Time Director) (w.e.f. February 01, 2020)	
Mr. Vinay Gupta (Director) (w.e.f. October 23, 2020)	
Mrs. Megha Gupta (upto October 23, 2020)	
Mr. Nandlal Bansal (Chief Financial Officer )	
Mrs. Surbhi Arora (Company Secretary)	
Mrs. Saroj Rani Gupta (Grandmother of Mr. Rabul Gupta)	
Mrs. Neera Gupta (Mother of Mr. Rahul Gupta)	
Mrs. Vandana Gupta (Wife of Mr. Vinay Gupta)	
APL Infrastructure Private Limited	
Apollo Pipes Limited	
Apollo Metalex Private Limited (upto June 16, 2019)	
APL Apollo Tubes Limited (upto June 16, 2019)	
Shri Lakshmi Metal Udyog Limited (upto June 16, 2019)	

N,
ΞΞ
щĒ
는 등
Ξū
LIMIJ ATEM
BES LIMIT
L TUBES
<u><u> </u></u>
드 급
10
5 Z .
2₹
RICOAT TUE FINANCIAL
θE.
82
E C
0
-1 W
5 E
APOLLO TRICOAT NOTES TO FINAN
ΖŽ

Darticularo						40	Amount in # Inthe
	Ultimate Folding H Company	Hold ng Company	Fellow Subsidiary	Key Management Personnel (KMP)	Relatives of KMP		Total
(b) Transactions during the year						relatives	
Sale of goods (net of discounts)							
APL Apollo Tubes Limited	21,579.26	a	ı		į		
Shri Lakshmi Metal Udyog Limited	(11,C25.92)	(-)	$(\cdot)$	(-)	(-)	(1,321.74)	21,979.26 (12,347,66)
Anollo Matalay Driveta Limitad	(-)	(627.90)	(-)		(-)		411.88
			3.41	1	3	Ξ,	(07.70) 3 41
APL Infrastructure Private Limited	(-)	(- -	(1.74)	(-)	(-)	(-)	3.41 (1.74)
	(-)	(-)			Ŧ	0.26	0.26
	21,975.26	411.88	3.41			0.26	(-)
Sale of scrap (other operating revenue)	(11,025.92)	(627.90)	(1.74)	(-)	(-)	(1,321.74)	(12,977.30)
APL Apollo Tubes Limited	296.06	240		а	(a		
	(-)	(-)	(-)	(-)	(~)	5	296.06
	296.06 (-)	, 3	4				296.06
Sale of raw material (net of discounts)			(-)	(-)	(-)	<b>.</b>	(-)
APL Apollo Tubes Limited	8,276.75		36	9	ţ	7	
Shri Lakshmi Metal Udvod Limited	(2,494.56)	(-)	3	(-)	(-)		8,2/b./5 (7 494 56)
		5,126.54	E		3	-	5.126.54
Apollo Metalex Private Limited	[-]	(1/.7<0,1)	(-) 7 887 66	(-)	(-)	(325.15)	(1,377.86)
	(-)	(-)	(1,046.95)	.9	. 3		4,887.66
	8,276.75	5,126.54	4,887.66				18.290.95
Sale of property, plant and equipment	(2,494.56)	(1,052.71)	(1,046.95)	(-)	(-)	(325.15)	(4,919.37)
APL Apollo Tubes Limited	669.22		I				
Shri Lakshmi Metal Udvog Limited	(12.63)	(-)	(-)	(-)	_)		669.22 (12.83)
	-	01.0	,	1	ı	ı	0.10
Apollo Metalex Private Limited		(-)	(-) ろうし	(-)	(-)	(-)	(-)
	(-)	(-)	(1.95)	- (~)	-	-	2.25
	669,22	0.10	2.25				(66.1)
Sale of stores and spares	(22.83)	(-)	(1.95)	-	(-)	(-)	(14.78)
APL. Apollo Tubes Limited	23.50	ı	0	,	į	3	
Shri Lakshmi Metal IIdvoo Limitod	(-)	(-)	(-)	(-)	(-)	(-)	(-)
		3.21	¥.	а	9	1	3.21
Apollo Metalex Private Limited	Î	(-) -	(-) 13 00	(-)	(-)	(-)	(-)
	(-)	(-)	(06.0)	-	(-)	. :	13.00
Art Apollo bullaing Products Private Limited			1.00	10 10 10 10 10 10	1		1.00
UEB CI	1897	100		0	(-)	-	( <del>.</del> )
Contraction and a contraction of the contraction of	(-)	(-)	(0.90)	÷	-)	-	46.11 (0.90)
(& CO							

Particulars		Hold: an Canada	:			An	Amount in ₹ lakhs
	<b>n</b> >		renow Subsidiary	key Management Personnel (KMP)	Relatives of KMP	Enterprises significantly influenced by	Total
Purchase of property, plant and equipment						relatives	
APL Apollo Tubes Limited	478.70	st.					
Shri Lakshmi Metal Udyog Limited	(193.30)	(-)	(-)	(-)	(-)	(499.82)	478.70 (693.12)
	(-)	(49.97)			ao <sup>2</sup>		
Apollo Metalex Private Limited			4.60	<u>,</u>	-	(2.68)	(52.65)
Apollo Pipes Limited	: 	(-)	(201.84)	(-)	(-)	(18.43)	4.60 (220.27)
	(-)	-		3	1	0.60	0.60
	478.70		4.60	Ē.	() 	(-) U EU	(-)
Purchase of stock-in-trade (net of discounts)	(193.30)	(49.97)	(201.84)	(-)	-	(520.93)	(966.04)
APL Apollo Tubes Limited	274.45	3	,	,	ġ		
Shri Lakshmi Metal I Idvoo Timited	(83.19)	(-)	(-)	(-)	(-)	(-)	274.45
	. 3	0.41	a New		ç	, s	0.41
	274.45	0.41		E	Ē	(-)	(-)
Purchase of raw material (net of discounts)	(83.19)	(-	(-)	(-)	(- -	(-)	274.86 (83.19)
APL Apollo Tubes Limited	3,981.75	1	r	,	,		
Shri Lakshmi Metal Udyog Limited	(1,391.04)	(-) 807 13	-	(-)	(-)	(228.70)	3,981.75 (1,619.74)
	(-)	(5 404 60)				E	802.13
Apollo Metalex Private Limited	9		5,771.67	-,	-	(2, 131.27)	(7,535.96)
Apollo Pipes Limited	-	(-)	(4,306.24)	(-)	(-)	(10.06)	(4,316.30)
	, I			2,	.:	71	01
	3,981.75	802.13	5.771.67	(-) -	1	(7.04)	(7.04)
Purchase of stores and snares	(1,391.04)	(5,404,69)	(4,306.24)	(-)	Ĵ	(2,377.07)	10,555.55
APL Apollo Tubes Limited	8.10	4		5			
	(17.94)	(-)	(-)	(-)	(-)	(0 08)	8.10
snri Lakshmi Metal Udyog Limited	÷	2.29	5		2		62°C
Apollo Metalex Private Limited	-	(3.17)	(-)	(-)	(-)	(2.28)	(5.45)
	Ξ	. 3	10.50)	-			10.46
	8,10	2.29	10.46		-		(10.50) 20 85
Purchases of scrap	(17.94)	(3.17)	(10.50)	(-)	<u>·</u>	(3.26)	(34.87)
APL Apollo Tubes Limited	39.16		ą				
	(-)	(-)	(-)	-	(7)		39.16
	39.16	T	-		a		39.16
Management fee paid	Ĵ	(-)	(-)	-	(-)	Ĵ	(-)
	397.47	0	ł			į	
Shri I alschmi Motal I Iduar I imitad	(488.30)	(-)	(-)	(-)	(-)	(-)	(488.30)
	. :	(12 92)	(-)	e J	× C		
22-	397.47	-				(4.63)	(17.55)
2 CO	(488.30)	(12.92)	(-)	(-)	(-)	(4.63)	(505.85)
No.							

ICOAT TUBES LIMITED	<b>INANCIAL STATEMENTS</b>
O TRICO/	TO FINA
APOLL	NOTES

Particulars						Am	Amount in ₹ lakhs
	ב ה	понагид сомралу	Fellow Subsidiary	Key Management Personnel (KMP)	Relatives of KMP	Enterprises	Total
						influenced by KMP and their	
Management support service income						relatives	
APL Apollo Tubes Limited	30.70						
	(-)	(-)			e <sup>°</sup>	×	30.70
Shri Lakshmi Metal Udyog Limited		3.52	5,		-	(-)	Ĵ
Anglio Motolov Buitrata Hunter J	(-)	(-)	(-)	(-)	-		3.52
אטטוט וזבנמובא דוועמופ בוזחונפם	10	ĩ	6.19		Ĩ	5	(-) 9
		(-)	(-)	(-)	(~)	(-)	(-)
	30.00	3.52	6.19	jŧ		Ĩ.	40.41
Reimbursement of expenses	(-)	(-)	-	-	-)	(-)	(-)
APL Apollo Tubes Limited	1,617.55	a.					
	(553.46)	(-)	(1)			(+C 7)	1,617.55
	1,617.55					(TC'+)	(//./CC)
l oan taken	(553.46)	(-)	-	Ĵ	: :	(4.31)	CC./TO/T
APL Apollo Tubes Limited							
	6, <b>6</b> 00	<u>*</u>	er i	2003		÷	6,600
	6 600	3	-	Ē	(-)	(-)	(2,000)
	(2,000)		. 5	, :	. :	9	6,600
Loan paid off			E	(-)	<u>-</u>	(-)	(2,000)
APL Apollo Tubes Limited	6,600	ı	,	ж			
	(2,000)	Ξ	-)	(-)	-	(-)	6,600
	6,600.00		4	3			6 600
Rent income	(2,000)	-	(-)	(-)	<b>:</b>	Ĵ	(2.000)
APL Apollo Tubes Limited	00 70						
	24.00	. 1	л <sup>с</sup>	31		ĸ	24.00
	24.00	[-]		(-)	(-)	(3.00)	(12.53)
	(6.53)	(-)	(-)	5			24.00
Kent expense						(00.0)	( 55.21 )
Mrs vangana Gupta		9	16	e	0.21		0.21
Mrs. Neera Gimta	(-)	(-)	(-)	(-)	(-)	(-)	(-)
		,	3	3	0.48	41	0,48
Mrs. Saroj Rani Gupta	(	(-)	(-)	(-)	(0.48)	E	(0.48)
-	(-)	3	(-)	(-)	0.60		0.60
	T				1.29	<u>.</u>	(0.48)
Joh work eveneed	(- <u>-</u> )	(-)	(-)	(-)	(0.96)	(-)	(0.96)
APL Apollo Tubes Limited	į	9					
	(22,21)	(-)	3			¢	ж
Shri Lakshmi Metal Udyog Limited		1.22		(-)	5	(-)	(12.22)
	(-)	(-)	(-)	(-)	(-)	(-)	1.22
	Ľ	1.22			813		1.22
Job work income	(12.22)	<u>:</u>	(-)	(-)	(- -	(-)	(12.22)
APL Apollo Tubes Limited	77.55	•	ų	5.	79		L L T
2	(-)	(*)	(-)	(-)			(())
Shri Lakshmi Metal Udyog Limited 👔	' 1	2,010.12			Ē	-	(-) (-)
& C	(-)	(366.37)	(-)	(-)	(-)	(-)	(366.37)
101 IEI	77.55	2,010.12			1:00		2,087.67
18	(-·	( 700.37 )	(-)	(-)	-	(-)	(366.37)
COUNTANTS							

TED	
I MI	
J A	
CIAL S	
5 Z .	
TRICO	
0.0	
APOLI VOTE:	

Particulars	Illtimate Ha dina L	Indian Course	:			Am	Amount in ₹ lakhs
	ב ת		Fellow Subsidiary	Key Management Personnel (KMP)	Relatives of KMP	Enterprises significantly influenced by KMP and their	Total
Interest expense						relatives	
יי באיטייט ימסטא בווזוונכט	202.43	3			<u>a</u>		CV CVC
Shri Lakshmi Metal Udyog Limited	(127.25)	(-	-	(-)	(-)	(-)	(187.25)
Apollo Metalex Private   Imited	(-)	(76.40)	(-)	(-)	; ;	a C	101 327
			. <	a	a.		(04.07)
	202.43		(-)		Ξ	(19.63)	(19.63)
Import licence purchases	(187.25)	(76.40)	(-)	(-)	. :	(19.63)	202.43 (283.28)
APL Apollo Tubes Limited			1	ı			
	10/.6-1	0.	Ð,	(-)	(-)	(-)	(19.76)
Salarv	(15.76)	-	(-)	÷		. :	(19.76)
Mr. Rahul Gupta	3	э		00 06 1			
Mr Romi Sehnal	(-)	(~)	(-)	(120.00)	(~)		120.00
		*		95.95	16		95.95
Mr. Nandlal Bansal	E 🧌	÷.	<u>.</u>	(24.49)	(-)	(~)	(24.49)
Mrs. Surbhi Arora	(-)	(-)	(-)	(20.49)	(-)	- (-)	22.45 (20.49)
	(-)		. 3	9.80	ť	Ę	9.80
				248.20	(-)	Ţ	(9.21)
Director sitting fees paid	(-)	(-)	(-)	(174.19)	(-)	(-)	248.20 (174.19)
Mrs. Megha Gupta				ĩ			
	(-)	(-)	(-)	(0.55)	- (-)	. :	(U 55)
		. 3	. 5	(0 EE)		1	-
(c) Balances outstanding at the end of the year				(	<del>.</del>	(-)	(0.55)
<b>Trade receivables</b> APL Apollo Tubes Limited							
	(227.01)	(-)	- (-)		. :	3	
Shri Lakshmi Metal Udyog Limited	a.	54.02	í I	2	5	[-] 	(T0./22)
Apollo Metalex Private Limited	-	-	(-) 88 11	Ĵ	(-)	(-)	(-)
	3	(-)	(-)	. 3	(-)	- (0 33)	88.11
	(10 200)	54.02	88.11	a.	-	-	142.13
Trade payables	(10-27)	(-)	(-)	(-)	÷	(0.33)	(227.34)
APL Apollo Tubes Limited	, -	ji	à	P	r	X	ä
Shri Lakshmi Metal Udyog Limited	(-	-	(-)	( ) (	(-)	(-)	(~)
	(-)	(1,643.41)	(-)		-		(1 643 41)
Apollo Pipes Limited		1	Ē	: <u>,</u> 3		<u>R</u>	
19 10	Ē,	(-)	() 	E .	5	(1.07)	(1.07)
K & C	(-)	(1,643.41)	(-)	(-)	(-)	(1.07)	(1,644.48)
1 Pel							
(*·)) ····							

UNTANTS.

LLO TRICOAT TU ES TO FINANCIA	<b>BES LIMITED</b>	<b>L STATEMENTS</b>
	2	ES TO FINANCIAI

Particulars	Illtimate Heldine II					A	Amount in ₹ lakhs
	окилаке токалу нокале сомралу Сомралу	iolaing Company	Fellow Subsidiary	Fellow Key Management Relatives of Subsidiary Personnel (KMP) KMP	Relatives of KMP	Enterprises significantly influenced by KMP and their	Total
Advance from customer						relatives	
APL Apollo Tubes Limited	E52.50 (-)	, <sup>(-)</sup>			. (		562.50
	562.50 (-)		, 3	, 3		(-)	562.50
Notes :				C	-	(-)	(-)
(1) Figures in the bracket relates to previous year ended March 31, 2020.	131, 2020.						

(2) Amount of expense of gratuity and compensated absences is taken on acruarial basis.

(3) The term loan and other credit facilities of the Company are also securad by corporate guarantee of APL Apollo Tubes Limited, ultimate holding Company, personal guarantee of directors of the APL Apollo Tubes Limited, ultimate holding Company, personal guarantee of directors of the APL Apollo Tubes Limited, ultimate holding Company, personal guarantee of directors of the APL apollo Tubes Limited, ultimate holding Company, personal guarantee of directors of the APL



(This space has been intentionally left blank)

#### Note 39 : Contingent liabilities and commitments (to the extent not provided for)

#### (a) Contingent liabilities

Contingent liabilities for the year ended March 31, 2021 ₹ nil (March 31, 2020 ₹ nil)

#### (b) Commitments

(1) Estimated amount of contracts remaining to be executed on capital account and not provided for

	A	Amount in ₹ lakhs
Particulars	As at	As at
	March 31, 2021	March 31, 2020
Property, plant and equipment	1,312.74	2,250.07

(2) The Company has obtained EPCG (Export Promotion Capital Goods Scheme) licenses for importing the capital goods without payment of basic custom duty against submission of bonds.

The export obligation is to be fulfilled within a period of 6 years from the date of issuance of license. Under this scheme the Company has to achieve FOB value of exports which will be 6 times of duty saved. Accordingly the Company is required to export of FOB value of  $\gtrless$  14,230.32 lakhs (March 31, 2020  $\gtrless$  11,176.62 lakhs) against which the Company has saved a duty of  $\gtrless$  2,371.72 lakhs (March 31, 2020  $\gtrless$  1,862.77 lakhs).

(3) The Company does not have any other long term commitments or material non-cancellable contractual commitments /contracts.

#### Note 40 : Employee benefit plan

#### General description of the employee benefit plan

The Company has an obligation towards gratuity, unfunded defined benefit retirement plan covering eligible employees. The plan provides for lump sum payment to vested employees at retirement, death while in employment or on termination of the employment of an amount equivalent to 15 days salary payable for each completed year of service or part thereof in excess of six months in terms of Gratuity scheme of the Company or as per payment of Gratuity Act, whichever is higher. Vesting occurs upon completion of five years of service.

#### b. Plan typically exposes the Company to actuarial risks such as : investment risks, interest rate risk, longevity risk and salary risk.

#### Investment risk

The present value of the defined benefit plan liability (denominated in Indian Rupee) is calculated using a discount risk which is determined by reference to market yields at the end of the reporting period on government bonds.

#### Interest rate risk

A decrease in the bond interest rate will increase the plan liability; however, this will be partially offset by an increase in the return on the plan's debt .

#### Longevity risk

The present value of the defined benefit plan liability is calculated by reference to the best estimate of the mortality of plan participants both during and after their employment. An increase in the life expectancy of the plan participants will increase the plan's liability.

#### Salary risk

The present value of the defined plan liability is calculated by reference to the future salaries of plan participants. As such, an increase in the salary of the plan participants will increase the plan's liability.

No other post-retirement benefits are provided to the employees.

In respect of the plan in India, the most recent actuarial valuation the present value of the defined benefit obligation were carried out as at March 31, 2021 by an actuary. The present value of the defined benefit obligation, and the related current service cost and the past service cost, were measured using the projected unit credit method.

The Company has classified the various benefits provided to employees as under:

#### Defined contribution plans

The Company has a defined contribution plan in respect of provident fund. Contributions are made to provident fund in India for employees at the rate of 12% of basic salary as per regulations. The contributions are made to registered provident fund administered by the Government. The obligation of the Company is limited to the amount contributed and it has no further contractual nor any constructive obligation.

During the year, the Company has recognised the following amounts towards defined contribution plan in the Statement of Profit and Loss -

		Amount in ₹ lakhs
Particulars	For the year ended	For the year ended
	March 31, 2021	March 31, 2020
Employer's contribution to provident fund	60.14	42.75



#### в. Other long term benefits and defined benefit plans

Change in present value of obligation		Amount in ₹ lakhs
· · · · · · · · · · · · · · · · · · ·	Gratui	ty
Particulars	Year ended	Year ended
	March 31, 2021	March 31, 2020
Present value of obligation as at the beginning of the year	13.81	2.93
Interest cost	0.93	0.23
Service cost	12.65	8.56
Benefits paid	(0.34)	
Acquisition /Business Combination / Divestiture	0.05	-
Total actuarial loss on obligation	40.45	2.09
Present value of obligation as at the end of year	67.55	13.81

#### (ii) Liabilities recognized in the balance sheet

(ii)	Liabilities recognized in the balance sheet		Amount in ₹ lakhs
		Gratu	ity
(ii) (iii)	Particulars	As at	As at
		March 31, 2021	March 31, 2020
	Net defined benefit liability at the start of the year	13.81	2.93
	Total service cost	12.65	8.56
	Net interest cost	0.93	0.23
	Re-measurements	40.45	2.09
	Benefit paid directly by the enterprise	(0.34)	1.70
	Acquisition /Business Combination / Divestiture	0.05	
	Net liability recognized in balance sheet	67.55	13.81
	Recognized under:		
	Long term provision	47.21	13.65
	Short term provision	20.34	0.16
	Total	67.55	13.81
(iii)	Expense recognized in the statement of profit and loss		Amount in ₹ lakhs
		Gratu	ity
	Particulars	Year ended	Year ended
		March 31, 2021	March 31, 2020
	Service cost	12.65	8 56

	March 31, 2021	March 31, 2020
Service cost	12.65	8.56
Interest cost	0.93	0.23
Expense recognized in the statement of profit and loss	13.58	8.79
v) Other comprehensive income (OCI)		Amount in ₹ lakhs
	Gratu	ity
Particulars	For the year ended	For the year ended

For the year ended For the year ended March 31, 2021 March 31, 2020
tion 40.45 2.09

#### (v) Principal actuarial assumptions

The significant actuarial assumptions for gratuity and compensated absences	s are as follows:
---	-------------------

Particulars	Year ended	Year ended
	March 31, 2021	March 31, 2020
Discount rate per annum	7.09%	6.77%
Salary escalation rate per annum	8.00%	4.00%
Retirement age	60 Years	60 Years
Mortality tables	IALM [2012-2014]	IALM [2012-2014]
Employee turnover / Attrition rate		
18 to 30 Years	3.00%	3.00%
30 to 45 Years	2.00%	2.00%
Above 45 Years	1.00%	1.00%

#### (vi) Sensitivity analysis

The sensitivity of the defined benefit obligation to changes in the weighted principal assumptions is :

		Amount in ₹ lakhs		
	Gratu	Gratuity		
Particulars	Year ended March 31, 2021	Year ended March 31, 2020		
Discount rate	Haren 91, 1021	110101 017 2020		
Increased by 1%	(7.02)	(1.84)		
Decreased by 1%	8.83	2.28		
Salary escalation rate				
Increased by 1%	8.65	2.32		
Decreased by 1%	(7.02)	(1.90)		
Attrition rate	(***=*	(		
Increased by 1%	(1.18)	(0.08)		
Decreased by 1%	1.82	0.16		

### (vii) Maturity profile of defined benefit obligation

ACCOUNTANT

The weighted average duration of the defined benefit obligation is 19.77 years in case of gratuity. The expected maturity analysis of undiscounted gratuity is as follows: Amount in ₹ lakhs

	/	Amount in ₹ lakhs
Particulars	Year ended March 31, 2021	Year ended March 31, 2020
Less than a year	20,40	0.18
Between 1 - 2 years	0.64	0.24
Between 2 - 3 years	0.57	0.33
Between 3 - 4 years	2.41	0.48
Between 4 - 5 years	16.58	1.22
Beyond 5 years	51.46	1.22 29.26
Total S	92.06	31.71

#### Note 41 : Financial instruments

#### Financial instruments by category

The following tables presents the carrying value and fair value of each category of financial assets and liabilities as at March 31, 2021 and March 31, 2020.

Particulars	As	at March 3	1, 2021	As	at March 3	<u>Amount in ₹ lakhs</u> 31, 2020
	FVTPL	FVTOCI	Amortised cost *	FVTPL	FVTOCI	Amortised cost *
Financial assets - non current						
Security deposit	1 <del></del>	-	175.33	=	3	175.54
Financial assets - current						
Loans to employees	-	-	4.88	-	-	12.89
Trade receivables	-	-	1,162.51	-	-	3,794.21
Cash and cash equivalents	-	-	0.17	-	-	1.38
Balances with banks	-	-	979.66	-	-	474.76
Security deposit	-	-	1.00	-	-	1.00
Claim receivables	-	-	38.62	-	-	-
Total financial assets	-	-	2,362.17	-	-	4,459.78
Financial liabilities - non current						
Borrowings	-	-	4,898.91	-	-	9,820.00
Lease liabilities	-	-	-	-	-	3.60
Financial liabilities -current						
Borrowings	-	-	-	-	-	456.48
Trade payable	-	-	3,389.51	-	-	11,243.12
Lease liabilities	-	-	5.71	~	-	. 5.40
Current maturities of long term debts	-	-	1,304.42	-	-	980.00
Capital creditors	-	-	162.73	-	-	154.42
Interest accrued but not due		-	43.16	-	-	25.64
Total financial liabilities	-	-	9,804.44	-	_	22,688.66

#### Valuation technique to determine fair value

Cash and cash equivalents, other bank balances, trade receivables, loans, other current financial assets, trade payables, current borrowings and other current financial liabilities approximate their carrying amounts largely due to the short-term maturities of these instruments. The fair value of the financial assets and liabilities is the amount at which the instrument could be exchanged in a current transaction between willing parties, other than in a forced or liquidation sale.

The following methods and assumptions were used to estimate the fair values:

The fair values of the lease payments are determined by using discounted cash flow method using the appropriate discount rate. The discount rate is determined using other similar instruments incorporating the risk associated.

#### Fair value hierarchy

This section explains the judgements and estimates made in determining the fair values of the financial instruments that are (a) recognised and measured at fair value and (b) measured at amortised cost and for which fair values are disclosed in the financial statements. To provide an indication about the reliability of the inputs used in determining fair value, the Company has classified its financial instruments into the three levels prescribed under the accounting standard.

**Level 1:** Level 1 hierarchy includes financial instruments measured using quoted prices. This includes listed equity instruments that have quoted price. The fair value of all equity instruments which are traded in the stock exchanges is valued using the closing price as at the reporting period.

Level 2: The fair value of financial instruments that are not traded in an active market is determined using valuation techniques which maximise the use of observable market data and rely as little as possible on entity-specific estimates. If all significant inputs required to fair value an instrument are observable, the instrument is included in level 2.

Level 3: If one or more of the significant inputs is not based on observable market data, the instrument is included in level 3. This is the case for unlisted equity securities, security deposits included in level 3.

#### \*Assets and liabilities which are measured at amortised cost for which fair values are disclosed

All the financial asset and financial liabilities measured at amortised cost, carrying value is an approximation of their respective fair value.



#### Note 42 : Financial risk management objectives

The Company's activities expose it to market risk (including foreign currency risk and interest rate risk, liquidity risk and credit risk).

This note explains the sources of risk which the entity is exposed to and how the entity manages the risk :

The Company's risk management is carried out by a treasury department under policies approved by the Board of Directors. Company's treasury department identifies and evaluates financial risks in close co-operation with the Company's operating units. The Board provides principles for overall risk management, as well as policies covering specific areas.

#### (a) Market risk

Market risk is the risk of any loss in future earnings, in realisable fair values or in future cash flows that may result from a change in the price of a financial instrument. The value of a financial instrument may change as result of changes in interest rates, foreign currency exchange rates, equity price fluctuations, liquidity and other market changes. Future specific market movements can not be normally predicted with reasonable accuracy.

#### (i) Foreign currency risk

The Company's functional currency is Indian Rupees. The Company undertakes transactions denominated in the foreign currencies; consequently, exposure to exchange rate fluctuations arise. Volatility in exchange rates affects the Company's the costs of imports, primarily in relation to capital assets.

The Company has limited exposure to foreign currency risk and thereby it mainly relies on natural hedge. To further mitigate the Company's exposure to foreign currency risk, non-INR cash flows are continuously monitored.

#### Details on unhedged foreign currency exposures

(1) The year end foreign currency exposures that have not been hedged by a derivative instrument or otherwise are given below:

Currency	As at	As at
	March 31, 2021	March 31, 2020
Payables:		
USD	64,500.00	1.01.800.00
Equivalent amount in ₹ in lakhs	47.16	74.96
Advance paid to vendors:		
USD	1,79,082.26	9,01,870.63
Equivalent amount in ₹ in lakhs	136.17	619.86
EURO	16,994.77	1,44,906.22
Equivalent amount in ₹ in lakhs	15.05	113.94

#### Sensitivity

If INR is depreciated or appreciated by 0.5% vis-s-a-vis foreign currency, the impact thereof on the profit (after tax) of the Company are given below:

	A Impact on pro	<i>mount in ₹ lakhs</i> fit after tax
Particulars	As at	As at
	March 31, 2021	March 31, 2020
USD sensitivity		
INR/USD increases by 0.5%	(0.18)	(0.28)
INR/USD decreases by 0.5%	0.18	0.28

#### (ii) Interest rate risk

Interest rate risk is the risk that the fair value or future cash flows of a financial instrument will fluctuate because of changes in market interest rates. The Company is exposed to interest rate risk because funds are borrowed at both fixed and floating interest rates. Interest rate risk is measured by using the cash flow sensitivity for changes in variable interest rate. The borrowings of the Company are principally denominated in Rupees with a mix of fixed and floating rates of interest. The Company has exposure to interest rate risk, arising principally on changes in base lending rate and MCLR rates. The Company uses a mix of interest rate sensitive financial instruments to manage the liquidity and fund requirements for its day to day operations. The risk is managed by the Company by maintaining an appropriate mix between fixed and floating rate borrowings.

	A	mount in ₹ lakhs
Particulars	As at	As at
	March 31, 2021	March 31, 2020
Variable rate borrowings	6,198.58	11,256.48
Fixed rate borrowings	4.75	-
Total borrowings	6,203.33	11,256.48

As at the end of the reporting period, the Company had the following variable rate borrowings outstanding:

	Amount in ₹ lakhs	Amount in ₹ lakhs			
Particulars	Balance	% of total loans			
As at March 31, 2021		1			
Bank loans and Cash credit	6.198.58	99.92%			
As at March 31, 2020					
Bank loans and Cash credit	11,256.48	100%			

#### Sensitivity analysis for variable-rate instruments

Profit or loss (after tax) is sensitive to higher/lower interest expense from borrowings as a result of changes in interest rates.

	A Impact on prof	<i>mount in ₹ lakhs</i> it after tax
Particulars	Year ended	Year ended
	March 31, 2021	March 31, 2020
Interest rates – increases by 0. 5%	(23.19)	(42.12)
Interest rates – decreases by 0.5%	23.19	42.12



#### (b) Credit risk

Credit risk refers to the risk that a counterparty will default on its contractual obligations resulting in financial losses to the Company. The Company is exposed to credit risk from its operating activities (primarily trade receivables ) and from its financing activities, including deposits with banks, foreign exchange transactions and other financial instruments. The Company evaluates the credit worthiness of the customers based on publicly available information and the Company's historical experiences. The Company's exposure to its counterparties are continuously reviewed and monitored by the Chief Operating Decision Maker (CODM).

Credit period varies as per the contractual terms with the customers . No interest is generally charged on overdue receivables.

The Company directly reduces the gross carrying amount of a financial asset when the Company has no reasonable expectations of recovering a financial asset in its entirety or a portion thereof.

In respect of trade and other receivables, the Company is not exposed to any significant credit risk exposure to any single counterparty. Trade receivables consist of a large number of customers of various scales and in different geographical areas. Based on historical information about customer default rates, management considers the credit quality of trade receivables. In case the receivables are not recovered even after regular follow up, measures are taken to stop further supplies to the concerned customer. The company recognises lifetime expected credit loss on trade receivables using simplified approach.

Credit risk relating to cash and cash equivalent and restricted cash is considered negligible as counterparties are banks. The management considers the credit quality of deposits with such bank to be good and reviews the banking relationships on an on-going basis.

#### (C) Liquidity risk

The Company has a liquidity risk management framework for managing its short term, medium term and long term sources of funding vis-à-vis short term and long term utilization requirement. This is monitored through a rolling forecast showing the expected net cash flow, likely availability of cash and cash equivalents, and available undrawn borrowing facilities.

(i) Financing arrangements: The position of undrawn borrowing facilities at the end of reporting period are as follows:

	A	mount in ₹ lakhs
Particulars	As at	As at
	March 31, 2021	March 31, 2020
Floating rate	18,000.00	15,543.52
Nature of facility	Working Capital	Working Capital

(ii) Maturities of financial liabilities

The table below analyses the Company's all non-derivative financial liabilities into relevant maturity based on their contractual maturities.

The amounts disclosed in the table are the contractual undiscounted cash flows.

Contractual maturities of financial liabilities :- Particulars	Not later then a	4.4.5 5.1.1.1		ount in ₹ lakhs
Particulars	Not later than 1	1 to 5 years	5 years and	Total
	year		above	
Non-derivatives				
March 31, 2021				
Borrowings*	1,304.42	4,898.91	8	6,203.33
Lease liabilities*	5.71		-	5.71
Payable on purchase of property, plant and equipment	162.73	-		162.73
Trade payable	3,389.51	( <del>4</del> 0)	*	3,389.51
Interest accrued but not due on borrowings	43.16	(iii)		43.16
Total non-derivative liabilities	4,905.53	4,898.91		9,804.44
Non-derivatives				
March 31, 2020				
Borrowings*	1,436.48	8,490.00	1,330.00	11,256.48
Lease liabilities*	5.40	3.60	-	9.00
Payable on purchase of property, plant and equipment	154.42	-	-	154.42
Trade payable	11,243.12	-	-	11,243.12
Interest accrued but not due on borrowings	25.64	-	-	25.64
Total non-derivative liabilities	12,865.06	8,493.60	1,330.00	22,688.66

\* The amounts do not include interest payments.

#### Note 43 : Capital management

#### (a) Risk management

The Company being in a capital intensive industry ,its objective is to maintain a strong credit rating ,healthy capital ratios and establish a capital structure that would maximise the return to stakeholders through optimum mix of debt and equity.

The Company's capital requirement is mainly to fund its capacity expansion, repayment of principal and interest on its borrowing and strategic acquisitions. the principal source of funding of the Company has been, and is expected to continue to be, cash generated from its operations supplemented by funding from bank borrowings and the capital markets. The Company is not subject to any externally imposed capital requirements.

The Company regularly considers other financing and refinancing opportunities to diversify its debt profile , reduce interest cost and elongate the maturity of its debt portfolio, and closely monitors its judicious allocation amongst competing capital expansion projects and strategic acquisition, top capture market opportunities at minimum risk.

The Company monitors its capital using gearing ratio, which is net debt divided to total equity. Net debt includes, interest bearing loans and borrowing less cash and cash equivalents, bank balances other than cash and cash equivalents.



	A	mount in ₹ lakhs
Particulars	As at	As at
	March 31, 2021	March 31, 2020
Non current borrowing	4,898.91	9,820.00
Current maturities of non current borrowings	1,304.42	980.00
Current borrowings		456.48
Less :- cash and cash equivalents	(979.83)	(476.14)
Net debts	5,223.50	10,780.34
Total equity	30,425.59	19,954.76
Gearing ratio	0.17	0.54

Equity includes all capital and revenue reserves of the Company that are managed as capital.

#### . .. .

Particulars	As at	Cash flows	Interest expenses	As at
		cash nows	interest expenses	-
	March 31, 2019			March 31, 2020
Non-current borrowings	2,906.22	6,913.78	-	9,820.00
Current borrowings	2,547.36	(2,090.88)		456.48
Current maturities of non-current borrowings	103.13	876.87	3	980.00
Lease liabilities	13.38	(5.40)	1.02	9.00
Total liabilities from financing activities	5,570.09	5,699,77	1.02	11,256.48
	5,570.05	5,055.77	1.02	11,200.40
	5,570.05	5,055.77		mount in ₹ lakhs
Particulars	As at	Cash flows		
			A	mount in ₹ lakhs
	As at		A	<i>mount in ₹ lakhs</i> As at
Particulars	As at March 31, 2020	Cash flows	A	<u>mount in ₹ lakhs</u> As at March 31, 2021
Particulars Non-current borrowings	As at <u>March 31, 2020</u> 9,820.00	Cash flows (4,921.09)	A Interest expenses	<i>mount in ₹ lakhs</i> As at March 31, 2021
Particulars Non-current borrowings Current borrowings	As at <u>March 31, 2020</u> 9,820.00 456.48	<b>Cash flows</b> (4,921.09) (456.48)	A Interest expenses	<u>mount in ₹ lakhs</u> As at <u>March 31, 2021</u> 4,898.91

Note 45 :The Code on Social Security, 2020 ('Code') relating to employee benefits during employment and post-employment benefits received Indian Parliament's approval and Presidential assent in September 2020. The Code has been published in the Gazette of India and subsequently, on November 13, 2020, draft rules were published and stakeholders' suggestions were invited. However, the date on which the Code will come into effect has not been notified. The Company will assess the impact of the Code when it comes into effect and will record any related impact in the period the Code becomes effective.

Note 46: The Board of Directors of Apollo Tricoat Tubes Limited ("Company"), at its meeting on February 27, 2021, has considered and approved a draft scheme of amalgamation of the Company and Shri Lakshmi Metal Udyog Limited ("Shri Lakshmi") with APL Apollo Tubes Limited ("APL Apollo"), its ultimate holding Company and their respective shareholders and creditors, as may be modified from time to time ("Scheme"), under Sections 230 to 232 of the Companies Act, 2013. The Scheme is subject to receipt of approvals from the shareholders and creditors of the Company as may be directed by the National Company Law Tribunal, Delhi bench ("NCLT"), stock exchanges and approval of other regulatory or statutory authorities as may be required.

Note 47 : Figures for the previous year have regrouped/ reclassed wherever necessary.

HANDION

EDACO

#### For Walker Chandiok & Co LLP

Chartered Accountants Firm Reg. No. 001076N/N500013

Neeraj Sharma Partner Membership No. 502103

Place : New Delhi Date : May 03, 2021 For and on behalf of the Board of Directors of Apollo Tricost Tubor Ltd



Managing Director DIN: 07151792

Nandlal Bansal

Chief Financial Officer

Place : Ghaziabad Date : May 03, 2021

Romi Sehgal Whole Time Director DIN: 03320454

Surbhi Arora Company Secretary Membership No. A33370

# **APL APOLLO TUBES LIMITED**

# AUDITED STANDALONE FINANCIAL STATEMENTS

# FOR THE YEAR ENDED

# 31 MARCH, 2021

Chartered Accountants 7<sup>th</sup> Floor, Building 10, Tower B DLF Cyber City Complex DLF City Phase - II Gurugram - 122 002 Haryana, India

askins

Chartered Accountants

e

12

0

G

Tel: +91 124 679 2000 Fax: +91 124 679 2012

### **INDEPENDENT AUDITOR'S REPORT**

### TO THE MEMBERS OF APL APOLLO TUBES LIMITED REPORT ON THE AUDIT OF THE STANDALONE FINANCIAL STATEMENTS

### Opinion

We have audited the accompanying standalone financial statements of **APL Apollo Tubes Limited**("the Company"), which comprise the Balance Sheet as at March 31, 2021, and the Statement of Profit and Loss (including Other Comprehensive Income), the Statement of Cash Flows and the Statement of Changes in Equity for the year then ended, and a summary of significant accounting policies and other explanatory information.

In our opinion and to the best of our information and according to the explanations given to us, the aforesaid standalone financial statements give the information required by the Companies Act, 2013 ("the Act") in the manner so required and give a true and fair view in conformity with the Indian Accounting Standards prescribed under section 133 of the Act read with the Companies (Indian Accounting Standards) Rules, 2015, as amended, ("Ind AS") and other accounting principles generally accepted in India, of the state of affairs of the Company as at March 31, 2021, and its profit, total comprehensive income, its cash flows and the changes in equity for the year ended on that date.

### **Basis for Opinion**

We conducted our audit of the standalone financial statements in accordance with the Standards on Auditing specified under section 143(10) of the Act (SAs). Our responsibilities under those Standards are further described in the Auditor's Responsibility for the Audit of the Standalone Financial Statements section of our report. We are independent of the Company in accordance with the Code of Ethics issued by the Institute of Chartered Accountants of India (ICAI) together with the ethical requirements that are relevant to our audit of the standalone financial statements under the provisions of the Act and the Rules made thereunder, and we have fulfilled our other ethical responsibilities in accordance with these requirements and the ICAI's Code of Ethics. We believe that the audit evidence obtained by us is sufficient and appropriate to provide a basis for our audit opinion on the standalone financial statements.

### **Key Audit Matters**

Key audit matters are those matters that, in our professional judgment, were of most significance in our audit of the standalone financial statements of the current period. We have determined that there are no key audit matters to communicate in our report.

### Information Other than the Financial Statements and Auditor's Report Thereon

The Company's Board of Directors is responsible for the other information. The other information comprises the information included in the Management Discussion and Analysis, Board's report including Annexures to Board's Report, but does not include the standalone financial statements and our auditor's report thereon. The Board's report including annexures to the Board's report is expected to made available to us after the date of this auditor's report.

Our opinion on the standalone financial statements does not cover the other information and will not express any form of assurance conclusion thereon.

In connection with our audit of the standalone financial statements, our responsibility is to read the other information identified above when it becomes available and in doing so, consider whether the other information is materially inconsistent with the standalone financial statements or our knowledge obtained during the course of our audit or otherwise appears to be materially misstated.

When we read the Board's report, if we conclude that there is a material misstatement therein, we are required to communicate the matter to those charged with governance as required under SA 720 'The Auditor's responsibilities Relating to Other Information'

## Management's Responsibility for the Standalone Financial Statements

The Company's Board of Directors is responsible for the matters stated in section 134(5) of the Act with respect to the preparation of these standalone financial statements that give a true and fair view of the financial position, financial performance including other comprehensive income, cash flows and changes in equity of the Company in accordance with the Ind AS and other accounting principles generally accepted in India. This responsibility also includes maintenance of adequate accounting records in accordance with the provisions of the Act for safeguarding the assets of the Company and for preventing and detecting frauds and other irregularities; selection and application of appropriate accounting policies; making judgments and estimates that are reasonable and prudent; and design, implementation and maintenance of adequate internal financial controls, that were operating effectively for ensuring the accuracy and completeness of the accounting records, relevant to the preparation and presentation of the standalone financial statement that give a true and fair view and are free from material misstatement, whether due to fraud or error.

In preparing the standalone financial statements, management is responsible for assessing the Company's ability to continue as a going concern, disclosing, as applicable, matters related to going concern and using the going concern basis of accounting unless management either intends to liquidate the Company or to cease operations, or has no realistic alternative but to do so.

Those Board of Directors are also responsible for overseeing the Company's financial reporting process.

## Auditor's Responsibility for the Audit of the Standalone Financial Statements

Our objectives are to obtain reasonable assurance about whether the standalone financial statements as a whole are free from material misstatement, whether due to fraud or error, and to issue an auditor's report that includes our opinion. Reasonable assurance is a high level of assurance, but is not a guarantee that an audit conducted in accordance with SAs will always detect a material misstatement when it exists. Misstatements can arise from fraud or error and are considered material if, individually or in the aggregate, they could reasonably be expected to influence the economic decisions of users taken on the basis of these standalone financial statements.

As part of an audit in accordance with SAs, we exercise professional judgment and maintain professional skepticism throughout the audit. We also:

- Identify and assess the risks of material misstatement of the standalone financial statements, whether due to fraud or error, design and perform audit procedures responsive to those risks, and obtain audit evidence that is sufficient and appropriate to provide a basis for our opinion. The risk of not detecting a material misstatement resulting from fraud is higher than for one resulting from error, as fraud may involve collusion, forgery, intentional omissions, misrepresentations, or the override of internal control.
- Obtain an understanding of internal financial control relevant to the audit in order to design audit procedures that are appropriate in the circumstances. Under section 143(3)(i) of the Act, we are also responsible for expressing our opinion on whether the Company has adequate internal financial controls system in place and the operating effectiveness of such controls.
- Evaluate the appropriateness of accounting policies used and the reasonableness of accounting estimates and related disclosures made by the management.



- Conclude on the appropriateness of management's use of the going concern basis of accounting and, based on the audit evidence obtained, whether a material uncertainty exists related to events or conditions that may cast significant doubt on the Company's ability to continue as a going concern. If we conclude that a material uncertainty exists, we are required to draw attention in our auditor's report to the related disclosures in the standalone financial statements or, if such disclosures are inadequate, to modify our opinion. Our conclusions are based on the audit evidence obtained up to the date of our auditor's report. However, future events or conditions may cause the Company to cease to continue as a going concern.
- Evaluate the overall presentation, structure and content of the standalone financial statements, including the disclosures, and whether the standalone financial statements represent the underlying transactions and events in a manner that achieves fair presentation.

Materiality is the magnitude of misstatements in the standalone financial statements that, individually or in aggregate, makes it probable that the economic decisions of a reasonably knowledgeable user of the standalone financial statements may be influenced. We consider quantitative materiality and qualitative factors in (i) planning the scope of our audit work and in evaluating the results of our work; and (ii) to evaluate the effect of any identified misstatements in the standalone financial statements.

We communicate with those charged with governance regarding, among other matters, the planned scope and timing of the audit and significant audit findings, including any significant deficiencies in internal control that we identify during our audit.

We also provide those charged with governance with a statement that we have complied with relevant ethical requirements regarding independence, and to communicate with them all relationships and other matters that may reasonably be thought to bear on our independence, and where applicable, related safeguards.

From the matters communicated with those charged with governance, we determine those matters that were of most significance in the audit of the standalone financial statements of the current period and are therefore the key audit matters. We describe these matters in our auditor's report unless law or regulation precludes public disclosure about the matter or when, in extremely rare circumstances, we determine that a matter should not be communicated in our report because the adverse consequences of doing so would reasonably be expected to outweigh the public interest benefits of such communication.

### **Report on Other Legal and Regulatory Requirements**

- 1. As required by Section 143(3) of the Act, based on our audit we report, that:
  - a) We have sought and obtained all the information and explanations which to the best of our knowledge and belief were necessary for the purposes of our audit.
  - b) In our opinion, proper books of account as required by law have been kept by the Company so far as it appears from our examination of those books.
  - c) The Balance Sheet, the Statement of Profit and Loss including Other Comprehensive Income, the Statement of Cash Flows and Statement of Changes in Equity dealt with by this Report are in agreement with the books of account.
  - d) In our opinion, the aforesaid standalone financial statements comply with the Ind AS specified under Section 133 of the Act.
  - e) On the basis of the written representations received from the directors as on March 31, 2021 taken on record by the Board of Directors, none of the directors is disqualified as on March 31, 2021 from being appointed as a director in terms of Section 164(2) of the Act.



- f) With respect to the adequacy of the internal financial controls over financial reporting of the Company and the operating effectiveness of such controls, refer to our separate Report in "Annexure A". Our report expresses an unmodified opinion on the adequacy and operating effectiveness of the Company's internal financial controls over financial reporting.
- g) With respect to the other matters to be included in the Auditor's Report in accordance with the requirements of section 197(16) of the Act, as amended:

In our opinion and to the best of our information and according to the explanations given to us, the remuneration paid by the Company to its directors during the year is in accordance with the provisions of section 197 of the Act.

- h) With respect to the other matters to be included in the Auditor's Report in accordance with Rule 11 of the Companies (Audit and Auditors) Rules, 2014, as amended in our opinion and to the best of our information and according to the explanations given to us:
  - i. The Company has disclosed the impact of pending litigations on its financial position in its standalone financial statements (Refer Note no 38(a) of the standalone financial statements).
  - ii. The Company did not have any long-term contracts including derivative contracts for which there were any material foreseeable losses (Refer Note no 38(b)(5) of the standalone financial statements).
  - iii. There has been no delay in transferring amounts, required to be transferred, to the Investor Education and Protection Fund by the Company (Refer Note no 38(c) of the standalone financial statements).
- 2. As required by the Companies (Auditor's Report) Order, 2016 ("the Order") issued by the Central Government in terms of Section 143(11) of the Act, we give in "Annexure B" a statement on the matters specified in paragraphs 3 and 4 of the Order.

For **DELOITTE HASKINS & SELLS LLP** Chartered Accountants (Firm's Registration No. 117366W/W-100018)

(RASHIM TANDON) (Partner) (Membership No. 95540) (UDIN:21095540AAAABM8655)



Place: New Delhi Date: June 03, 2021

### ANNEXURE "A" TO THE INDEPENDENT AUDITOR'S REPORT

(Referred to in paragraph 1(f) under 'Report on Other Legal and Regulatory Requirements' section of our report of even date)

# Report on the Internal Financial Controls Over Financial Reporting under Clause (i) of Sub-section 3 of Section 143 of the Companies Act, 2013 ("the Act")

We have audited the internal financial controls over financial reporting of **APL Apollo Tubes Limited** ("the Company") as of March 31, 2021 in conjunction with our audit of the standalone Ind AS financial statements of the Company for the year ended on that date.

### **Management's Responsibility for Internal Financial Controls**

The Company's management is responsible for establishing and maintaining internal financial controls based on "the internal control over financial reporting criteria established by the Company considering the essential components of internal control stated in the Guidance Note on Audit of Internal Financial Controls Over Financial Reporting issued by the Institute of Chartered Accountants of India". These responsibilities include the design, implementation and maintenance of adequate internal financial controls that were operating effectively for ensuring the orderly and efficient conduct of its business, including adherence to company's policies, the safeguarding of its assets, the prevention and detection of frauds and errors, the accuracy and completeness of the accounting records, and the timely preparation of reliable financial information, as required under the Companies Act, 2013.

### **Auditor's Responsibility**

Our responsibility is to express an opinion on the Company's internal financial controls over financial reporting of the Company based on our audit. We conducted our audit in accordance with the Guidance Note on Audit of Internal Financial Controls Over Financial Reporting (the "Guidance Note") issued by the Institute of Chartered Accountants of India and the Standards on Auditing prescribed under Section 143(10) of the Companies Act, 2013, to the extent applicable to an audit of internal financial controls. Those Standards and the Guidance Note require that we comply with ethical requirements and plan and perform the audit to obtain reasonable assurance about whether adequate internal financial controls over financial reporting was established and maintained and if such controls operated effectively in all material respects.

Our audit involves performing procedures to obtain audit evidence about the adequacy of the internal financial controls system over financial reporting and their operating effectiveness. Our audit of internal financial controls over financial reporting included obtaining an understanding of internal financial controls over financial reporting, assessing the risk that a material weakness exists, and testing and evaluating the design and operating effectiveness of internal control based on the assessed risk. The procedures selected depend on the auditor's judgement, including the assessment of the risks of material misstatement of the financial statements, whether due to fraud or error.

We believe that the audit evidence we have obtained is sufficient and appropriate to provide a basis for our audit opinion on the Company's internal financial controls system over financial reporting.

### **Meaning of Internal Financial Controls Over Financial Reporting**

A company's internal financial control over financial reporting is a process designed to provide reasonable assurance regarding the reliability of financial reporting and the preparation of financial statements for external purposes in accordance with generally accepted accounting principles. A company's internal financial control over financial reporting includes those policies and procedures that (1) pertain to the maintenance of records that, in reasonable detail, accurately and fairly reflect the transactions and dispositions of the assets of the company; (2) provide reasonable assurance that transactions are recorded as necessary to permit preparation of financial statements in accordance with generally accepted accounting principles, and that receipts and expenditures of the company are being made only in accordance with authorisations of management and directors of the company; and (3) provide reasonable assurance regarding



prevention or timely detection of unauthorised acquisition, use, or disposition of the company's assets that could have a material effect on the financial statements.

### Inherent Limitations of Internal Financial Controls Over Financial Reporting

Because of the inherent limitations of internal financial controls over financial reporting, including the possibility of collusion or improper management override of controls, material misstatements due to error or fraud may occur and not be detected. Also, projections of any evaluation of the internal financial controls over financial reporting to future periods are subject to the risk that the internal financial control over financial reporting may become inadequate because of changes in conditions, or that the degree of compliance with the policies or procedures may deteriorate.

### Opinion

In our opinion, to the best of our information and according to the explanations given to us, the Company has, in all material respects, an adequate internal financial controls system over financial reporting and such internal financial controls over financial reporting were operating effectively as at March 31, 2021, based on "the criteria for internal financial control over financial reporting established by the Company considering the essential components of internal control stated in the Guidance Note on Audit of Internal Financial Controls Over Financial Reporting issued by the Institute of Chartered Accountants of India".

skins

Chartered

Accountants

2

C

đ

### For DELOITTE HASKINS & SELLS LLP

Chartered Accountants (Firm's Registration No. 117366W/W-100018)

07 (RASHIM TANDON)

(Partner) (Membership No. 95540) (UDIN:21095540AAAABM8655)

Place: New Delhi Date: June 03, 2021

223

### ANNEXURE B TO THE INDEPENDENT AUDITORS' REPORT

(Referred to in paragraph 2 under 'Report on Other Legal and Regulatory Requirements' section of our report of even date)

- I. In respect of its fixed assets (Property, Plant and Equipment) :
  - (a) The Company has maintained proper records showing full particulars, including quantitative details and situation of fixed assets.
  - (b) The Company has a program of verification of fixed asset to cover all items once in two years which, in our opinion, is reasonable having regard to the size of the Company and nature of its assets. Pursuant to the program, fixed assets were physically verified by the Management in the previous year. According to the information and explanations given to us, no material discrepancies were noticed on such verification.
  - (c) According to the information and explanations given to us and the records examined by us, immovable properties of land and buildings whose title deeds / conveyance deeds have been pledged as security for loans are held in the name of the Company / erstwhile name of the Company based on the confirmations received by the Company from lenders / custodians. In respect of immovable properties of land that have been taken on lease and disclosed as part of Right of use assets in the standalone financial statements, the lease agreements are in the name of the Company, where the Company is the lessee in the agreement, except for the following:

Particulars of the land and building	Gross Block as at March 31, 2021 (Rupees in crore)	Net Block as at March 31, 2021 (Rupees in crore)	Remarks
Freehold land and building located at Murbad, Maharashtra admeasuring 37,800 Sq. ft	1.47	1.18	The conveyance deed is in the name of Llyod Line Pipe Limited, erstwhile Company that was merged with the Company under Section 230 and Section 232 of the Companies Act, 2013 in terms of the approval of the Honourable National Company Law Tribunal, Principal bench, New Delhi

- ii. As explained to us, the inventories (other than inventories in transit and inventories lying with third party) were physically verified during the year by the Management at the reasonable intervals and no material discrepancies have been noticed on physical verification. Inventories in transit, were verified by the management based on subsequent delivery challans. In case of inventories lying with the third party, confirmation have been received by the Management for the stock held at year end and no material discrepancies was noted in respect of such confirmation.
- iii. According to the information and explanations given to us, the Company has granted unsecured loan to companies covered in the register maintained under section 189 of the Companies Act, 2013, in respect of which
  - a. The terms and conditions of the grant of such loans are, in our opinion, *prima facie*, not prejudicial to the Company's interest.
  - b. The schedule of repayment of principal and payment of interest has been stipulated and repayments or receipts of principal amounts and interest have been regular as per stipulations.



- c. There are no overdue amounts remaining outstanding as at year-end.
- iv. In our opinion and according to the information and explanations given to us, the Company has complied with the provisions of Sections 185 and 186 of the Companies Act, 2013 in respect of grant of loans, making investments and providing guarantees and securities, as applicable.
- v. According to the information and explanations given to us, the Company has not accepted any deposit during the year. The Company does not have any unclaimed deposits and accordingly, the provisions of Sections 73 to 76 or any other relevant provisions of the Companies Act, 2013 are not applicable to the Company.
- vi. The maintenance of cost records has been specified by the Central Government under section 148(1) of the Companies Act, 2013. We have broadly reviewed the cost records maintained by the Company pursuant to the Companies (Cost Records and Audit) Rules, 2014, as amended prescribed by the Central Government under sub-section (1) of Section 148 of the Companies Act, 2013, and are of the opinion that, prima facie, the prescribed cost records have been made and maintained. We have, however, not made a detailed examination of the cost records with a view to determine whether they are accurate or complete.
- vii. According to the information and explanations given to us in respect of statutory dues:
  - (a) The Company has generally been regular in depositing undisputed statutory dues, including Provident Fund, Employees' State Insurance, Income-tax, , Goods and Services Tax, Custom Duty and Cess with the appropriate authorities and there are no undisputed amounts payable in respect of these dues outstanding as at March 31, 2021 for a period of more than six months from the date they became payable. The operations of the Company didn't give rise to Excise duty. Also refer to the note 38(a)(5) to the standalone financial statements regarding management assessment on certain matters relating to the provident fund.
  - (b) Details of dues of Income tax, Service tax, Value added tax and Excise Duty which have not been deposited as on March 31, 2021 on account of disputes are given below:

Name of Statute	Nature of Dues	Forum where Dispute is Pending	Period to which the Amount Relates	Amount (net of payment) (Rupees in crore)	Amount paid under protest (Rupees in crore)
Uttar Pradesh Value	Value Added Tax	High Court of Allahabad	2007-2008	0.61	×.
Added Tax Act 2008	Value Added Tax	Commercial Tax Tribunal, Ghaziabad	2011-2012	2.30	0.25
2000	Value Added Tax	Commercial Tax Tribunal, Ghaziabad	2012-2013	1.13	0.16
	Value Added Tax	Commercial Tax Tribunal, Ghaziabad	2013-2014	1.87	z.
	Value Added Tax	Additional Commissioner (Appeals), Commercial Tax	2014-2015	0.03	0.28
	Value Added Tax	Additional Commissioner (Appeals), Commercial Tax	2016-2017	0.40	0.06



Name of Statute	Nature of Dues	Forum where Dispute is Pending	Period to which the Amount Relates	Amount (net of payment) (Rupees in crore)	Amount paid under protest (Rupees in crore)
	Value Added Tax	Additional Commissioner (Appeals), Commercial Tax	2015-2016	1.08	0.23
Tamil Nadu Value Added Tax, 2006	Value Added Tax	High Court of Chennai	2010-11 and 2011-12	0.81	-
Central Excise	Excise Duty	High Court of Allahabad	1996-1997	0.77	0.04
Act, 1944	Excise Duty	Tribunal, Mumbai	2006-07 and 2007-08	4.55	0.17
	Excise Duty	Commissioner (Appeals), Thane	2014-15 & 2015-16	0.48	0.02
	Excise Duty	Commissioner (Appeals), Thane	2016-17, 2017-18 & 2018-19	0.29	0.02
Finance Act, 1994	Service Tax	CESTAT, Mumbai	2004-2005 and 2010- 2011	0.71	-
	Service Tax	CESTAT, Mumbai	2010-2011 and 2011- 2012	0.02	
	Service Tax	CESTAT, Mumbai	2005-2006	0.21	
Income Tax Act, 1961	Income Tax	Commissioner of Income tax (Appeals)	2016-2017	2.48	0.92

We have been informed that there are no other dues of Goods and Services Tax and Custom Duty which have not been deposited as on March 31, 2021 on account of disputes.

- viii. In our opinion and according to the information and explanations given to us, the Company has not defaulted in the repayment of loans or borrowings to banks. The Company has not taken any loans or borrowings from financial institutions and government or has not issued any debentures during the year.
- ix. In our opinion and according to the information and explanations given to us, the term loans have been applied by the Company during the year for the purposes for which they were raised. The Company has not raised moneys by way of initial public offer or further public offer (including debt instruments).
- x. To the best of our knowledge and according to the information and explanations given to us, no fraud by the Company and no material fraud on the Company by its officers or employees has been noticed or reported during the year.
- xi. In our opinion and according to the information and explanations given to us, the Company has paid / provided managerial remuneration in accordance with the requisite approvals mandated by the provisions of section 197 read with Schedule V to the Companies Act, 2013.
- xii. The Company is not a Nidhi Company and hence reporting under clause 3(xii) of the Order is not applicable.



- xiii. In our opinion and according to the information and explanations given to us the Company is in compliance with Section 188 and 177 of the Companies Act, 2013, where applicable, for all transactions with the related parties and the details of related party transactions have been disclosed in the financial statements etc. as required by the applicable accounting standards.
- xiv. During the year the Company has not made any preferential allotment or private placement of shares or fully or partly convertible debentures and hence reporting under clause (xiv) of Order is not applicable to the Company.
- xv. In our opinion and according to the information and explanations given to us, during the year the Company has not entered into any non-cash transactions with its directors or persons connected with him and hence provisions of section 192 of the Companies Act, 2013 are not applicable.
- xvi. The Company is not required to be registered under section 45-IA of the Reserve Bank of India Act, 1934.

For **DELOITTE HASKINS & SELLS LLP** Chartered Accountants (Firm's Registration No. 117366W/W-100018)



Place: New Delhi Date: June 03, 2021 (Partner) (Membership No. 95540) (UDIN:21095540AAAABM8655)

# APL APOLLO TUBES LIMITED STANDALONE BALANCE SHEET AS AT MARCH 31, 2021

×.

÷.

	Particulars	Notes	As at March 31, 2021	(Rupees in crore) As at March 31, 2020
Ι.	ASSETS			
(a) (b) (c) (d) (e)	Non-current assets Property, plant and equipment Capital work-in-progress Right of use assets Intangible assets Investment in subsidiaries Financial assets	2(a) 2(b) 2(c) 2(d) 3(a)	872.45 52.89 17.56 1.62 524.33	936,25 6,24 18,46 2,39 394,07 1,52
	<ul> <li>(i) Investments</li> <li>(ii) Loans</li> <li>(iii) Other financial assets</li> <li>Non-current tax assets (net)</li> <li>Other non-current assets</li> <li>Total non-current assets</li> </ul>	3(b) & 3(c) 4 5 6 7	1.48 107.29 18.63 5.23 50.71 <b>1,652.19</b>	1.32 75.00 19.78 10.19 45.85 <b>1,509.75</b>
(a) (b)	Current assets Inventories Financial assets (i) Trade receivables (ii) Cash and cash equivalents (iii) Bank balance other than (ii) above (iv) Loans (v) Other financial assets Other current assets	8 9 10 11 12 13 14	550.39 87.18 3.19 341.30 1.11 13.71 108.31 <b>1,105.19</b>	590.27 306.94 38.85 1.07 1.04 28.20 96.63 <b>1,063.00</b>
	Assets classified as held for sale	2(e)	62.51	1.65
	Total current assets		1,167.70	1,064.65
	Total Assets		2,819.89	2,574.40
11.	EQUITY AND LIABILITIES			
(a)	<u>Equity</u> Equity share capital Other equity Total equity	15(a) 15(b)	24.98 1,423.81 <b>1,448.79</b>	24.87 1,250.37 <b>1,275.24</b>
	Financial liabilities (i) Borrowings (ii) Lease liabilities (iii) Other financial liabilities Provisions Deferred tax liabilities (net)	16 2(c) 17 18 19 20	224.48 0.78 11.69 76.39 48.77	245.29 0.08 0.72 12.73 72.16 44.77
(u)	Total non-current liabilities	20	362.11	375.75
(3) (a)	Current liabilities Financial liabilities (i) Borrowings (ii) Lease liabilities (iii) Trade payables - total outstanding dues of micro and small er - total outstanding dues other than micro and		208.42 0.08 3.85 693.02	244.61 0.52 0.85 586.65
(c)	(iv) Other financial liabilities Other current liabilities Provisions Current tax liabilities (net) <b>Total current liabilities</b>	23 24 25 26	66.18 35.85 0.57 1.02 <b>1,008.99</b>	78.33 11.94 0.51 <b>923.41</b>
	Total Equity and Liabilities		2,819.89	2,574.40
See a	accompanying notes to the standalone financial state	ements 1-47		

In terms of our report attached.

. . č

### For **DELOITTE HASKINS & SELLS LLP**

Chartered Accountants Firm's Registration No. 117366W/W-100018



Membership No. 95540



CM

For and on behalf of the Board of Directors of APL APOLLO TUBES LIMITED

Director

DEEPAK GOYAL Chief Financial Officer

SANJAY GUPTA

DIN: 00233188

Director

Chairman & Managing

Place : Ghaziabad Date : June 3, 2021

ШÞ 7 VINAY GUPTA DIN :00005149

DEEPAK C S Company Secretary ICSI Membership No. : F5060

Place : New Delhi Date : June 3, 2021

228

### APL APOLLO TUBES LIMITED STATEMENT OF STANDALONE PROFIT AND LOSS FOR THE YEAR ENDED MARCH 31, 2021

	Particulars	Notes	Year ended March 31, 2021	(Rupees in crore) Year ended March 31, 2020
I II	Revenue from operations Other income	27 28	6,007.96 44.11	5,930.81 27.23
III	Total income (I +II)		6,052.07	5,958.04
IV	Expenses (a) Cost of materials consumed	29	4,475.04	4,709.18
	<ul> <li>(b) Purchase of stock-in-trade</li> <li>(c) Changes in inventories of finished goods, stock in trade, work-in-progress, rejection and scrap</li> </ul>	30	894.04 (20.24)	601.20 (73.60)
	<ul> <li>(d) Employee benefits expense</li> <li>(e) Finance costs</li> <li>(f) Depreciation and amortisation expense</li> </ul>	31 32 33	76.12 54,89	92.63 82.14
	(g) Other expenses Total expenses	33 34	68.18 299.03 <b>5,847.06</b>	68.91 363.79 <b>5,844.25</b>
v	Profit before tax (III - IV)		205.01	113.79
VI	Tax expense: (a) Current tax (b) Deferred tax (credit) / charge (net) (c) Income tax / deferred tax (credit) / expense of earlier year Total tax (credit) / expense	19 19 42	47.38 3.10 0.75 <b>51.23</b>	26.35 (26.01) (1.56) (1.22)
VII	Profit for the year (V-VI)		153.78	115.01
VIII	Other comprehensive income for the year			
	Add : (less) items that will not be reclassified to profit or lo (a) Remeasurements of post employment benefit obligation (b) Income tax relating to above item Other comprehensive (loss) for the year	955	1.49 (0.38) <b>1.11</b>	(1.52) 0.38 (1.14)
IX	Total comprehensive income for the year (VII+VIII)		154.89	113.87
x	Earnings per equity share of Rupees 2 each (a) Basic (in Rupees) (b) Diluted (in Rupees)	37 37	12.34 12.30	9.39 9.31
See a	ccompanying notes to the standalone financial statements	1-47		
In tor	ms of our report attached			

### In terms of our report attached.

### For **DELOITTE HASKINS & SELLS LLP**

Chartered Accountants Firm's Registration No. 117366W/W-100018

RASHIM TANDON Partner

Membership No. 95540

For and on behalf of the Board of Directors of APL APOLLO TUBES LIMITED

SANJAY GUPTA Chairman & Managing Director DIN: 00233188

M

DEEPAK GOYAL Chief Financial Officer

Place: Ghaziabad Date : June 3, 2021

MW VINAY GUP Director

DIN: 00005149

DEEPAK C S

Company Secretary ICSI Membership No. : F5060



### a) Equity share capital

Particulars Opening balance as at April 1, 2019 Changes during the year ended March 31, 2020 Balance as at March 31, 2020 Changes during the year ended March 31, 2021 Balance as at March 31, 2021

(Rupees in crore) Amount 23.85 1.02 24.87 0.11 24.98

### b) Other equity

Particulars			Reserves	and surplus			Total
	Debenture redemption reserve	Securities premium	General reserve	Capital Reserve	Retained earnings	Share option outstanding account	
Opening balance as at April 1, 2019	80.00	212.59	25.52	8	658.17	7.65	983.93
Profit for the year ended March 31, 2020	5	-	۲		115.01		115.01
Other comprehensive (loss) for the year, net of tax			242	*	(1.14)	E .	(1.14)
Fotal comprehensive income for the year		(m)	œ		113.87	<b>(3</b> )	113.87
Allocations/Appropriations:							
Dividend paid	2	12	523	8	(33.95)		(33.95)
ividend distribution tax	8		0.55		(6.98)		(6.98
hare option outstanding account	÷.	3				3.68	3.68
ransfer to Securities premium	-	2.19	195	8	×	(2.19)	
ransfer to Capital Reserve (see note 46)			1.42	13.38		÷.	13.38
Securities premium on issue of shares	1 ci	176.44		2	2	2	176.44
ransfer from Debenture Redemption Reserve	(80.00)		-	-	80.00	-	-
	(80.00)	178.63	-	13.38	39.07	1.49	152.57
Balance as at March 31, 2020	-	391.22	25.52	13.38	811.11	9.14	1,250.37
Profit for the year ended March 31, 2021	5	( <del></del>	*	×	153.78	2	153.78
Other comprehensive income for the year, net of tax			-	÷	1.11	8	1.11
fotal comprehensive income for the year	3			4	154.89		154.89
Allocations/Appropriations:							
Share option outstanding account	9	-	5	12	-	3.27	3.27
ransfer to Securities premium	-	8.63				(8.63)	-
Securities premium on Issue of shares		15.28	¥	-	•		15.28
	-	23.91	-		-	(5.36)	18.55
Balance as at March 31, 2021		415.13	25.52	13.38	966.00	3.78	1,423.81

See accompanying notes to the standalone financial statements

skins

Chartered

Accountants

0

oitte

0

¢

 $\mathcal{E}$ 

S

0

S

In terms of our report attached.

For DELOITTE HASKINS & SELLS LLP Chartered Accountants Firm's Registration No. 117366W/W-100018

ġ 200 RASHIM TANDON Partner

Membership No. 95540

Place : New Delhi Date : June 3, 2021



For and on behalf of the Board of Directors of APL APOLLO TUBES LIMITED

SANJAY GUPTA Chairman & Managing Director

DIN: 00233188

DEEPAK GOYAL Chief Financial Officer

Place: Ghaziabad Date : June 3, 2021

0 TI VINAY GUP 00 Director DELHI DIN: 00005149 NCR \* DEEPAK C S Company Secretary ICSI Membership No. : F5060

### APL APOLLO TUBES LIMITED STATEMENT OF STANDALONE CASH FLOWS FOR THE YEAR ENDED MARCH 31, 2021

	Year ended	(Rupees in crore) Year ended
Particulars Notes	March 31, 2021	March 31, 2020
A. Cash flow from operating activities		
Profit before tax	205.01	113.79
Adjustments for:		
Depreciation and amortisation expense	68.18	68.91
Loss / (gain) on sale of property, plant and equipment (net)	(0.11)	0.19
(Gain) on sale of assets classified as held for sale	-	(1.46
Finance costs	54.89	82.14
Interest income on fixed deposits	(19.29)	(0.83
Interest income on others	(13.80)	(11.55
Share based expenses	3.27	3.68
Provision for slow moving inventory of spares & consumables	0.81	0.22
Bad debts written off		0.02
Allowance / (write back) for doubtful trade receivables (expected credit loss allowance)	(1.21)	2.30
Derivatives measured at fair value through profit & loss account	0.20	(2.22
Net unrealized foreign exchange (gain)	(2.30)	(2.00
Government grant income	(7.35)	(7.04
Operating profit before working capital changes	288.30	246.15
sperating profit before working capital changes	200.50	240.15
Changes in working capital: Adjustments for (increase) / decrease in operating assets:		
Inventories	39,08	89.75
Trade receivables		
	220.97	114.3
Current loans and other financial assets	15.77	(19.79
Non-current loans and other financial assets	(31.15)	(75.64
Other current assets	(11.67)	31.4
Other non-current assets	0.06	3.18
Adjustments for increase / (decrease) in operating liabilities:		
Trade payables	109.37	(36.6
Other current llabilities	23.91	(11.0)
Other current financial liabilities	0.06	(0.8
Other non current liabilities	4.00	×
Other non current financial liabliltles	0.07	0.0
Provisions (current & non-current)	0.51	3.0
Cash generated from operations	659.28	344.03
Income tax (paid)	(41.40)	(39.1
Net cash flow from operating activities (A)	617.88	304.93
B. Cash flow from investing activities		
Capital expenditure on property, plant and equipment (including capital advances)	(112.67)	(182.3
Proceeds from sale of property, plant and equipment	6.54	5.9
Proceeds from sale of assets classified as held for sale	5.T.	5.4
Investment In other companies	22	(0.3
Proceeds from sale of mutual funds and Investment (net)	0.04	0.0
Investment in subsidiaries	(130.26)	(2.9
Investment in fixed deposits	(340.26)	
Interest received	(340.20)	(0.4
- fixed deposits	20.22	0.8
- others	11.31	10.2
Net cash flow (used in) investing activities (B)	(545.08)	
C. Coch flow from financing activities		-
C. Cash flow from financing activities Proceeds from non-current borrowings	175.00	279.0
Repayment of current borrowings (net)	(36.18)	
Repayment of non-current borrowings	(212.54)	
Payment of dividends	(;	(34.0
Payments of dividend distribution tax	-	(6.9
Proceeds from issue of equity share capital	15.39	177.4
Payment on account of lease liabilities		
•	(0.52)	•
Finance costs Net cash flow (used in) financing activities (C)	(49.61) ( <b>108.46</b> )	
	(1/10///6)	(1766





### APL APOLLO TUBES LIMITED STATEMENT OF STANDALONE CASH FLOWS FOR THE YEAR ENDED MARCH 31, 2021

			(Rupees in crore)
Particulars	Notes	Year ended March 31, 2021	Year ended March 31, 2020
Net increase in Cash and cash equivalents (A+B+C)		(35.66)	14.57
Cash and cash equivalents at the beginning of the year		38.85	24.28
Cash and cash equivalents at the end of the year	10	3.19	38.85
See accompanying notes to the standalone financial statements	1-47		

In terms of our report attached,

### For DELOITTE HASKINS & SELLS LLP

Chartered Accountants Firm's Registration No. 117366W/W-100018

20 RA **IIM TANDON** Partner

Membership No. 95540



Place : New Delhi Date : June 3, 2021 For and on behalf of the Board of Directors of APL APOLLO TUBES LIMITED

5 SANJAY GUPTA Chairman & Managing Director DIN: 00233188

wpan\_

DEEPAK GOYAL Chief Financial Officer

Place: Ghazlabad Date : June 3, 2021

0 TI VINAY GU C Director DELHI NCR DIN: 00005149 \*

DEEPAK C S Company Secretary ICSI Membership No. : F5060

### Notes to the standalone financial statements for the year ended March 31, 2021

### 1(i) Company background

APL Apollo Tubes Limited ("the Company") is a public limited Company incorporated in India on 24 February 1986 with its registered office at 37, Hargobind Enclave, Vikas Marg, Delhi-110092, India, The Company is listed on the Bombay Stock Exchange (BSE) and the National Stock Exchange (NSE). The Company is engaged in the business of production of ERW steel tubes. The Company has five manufacturing units one each at a) Sikanderabad, Uttar Pradesh, b) Hosur, Tamilnadu, c) Raipur, Chhattisgarh, d) Murbad, Maharashtra and e) Chegunta, Telangana.

The standalone financial statements for the year ended March 31, 2021 were approved by the Board of Directors and authorized for Issue on June 3, 2021.

### 1(ii) Impact of the Initial application of new and amended Ind ASs that are effective for the current year

In the current year, the Company has applied the below amendments to Ind ASs that are effective for an annual period that begins on or after April 1, 2020.

### Amendments to Ind AS-1 and Ind AS-8 - Definition of 'material'.

The Company has adopted the amendments to Ind AS 1 and Ind AS 8 for the first time in the current year. The amendments make the definition of material in Ind AS 1 easier to understand and are not intended to alter the underlying concept of materiality in Ind ASs. The concept of 'obscuring' material information with immaterial information has been included as part of the new definition.

The threshold for materiality influencing users has been changed from 'could influence' to 'could reasonably be expected to influence'. The definition of material in Ind AS 8 has been replaced by a reference to the definition of material in Ind AS 1. In addition, the MCA amended other standards that contain the definition of 'material' or refer to the term 'material' to ensure consistency.

The adoption of the amendments has not had any material impact on disclosures or on the amounts reported in these standalone financial statements.

### 1(iii) Significant accounting policies

The significant accounting policies applied by the Company in the preparation of its financial statements are listed below. Such accounting policies have been applied consistently to all the periods presented in these financial statements.

### (a) Statement of compliance

The financial statements are prepared and presented in accordance with Indian Accounting Standards (Ind AS) notified under the Companies (Indian Accounting Standards) Rules 2015, as amended from time to time as notified under Section 133 of the Companies Act 2013, the relevant provision of the Companies Act 2013 ("the Act") and other accounting principles generally accepted in India.

### (b) Basis of Preparation

The standalone financial statements have been prepared in accordance with Indian Accounting Standards (Ind AS) notified under the Companies (Indian Accounting Standards) Rules 2015.

The financial statements have been prepared on accrual basis under the historical cost basis except for certain financial instruments which are measured at fair value at the end of each reporting period.

Fair value is the price that would be received to sell an asset or paid to transfer a liability in an orderly transaction between market participants at the measurement date, regardless of whether that price is directly observable or estimated using another valuation technique. In estimating the fair value of an asset or a liability, the Company takes into account the characteristics of the asset or liability if market participants would take those characteristics into account when pricing the asset or liability at the measurement date. Fair value for measurement and/or disclosure purposes in these financial statements is determined on such a basis, except for leasing transactions that are within the scope of Ind AS 116, and measurements that have some similarities to fair value but are not fair value, such as net realizable value in Ind AS 2 or value in use in Ind AS 36.

In addition, for financial reporting purposes, fair value measurements are categorised into Level 1, 2, or 3 based on the degree to which the inputs to the fair value measurements are observable and the significance of the inputs to the fair value measurement in its entirety, which are described as follows:

Level 1 inputs are quoted prices (unadjusted) in active markets for identical assets or liabilities that the entity can access at the measurement date; Level 2 inputs are inputs, other than quoted prices included within Level 1, that are observable for the asset or liability, either directly or indirectly; and Level 3 inputs are unobservable inputs for the asset or liability.

### (c) Business combinations

Business combinations are accounted for using the acquisition method. The cost of an acquisition is measured as the aggregate of the consideration transferred measured at acquisition date fair value. Acquisition-related costs are expensed as incurred.

At the acquisition date, the identifiable assets acquired and the liabilities assumed are recognised at their acquisition date fair values. For this purpose, the liabilities assumed include contingent liabilities representing present obligation and they are measured at their acquisition fair values irrespective of the fact that outflow of resources embodying economic benefits is not probable. However, the following assets and liabilities acquired in a business combination are measured at the basis indicated below:

• Deferred tax assets or liabilities, and the assets or liabilities related to employee benefit arrangements are recognised and measured in accordance with Ind AS 12 Income Tax and Ind AS 19 Employee Benefits respectively.

When the Company acquires a business, it assesses the financial assets and liabilities assumed for appropriate classification and designation in accordance with the contractual terms, economic circumstances and pertinent conditions as at the acquisition date.

Any contingent consideration to be transferred by the acquirer is recognised at fair value at the acquisition date. Contingent consideration classified as an asset or liability that is a financial Instrument and within the scope of Ind AS 109 Financial Instruments, is measured at fair value with changes in fair value recognised in profit or loss. If the contingent consideration is not within the scope of Ind AS 109 Financial Instruments, is measured at fair value with changes in fair value recognised in profit or loss. If the contingent consideration is not within the scope of Ind AS 109, it is measured in accordance with the appropriate Ind AS. Contingent consideration that is classified as equity is not re-measured at subsequent reporting dates and subsequent its settlement is accounted for within equity.

Goodwill is initially measured at cost, being the excess of the aggregate of the consideration transferred, over the net identifiable assets acquired and liabilities assumed. If the fair value of the net assets acquired is in excess of the aggregate consideration transferred, the Company re-assesses whether it has correctly identified all of the assets acquired and all of the liabilities assumed and reviews the procedures used to measure the amounts to be recognised at the acquisition date. If the reassessment still results in an excess of the fair value of net assets acquired over the aggregate consideration transferred, then the gain is recognised in OCI and accumulated in equity as capital reserve. However, if there is no clear evidence of bargain purchase, the entity recognises the gain directly in equity as capital reserve, without routing the same through OCI.

After initial recognition, goodwill is measured at cost less any accumulated impairment losses. For the purpose of impairment testing, goodwill acquired in a business combination is, from the acquisition date, allocated to each of the Company's cash-generating units that are expected to benefit from the combination, irrespective of whether other assets or liabilities of the acquiree are assigned to those units.



\*

### Notes to the standalone financial statements for the year ended March 31, 2021

A cash generating unit to which goodwill has been allocated is tested for impairment annually, or more frequently when there is an indication that the unit may be impaired. If the recoverable amount of the cash generating unit is less than its carrying amount, the impairment loss is allocated first to reduce the carrying amount of any goodwill allocated to the unit and then to the other assets of the unit pro rata based on the carrying amount of each asset in the unit. Any impairment loss for goodwill is recognised in profit or loss. An impairment loss recognised for goodwill is not reversed in subsequent periods

Where goodwill has been allocated to a cash-generating unit and part of the operation within that unit is disposed of, the goodwill associated with the disposed operation is included in the carrying amount of the operation when determining the gain or loss on disposal. Goodwill disposed in these circumstances is measured based on the relative values of the disposed operation and the portion of the cash-generating unit retained.

If the initial accounting for a business combination is incomplete by the end of the reporting period in which the combination occurs, the Company reports provisional amounts for the items for which the accounting is incomplete. Those provisional amounts are adjusted through goodwill during the measurement period, or additional assets or liabilities are recognised, to reflect new information obtained about facts and circumstances that existed at the acquisition date that, if known, would have affected the amounts recognized at that date. These adjustments are called as measurement period adjustments. The measurement period does not exceed one year from the acquisition date.

### (d) Use of estimates and critical accounting judgements

In preparation of the financial statements, the Company makes judgements, estimates and assumptions about the carrying values of assets and liabilities that are not readily apparent from other sources. The estimates and the associated assumptions are based on historical experience and other factors that are considered to be relevant. Actual results may differ from these estimates.

The estimates and the underlying assumptions are reviewed on an ongoing basis. Revisions to accounting estimates are recognised in the period in which the estimate is revised and future periods affected.

The following are the critical judgements, apart from those involving estimations that the directors have made in the process of applying the Company's accounting policies and that have the most significant effect on the amounts recognised in the standalone financial statements.

Deferred income tax assets and liabilities Significant management judgment is required to determine the amount of deferred tax assets that can be recognised, based upon the likely timing and the level of future taxable profits.

The amount of total deferred tax assets could change if estimates of projected future taxable income or if tax regulations undergo a change.

### Income Taxes

Deferred tax assets are recognized to the extent that it is regarded as probable that deductible temporary differences can be realized. The Company estimates deferred tax assets and liabilities based on current tax laws and rates and in certain cases, business plans, including management's expectations regarding the manner and timing of recovery of the related assets. Changes in these estimates may affect the amount of deferred tax liabilities or the valuation of deferred tax assets and thereby the tax charge in the Standalone Statement of Profit or Loss.

Provision for tax liabilities require judgements on the interpretation of tax legislation, developments in case law and the potential outcomes of tax audits and appeals which may be subject to significant uncertainty.

Therefore, the actual results may vary from expectations resulting in adjustments to provisions, the valuation of deferred tax assets, cash tax settlements and therefore the tax charge in the Standalone Statement of Profit or Loss.

### Useful lives of Property, plant and equipment ('PPE')

The Company reviews the estimated useful lives and residual value of PPE at the end of each reporting period. The factors such as changes in the expected level of usage, technological developments and product life-cycle, could significantly impact the economic useful lives and the residual values of these assets. Consequently, the future depreciation charge could be revised and thereby could have an impact on the profit of the future years.

### Defined benefit plans

The cost of the defined benefit plans and the present value of the defined benefit obligation ('DBO') are based on actuarial valuation using the projected unit credit method. An actuarial valuation involves making various assumptions that may differ from actual developments in the future. These include the determination of the discount rate, future salary increases and mortality rates. Due to the complexities involved in the valuation and its long-term nature, a defined benefit obligation is highly sensitive to changes in these assumptions. All assumptions are reviewed at each reporting date.

### Fair value measurement of derivative and other financial instruments

The fair value of financial instruments, that are not traded in an active market, is determined by using valuation techniques. This involves significant judgements in selection of a method in making assumptions that are mainly based on market conditions existing at the Balance Sheet date and in identifying the most appropriate estimate of fair value when a wide range of fair value measurements are possible.

### Estimation of uncertainties relating to the global health pandemic from COVID-19

Post the outbreak of COVID-19, the Company has made an assessment of the likely adverse impact on economic environment in general and potential impact on its operations including the carrying values of its current and no current assets including goodwill, property, plant and equipment and other financial exposure. It has also evaluated its ability to meet the financial commitments of its lender etc. The Company as of the reporting date has used internal and external sources on the expected future performance of the Company and accordingly does not expect any long term adverse impact of COVID-19 on its ability to recover the carrying value of assets and meeting its financial obligations. However, given the nature of the COVID-19, the Company continues to monitor developments to identify and manage any significant uncertainties relating to its future economic outlook.

### (e) **Operating cycle**

Based on the nature of products / activities of the Company and the normal time between acquisition of assets and their realisation in cash or cash equivalents, the Company has determined its operating cycle as 12 months for the purpose of classification of its assets and liabilities as current and non-current.

### (f) Foreign currency translation

### (ī) Functional and presentation currency

The financial statements are presented in Indian rupee (INR), which is functional and presentation currency.

### (ii) Transactions and balances

Foreign currency transactions are translated into the functional currency using the exchange rates at the dates of the transactions. Foreign exchange gains and losses resulting from the settlement of such transactions and from the translation of monetary assets and liabilities denominated in foreign currencies at year end exchange rates are generally recognised In Statement of Profit and Loss.

Foreign exchange differences regarded as an adjustment to borrowing costs are presented in the Statement of Profit and Loss, within finance costs. All other foreign exchange gains and losses are presented in the Statement of Profit and Loss on a net basis within other gains/(losses).





### Notes to the standalone financial statements for the year ended March 31, 2021

### (g) Revenue recognition

The revenue is recognised once the entity satisfied that the performance obligation & control are transferred to the customers.

### (i) Sale of goods

The Company derives revenue from Sale of Goods and revenue is recognized upon transfer of control of promised goods to customers in an amount that reflects the consideration the Company expects to receive in exchange for those goods. To recognize revenues, the Company applies the following five step approach: (1) identify the contract with a customer, (2) identify the performance obligations in the contract, (3) determine the transaction price, (4) allocate the transaction price to the performance obligations in the contract, and (5) recognize revenues when a performance obligation is satisfied. The Company recognises revenue at point in time.

Any change in scope or price is considered as a contract modification. The Company accounts for modifications to existing contracts by assessing whether the services added are distinct and whether the pricing is at the standalone selling price.

The Company accounts for variable considerations like, volume discounts, rebates and pricing incentives to customers as reduction of revenue on a systematic and rational basis over the period of the contract. The Company estimates an amount of such variable consideration using expected value method or the single most likely amount in a range of possible consideration depending on which method better predicts the amount of consideration to which we may be entitled.

Revenues are shown net of allowances/ returns, goods and services tax and applicable discounts and allowances,

In contracts where the Company acts as an agent, the revenue is recorded at the net amount that the Company retains for its services.

### (ii) Interest Income

Interest income is accrued on a time proportion basis, by reference to the principle outstanding and the effective interest rate applicable.

### (iii) Commission Income

Commission income is recognised when the services are rendered.

### (iv) Dividend Income

Dividend income from investments is recognised when the shareholder's rights to receive payment have been established.

### (h) Government grants

Government grants are recognised where there is reasonable assurance that the grant will be received and all attached conditions will be complied with.

Government grants related to assets are presented in the balance sheet as deferred income and is recognised in the Statement of profit or loss on a systematic basis over the expected useful life of the related assets.

The grant which is received to compensate the import cost of assets subject to an export obligation as prescribed in the export promotion capital goods scheme is recognised as income in the statement of profit and loss linked to fulfilment of associated export obligations.

The benefit of a government loan at a below-market rate of interest is treated as government grant, measured as the difference between proceeds received and the fair value of the loan based on prevailing market interest rates and are presented in the balance sheet as deferred income.

### (i) Income tax

The income tax expense or credit for the period is the tax payable on the current period's taxable income based on the applicable income tax rate for each year adjusted by changes in deferred tax assets and liabilities attributable to temporary differences and to unused tax losses.

The current income tax charge is calculated on the basis of the tax laws enacted or substantively enacted at the end of the reporting period. Management periodically evaluates positions taken in tax returns with respect to situations in which applicable tax regulation is subject to interpretation. It establishes provisions where appropriate on the basis of amounts expected to be paid to the tax authorities.

Deferred income tax is provided in full, using the liability method, on temporary differences arising between the tax bases of assets and liabilities and their carrying amounts in the standalone financial statements. Deferred income tax is determined using tax rates (and laws) that have been enacted or substantially enacted by the end of the reporting period and are expected to apply when the related deferred income tax asset is realised or the deferred income tax liability is settled.

Deferred tax assets are recognised for all deductible temporary differences and unused tax losses only if it is probable that future taxable amounts will be available to utilise those temporary differences and losses.

Deferred tax assets and liabilities are offset when there is a legally enforceable right to offset current tax assets and liabilities and when the deferred tax balances relate to the same taxation authority. Current tax assets and tax liabilities are offset where the entity has a legally enforceable right to offset and intends either to settle on a net basis, or to realise the asset and settle the liability simultaneously.

The carrying value of deferred tax assets is reviewed at the end of each reporting period and reduced to the extent that it is no longer probable that sufficient taxable profits will be available to allow all or part of the asset to be recovered.

Current and deferred tax is recognised in Statement of Profit and Loss, except to the extent that it relates to items recognised in Other Comprehensive Income . In this case, the tax is also recognised in Other Comprehensive Income.

Deferred tax assets include Minimum Alternate Tax (MAT) paid where applicable, in accordance with the tax laws in India, which is likely to give future economic benefits in the form of availability of set off against future income tax liability. MAT is recognised as deffered tax assets in the Balance Sheet when the asset can be measured reliably and it is probable that the future economic benefit associated with the asset will be realised.

### (j) Leases

Ø

C

Rr

### As a lessee

The Company's lease asset classes primarily consist of leases for land and buildings. The Company assesses whether a contract contains a lease, at inception of a contract. A contract is, or contains, a lease if the contract conveys the right to control the use of an identified asset for a period of time in exchange for consideration. To assess whether a contract conveys the right to control the use of an identified asset set involves the use of an identified asset (ii) the contract involves the use of an identified asset (iii) the Company has substantially all of the economic benefits from use of the asset through the period of the lease and (iii) the Company has the right to direct the use of the asset.

At the date of commencement of the lease, the Company recognizes a right-of-use asset ("ROU") and a corresponding lease liability for all lease arrangements in which it is a lessee, except for leases with a term of twelve months or less (short-term leases) and low value leases. For these short-term and low value leases, the Company recognizes the lease payments as an operating expense on a straight-line basis over the term of the lease.

Certain lease arrangements includes the options to extend or terminate the lease before the end of the lease term. ROU assets and lease liabilities includes these options when it is reasonably certain that they will be exercised. The right-of-use assets are initially recognized at cost, which comprises the initial amount of the lease liability adjusted for any lease payments made at or prior to the commencement date of the lease plus any initial direct costs less any lease incentives. They are subsequently measured at cost less accumulated depreciation and impairment losses.

Right of use assets are depreciated from the commencement date on a straight-line basis over the shorter of the lease term and useful life of the underlying asset. Right of use assets are evaluated for recoverability whenever events or changes in circumstances indicate that their carrying amounts may not be recoverable for the purpose Charofrimpairment testing, the recoverable amount (i.e. the higher of the fair value less cost to sell and the value-in-use) is determined on an individual asset basis unless the Account assets and generate cash flows that are largely independent of those from other assets.

### Notes to the standalone financial statements for the year ended March 31, 2021

The lease liability is initially measured at amortized cost at the present value of the future lease payments. The lease payments are discounted using the interest rate implicit in the lease or, if not readily determinable, using the incremental borrowing rates in the country of domicile of these leases. Lease liabilities are remeasured with a corresponding adjustment to the related right of use asset if the Company changes its assessment if whether it will exercise an extension or a termination option. Lease liability and ROU asset have been separately presented in the Balance Sheet and lease payments have been classified as financing cash flows.

### (k)Impairment of assets

At each balance sheet date, the Company reviews the carrying values of its property, plant and equipment and intangible assets to determine whether there is any indication that the carrying value of those assets may not be recoverable through continuing use. If any such indication exists, the recoverable amount of the asset is reviewed in order to determine the extent of impairment loss (if any). Where the assets does not generate cash flows that are independent from other assets, the Company estimates the recoverable amount of the cash generating unit to which the asset belongs.

Recoverable amount is the highest of fair value less costs to sell and value in use. In assessing value in use, the estimated future cash flows are discounted to their present value using a pre-tax discount rate that reflects current market assessments of the time value of money and the risks specific to the asset for which the estimates of future cash flows have not been adjusted. An impairment loss is recognised in the statement of profit and loss as and when the carrying value of an asset exceeds its recoverable amount.

Where an impairment loss subsequently reverses, the carrying value of the asset (or cash generating unit) is increased to the revised estimate of its recoverable amount so that the increased carrying value does not exceed the carrying value that would have been determined had no impairment loss been recognised for the asset (or cash generating unit) in prior years.

### (1)Cash and cash equivalents and Cash Flow Statement

For the purpose of presentation in the Statement of Cash Flows, cash and cash equivalents includes cash on hand, other short-term, highly liquid investments with original maturities of three months or less that are readily convertible to known amounts of cash and which are subject to an insignificant risk of changes in value, and bank overdrafts, Bank overdrafts are shown within borrowings in current liabilities in the Balance Sheet.

Cash flows are reported using the indirect method, whereby net profit before tax is adjusted for the effects of transactions of a non-cash nature, any deferrals or accruals of past or future cash receipts or payments. The cash flows from operating, investing and financing activities of the Company are segregated based on the available information.

Short term borrowings, repayments and advances having maturity of three months or less, are shown as net in cash flow statement.

### (m)Inventories

Raw materials, work in progress, stores, traded and finished goods Inventories are valued at the lower of cost (First in First Out - FIFO basis) and the net realisable value after providing for obsolescence and other losses, where considered necessary. Cost includes cost of purchase, all charges in bringing the goods to the point of sale, including indirect levies, transit insurance and receiving charges. Finished goods include appropriate proportion of overheads and, where applicable.

Cost of inventories also include all other costs incurred in bringing the inventories to their present location and condition.

### Rejection and scrap

Rejection and scrap are valued at net realisable value;

Net realisable value is the estimated selling price in the ordinary course of business less the estimated costs of completion and the estimated costs necessary to make the sale.

### (n) Property, plant and equipment and capital work-in-progress

Freehold land is carried at historical cost. All other items of property, plant and equipment are stated at historical cost less depreciation and Impairment If any. Historical cost includes expenditure that is directly attributable to the acquisition of the items.

Cost is inclusive of inward freight, duties and taxes and incidental expenses related to acquisition or construction. All upgradation / enhancements are charged off as revenue expenditure unless they bring similar significant additional benefits. An item of property, plant and equipment is derecognised upon disposal or when no future economic benefits are expected to arise from the continued use of asset. Any gain or loss arising on the disposal or retirement of an item of property, plant and equipment is determined as the difference between the sales proceeds and the carrying amount of the asset and is recognised in the statement of profit and loss.

Subsequent costs are included in the asset's carrying amount or recognised as a separate asset, as appropriate, only when it is probable that future economic benefits associated with the item will flow to the Company and the cost of the item can be measured reliably. The carrying amount of any component accounted for as a separate asset is derecognised when replaced. All other repairs and maintenance are charged to Statement of Profit or Loss during the reporting period in which they are incurred.

Projects under which tangible property, plant and equipment are not yet ready for their intended use are carried at cost, comprising direct cost, related incidental expenses and attributable interest.

Machinery spares which can be used only in connection with an item of fixed asset and whose use is expected to be irregular are capitalised and depreciated over the useful life of the principal item of the relevant assets

Property, plant and equipment acquired In business combination are recognised at fair value at the acquisition date. Subsequent costs are included in the assets carrying value or recognised as a separate assets as appropriate only when it is possible that future economic benefit associated with the item will flow to the Company

### Capital work-in-progress

Projects under which tangible fixed assets are not yet ready for their Intended use are carried at cost, comprising direct cost, related incidental expenses and attributable interest.

### Depreciation methods, estimated useful lives and residual value

Depreciation on tangible property, plant and equipment has been provided on the straight-line method as per the useful life prescribed in Schedule II to the Companies Act, 2013 except in the case of the certain categories of assets, in whose case the life of the assets has been assessed as under based on technical advice, taking into account the nature of the asset, the estimated usage of the asset, the operating conditions of the asset, past history of replacement, anticipated technological changes, manufacturers warranties and maintenance support, etc.

The estimated useful life of various property, plant and equipment is as under:-(a) Buildings- 10 to 60 years (b) Roads- 10 years

(c) Plant and machinery used In manufacturing of pipe 10-20 years (u) other plant and machinery- 2 to 10 years skin

(e) Vehicles - 8 years

(f) Furniture and fixtures- 10 years Charte(gd Office equipment- 2-5 years

Ac pupi(h) Computer & server- 3-6 years

0

380

Ø

Ć



The residual values, useful lives and method of depreciation of Property, plant & equipment is reviewed at the end of each financial year and adjusted prospectively, if appropriate.

236

### Notes to the standalone financial statements for the year ended March 31, 2021

### (o) Intangible assets

Intangible assets are amortised over their estimated useful life on straight line method as follows: (a) Computer software - 3 to 6 years

The estimated useful life of the intangible assets and the amortisation period are reviewed at the end of each financial year and the amortisation period is revised to reflect the changed pattern, if any.

### (p) Share-based payment arrangements

Equity-settled share-based payments to employees and others providing similar services are measured at the fair value of the equity instruments at the grant date. Details regarding the determination of the fair value of equity-settled share-based transactions are set out in note 40,

The fair value determined at the grant date of the equity-settled share-based payments is expensed on a straight-line basis over the vesting period, based on the Company's estimate of equity instruments that will eventually vest, with a corresponding increase in equity. At the end of each reporting period, the Company revises its estimate of the number of equity instruments expected to vest. The impact of the revision of the original estimates, if any, is recognised in profit or loss such that the cumulative expense reflects the revised estimate, with a corresponding adjustment to the equity-settled employee benefits reserve.

### (q) Earnings per share

Basic earnings per share is computed by dividing the net profit / (loss) after tax by the weighted average number of equity shares outstanding during the year. Diluted earnings per share is computed by dividing the net profit / (loss) after tax as adjusted for dividend, interest and other charges to expense or income relating to the dilutive potential equity shares, by the weighted average number of equity shares considered for deriving basic earnings per share and the weighted average number of equity shares which could have been issued on the conversion of all dilutive potential equity shares. Potential equity shares are deemed to be dilutive only if their conversion to equity shares would decrease the net profit per share from continuing ordinary operations. Potential dilutive equity shares are deemed to be converted as at the beginning of the period, unless they have been issued at a later date. Dilutive potential equity shares are determined independently for each period presented. The number of shares and potentially dilutive equity shares are adjusted retrospectively for all periods presented in case of share splits.

### (r) Provisions

Provisions are recognised when the Company has a present legal or constructive obligation as a result of past events, it is probable that an outflow of resources will be required to settle the obligation and the amount can be reliably estimated. Provisions are not recognised for future operating losses.

Provisions are measured at the present value of management's best estimate of the expenditure required to settle the present obligation at the end of the reporting period.

### (s) Contingent liabilities

A contingent liability is a possible obligation that arises from past events whose existence will be confirmed by the occurrence or non-occurrence of one or more uncertain future events beyond the control of the Company or a present obligation that is not recognised because it is not probable that an outflow of resources will be required to settle the obligation. A contingent liability also arises in extremely rare cases where there is a liability that cannot be recognized because it cannot be measured reliably. The Company does not recognize a contingent liability but discloses its existence in the financial statements.

Contingent liabilities, contingent assets and commitments are reviewed at each Balance Sheet date.

### (t) Investment properties

Property that is held for long-term rental yields or for capital appreciation or both, and that is not occupied by the Company, is classified as investment property. Investment property is measured initially at its cost, including related transaction costs and where applicable borrowing costs. Subsequent expenditure is capitalised to the asset's carrying amount only when it is probable that future economic benefits associated with the expenditure will flow to the Company and the cost of the Item can be measured reliably. All other repairs and maintenance costs are expensed when incurred. When part of an investment property is replaced, the carrying amount of the repairs and maintenance costs are expensed when incurred.

Investment properties are depreciated using the straight-line method over their estimated useful lives. Investment properties generally have a useful life of 60 years. The useful life has been determined based on technical evaluation performed by the management's expert.

### (u) Employee benefits

Employee benefits include provident fund, employee state insurance scheme, gratuity, compensated absences and performance incentives.

### (I) Short-term obligations

Liabilities for wages and salaries, including non-monetary benefits that are expected to be settled wholly within 12 months after the end of the period in which the employees render the related service are recognised in respect of employees' services up to the end of the reporting period and are measured at the amounts expected to be paid when the liabilities are settled. The liabilities are presented as current employee benefit obligations in the Balance Sheet.

The cost of short-term compensated absences is accounted as under:

(a) in case of accumulated compensated absences, when employees render the services that increase their entitlement of future compensated absences; and (b) in case of non-accumulating compensated absences, when the absences occur.

### (ii) Other long-term employee benefit obligations

The liabilities for earned leave and sick leave are not expected to be settled wholly within 12 months after the end of the period in which the employees render the related service. They are therefore measured as the present value of expected future payments to be made in respect of services provided by employees up to the end of the reporting period using the projected unit credit method. The benefits are discounted using the market yields at the end of the reporting period that have terms approximating to the terms of the related obligation. Remeasurements as a result of experience adjustments and changes in actuarial assumptions are recognised in profit or loss.

The obligations are presented as current liabilities in the balance sheet if the entity does not have an unconditional right to defer settlement for at least twelve months after the reporting period, regardless of when the actual settlement is expected to occur.

### (III) Post-employment obligations

60

 $(\mathcal{G})$ 

Chartered Accortants

Defined contribution plans: The Company's contribution to provident fund are considered as defined contribution plans and are charged as an expense based on the amount of contribution required to be made and when services are rendered by the employees.

Defined benefit plans: For defined benefit plans in the form of gratuity fund, the cost of providing benefits is determined using the Projected Unit Credit method, with actuarial valuations being carried out at each balance sheet date. Actuarial gains and losses are recognised in the Other Comprehensive Income in the period in which they occur. Past service cost is recognised immediately to the extent that the benefits are already vested and otherwise is amortised on a stralght-line basis over the average period until the benefits become vested. The retirement benefit obligation recognised in the Balance Sheet represents the present value of the defined benefit obligation as for unrecognised past service cost, as reduced by fair value of plan assets (being the funded portion).



The company operates a defined benefit gratuity plan, which requires contributions to be made to a seperately administered fund.

### Notes to the standalone financial statements for the year ended March 31, 2021

### (v) Borrowings

Borrowings are initially recognised at fair value, net of transaction costs incurred. Borrowings are subsequently measured at amortised cost. Any difference between the proceeds (net of transaction costs) and the redemption amount is recognised in Statement of Profit and Loss over the period of the borrowings. Fees paid on the establishment of loan facilities are recognised as transaction costs of the loan to the extent that it is probable that some or all of the facility will be drawn down. In this case, the fee is deferred until the draw down occurs. To the extent there is no evidence that it is probable that some or all of the facility will be drawn down, the fee is capitalised as a prepayment for liquidity services and amortised over the period of the facility to which it relates.

Borrowings are removed from the Balance Sheet when the obligation specified in the contract is discharged, cancelled or expired. The difference between the carrying amount of a financial liability that has been extinguished or transferred to another party and the consideration paid, including any non-cash assets transferred or liabilities assumed, is recognised in Statement of Profit and Loss as other gains/(losses).

Borrowings are classified as current liabilities unless the Company has an unconditional right to defer settlement of the liability for at least 12 months after the reporting period. Where there is a breach of a material provision of a long-term loan arrangement on or before the end of the reporting period with the effect that the liability becomes payable on demand on the reporting date, the entity does not classify the liability as current, if the lender agreed, after the reporting period and before the approval of the financial statements for issue, not to demand payment as a consequence of the breach.

### Borrowing costs (w)

General and specific borrowing costs that are directly attributable to the acquisition, construction or production of a qualifying asset are capitalised during the period of time that is required to complete and prepare the asset for its intended use or sale. Qualifying assets are assets that necessarily take a substantial period of time to get ready for their intended use or sale.

Investment income earned on the temporary investment of specific borrowings pending their expenditure on qualifying assets is deducted from the borrowing costs eligible for capitalisation.

Other borrowing costs are expensed in the period in which they are incurred.

### Financial instruments - initial recognition, subsequent measurement and impairment

A financial instrument is any contract that gives rise to a financial asset of one entity and a financial liability or equity instrument of another entity.

### Α. Investments and other financial assets

### (i) Classification

(x)

The Company classifies its financial assets in the following measurement categories:

- those to be measured subsequently at fair value (either through other comprehensive income, or through profit or loss), and - those measured at amortised cost

The classification depends on the entity's business model for managing the financial assets and the contractual terms of the cash flows.

For assets measured at fair value, gains and losses will either be recorded in the statement of profit or loss or other comprehensive income.

The classification criteria of the Company for debt and equity instruments is provided as under:

### (a) Debt instruments

Depending upon the business model of the Company, debt instruments can be classified under following categories:

Debt instruments measured at amortised cost

- Debt instruments measured at fair value through other comprehensive income
- Debt Instruments measured at fair value through profit or loss

The Company reclassifies debt instruments when and only when its business model for managing those assets changes.

### (b) Equity instruments

The equity instruments can be classified as:

- Equity instruments measured at fair value through profit or loss ('FVTPL')
- Equity instruments measured at fair value through other comprehensive income ('FVTOCI')

Equity instruments and derivatives are normally measured at FVTPL. However, on initial recognition, an entity may make an irrevocable election (on an instrument-byinstrument basis) to present in OCI the subsequent changes in the fair value of an investment in an equity instrument within the scope of Ind AS -109.

### (ii) Measurement

At initial recognition, the Company measures a financial asset at its fair value plus, in the case of a financial asset not at fair value through profit or loss, transaction costs that are directly attributable to the acquisition of the financial asset. Transaction costs of financial assets carried at fair value through profit or loss are expensed in the statement of profit or loss.

### Debt instruments

Subsequent measurement of debt instruments depends on the Company's business model for managing the asset and the cash flow characteristics of the asset. There are three measurement categories into which the Company classifies its debt instruments:

Amortised cost: Assets that are held for collection of contractual cash flows where those cash flows represent solely payments of principal and interest are measured at amortised cost. A gain or loss on a debt investment that is subsequently measured at amortised cost and is not part of a hedging relationship is recognised in the statement of profit or loss when the asset is derecognised or impaired. Interest income from these financial assets is included in finance income using the effective interest rate method.

Fair value through other comprehensive income: Assets that are held for collection of contractual cash flows and for selling the financial assets, where the assets' cash flows represent solely payments of principal and interest, are measured at fair value through other comprehensive income. Movements in the carrying amount are taken through OCI, except for the recognition of impairment gains or losses, interest revenue and foreign exchange gains and losses which are recognised in profit and loss. When the financial asset is derecognised, the cumulative gain or loss previously recognised in OCI is reclassified from equity to profit or loss and recognised in other gains/ (losses). Interest Income from these financial assets is included in other income using the effective interest rate method.

Fair value through profit or loss: Assets that do not meet the criteria for amortised cost or FVOCI are measured at fair value through profit or loss. A gain or loss on a debt investment that is subsequently measured at fair value through profit or loss and is not part of a hedging relationship is recognised in the statement of profit or loss and presented net in the statement of profit and loss within other gains/(losses) in the period in which it arises. Interest income from these financial assets is included in askipther income.

### Investment in equity shares

0

1 豪

Chail the company subsequently measures all equity investments at fair value. Where the management has elected to present fair value gains and possession equity investments in other comprehensive income, there is no subsequent reclassification of fair value gains and losses to profit or loss. Dividends from such investments are recognised in a contract of profit or loss as other income when the Company's right to receive payments is established.

### Notes to the standalone financial statements for the year ended March 31, 2021

Changes in the fair value of financial assets at fair value through profit or loss are recognised in other gain/ (losses) in the statement of profit and loss. Impairment losses (and reversal of impairment losses) on equity investments measured at FVOCI are not reported separately from other changes in fair value.

The Company has equity investments in two entities which are not held for trading. The Company has elected the FVTOCI irrevocable option for both of these investments (see note 3(b)). Fair value is determined in the manner described in note 43.

### (iii) Impairment of financial assets

The Company assesses on a forward looking basis the expected credit losses associated with its assets carried at amortised cost and FVOCI debt instruments. The impairment methodology applied depends on whether there has been a significant increase in credit risk. Note 44 details how the Company determines whether there has been a significant increase in credit risk.

For trade receivables only, the Company applies the simplified approach permitted by Ind AS 109 Financial Instruments, which requires expected lifetime losses to be recognised from initial recognition of the receivables.

Expected credit loss are measured through a loss allowance at an amount equal to the following:

(a) the 12-months expected credit losses (expected credit losses that result from default events on financial instrument that are possible within 12 months after reporting date); or

(b) Full lifetime expected credit losses (expected credit losses that result from those default events on the financial instrument).

The Company follows 'simplified approach' for recognition of impairment loss allowance on trade receivable. Under the simplified approach, the Company does not track changes in credit risk. Rather, it recognizes impairment loss allowance based on lifetime ECLs at each reporting date, right from initial recognition.

The Company uses a provision matrix to determine impairment loss allowance on the portfolio of trade receivables. The provision matrix is based on its historically observed default rates over the expected life of the trade receivable and is adjusted for forward looking estimates. At every reporting date, the historical observed default rates are updated and changes in the forward-looking estimates are analysed.

Individual receivables which are known to be uncollectible are written off by reducing the carrying amount of trade receivable and the amount of the loss is recognised in the Statement of Profit and Loss within other expenses.

Subsequent recoveries of amounts previously written off are credited to other income.

### (iv) Derecognition of financial assets

A financial asset is derecognised only when:

- the Company has transferred the rights to receive cash flows from the financial asset or

- retains the contractual rights to receive the cash flows of the financial asset, but assumes a contractual obligation to pay the cash flows to one or more recipients.

Where the Company has transferred an asset, the Company evaluates whether it has transferred substantially all risks and rewards of ownership of the financial asset. In such cases, the financial asset is derecognised. Where the Company has not transferred substantially all risks and rewards of ownership of the financial asset, the financial asset is not derecognised.

Where the Company has neither transferred a financial asset nor retains substantially all risks and rewards of ownership of the financial asset, the financial asset is derecognised if the Company has not retained control of the financial asset. Where the Company retains control of the financial asset, the asset is continued to be recognised to the extent of continuing involvement in the financial asset.

### B. Financial Liabilities

Classification

The Company classifies its financial liabilities in the following measurement categories:

- Financial liabilities measured at fair value through profit or loss
- Financial liabilities measured at amortized cost

### (ii) Measurement

(i)

C

0

Chartered Accountants

The measurement of financial liabilities depends on their classification, as described below:

### Financial liabilities measured at fair value through profit or loss:

Financial liabilities at fair value through profit or loss include financial liabilities held for trading. At Initial recognition, such financial liabilities are recognised at fair value.

Financial liabilities at fair value through profit or loss are, at each reporting date, measured at fair value with all the changes recognized in the Statement of Profit and Loss.

### Financial liabilities measured at Amortized Cost :

At initial recognition, all financial liabilities other than fair valued through profit and loss are recognised initially at fair value less transaction costs that are attributable to the issue of financial liability. Transaction costs of financial liability carried at fair value through profit or loss is expensed in the statement of profit or loss.

After initial recognition, financial liabilities are subsequently measured at amortised cost using the effective interest method. Any difference between the proceeds (net of transaction costs) and the redemption amount is recognised in the statement of profit or loss over the period of the financial liabilities using the effective interest method. Fees paid on the establishment of loan facilities are recognised as transaction costs of the loan to the extent that it is probable that some or all of the facility will be drawn down.

### (iii) De-recognition of financial liability

A financial liability is derecognised when the obligation under the liability is discharged or cancelled or expires. The difference between the carrying amount of a financial liability that has been extinguished or transferred to another party and the consideration paid, including any non-cash assets transferred or liabilities assumed, is recognised in the statement of profit or loss as other income or finance costs.

### (y) Offsetting financial instruments

Financial assets and liabilities are offset and the net amount is reported in the Balance Sheet where there is a legally enforceable right to offset the recognised amounts and there is an intention to settle on a net basis or realise the asset and settle the liability simultaneously. The legally enforceable right must not be contingent on future events and must be enforceable in the normal course of business and in the event of default, insolvency or bankruptcy of the Company or the counterparty.

### (z) Derivative financial instruments

(A)

3 Skin The Company uses derivative financial instruments, such as forward currency contracts to hedge its foreign currency risks. Derivative financial instruments are initially recognised at fair value on the date a derivative contract is entered into and are subsequently re-measured at their fair value at the end of each period. Any gains or losses arising from changes in the fair value of derivatives are taken directly to profit or loss.

### Notes to the standalone financial statements for the year ended March 31, 2021

### (aa) Segment information

The Company determines reportable segment based on information reported to the Chief Operating Decision Maker (CODM) for the purposes of resource allocation and assessment of segmental performance. The CODM evaluates the Company's performance and allocates resources based on an analysis of various performance indicators by business segments. The accounting principles used in the preparation of the standalone financial statements are consistently applied to record revenue and expenditure in individual segments.

The Company is engaged in the business of production of ERW steel tubes. As the Company's business activity primarily falls within a single business and geographical segment i.e manufacture of steel tubes, there are no disclosures required to be provided in terms of Ind AS 108 on 'Segment Reporting'.

### 1(iv) Recent Accounting Developments

On March 24, 2021, the Ministry of Corporate Affairs ("MCA") through a notification, amended Schedule III of the Companies Act, 2013. The amendments revise Division I, II and III of Schedule III and are applicable from April 1, 2021. Key amendments relating to Division II which relate to companies whose financial statements are required to comply with Companies (Indian Accounting Standards) Rules 2015 are :

### Balance Sheet:

- (a) Lease liabilities should be separately disclosed under the head 'financial liabilities', duly distinguished as current or non-current.
- (b) Certain additional disclosures in the statement of changes in equity such as changes in equity share capital due to prior period errors and restated balances at the beginning of the current reporting period.
- (c) Specified format for disclosure of shareholding of promoters.
- (d) Specified format for ageing schedule of trade receivables, trade payables, capital work-in-progress and intangible asset under development.
- (e) If a company has not used funds for the specific purpose for which it was borrowed from banks and financial institutions, then disclosure of details of where it has been used.
- (f) Specific disclosure under 'additional regulatory requirement' such as compliance with approved schemes of arrangements, compliance with number of layers of companies, title deeds of immovable property not held in name of company, loans and advances to promoters, directors, key managerial personnel (KMP) and related parties, details of benami property held etc.

### Statement of profit and loss:

- (a) Additional disclosures relating to Corporate Social Responsibility (CSR), undisclosed income and crypto or virtual currency specified under the head 'additional Information' in the notes forming part of financial statements.
- (b) The amendments are extensive and the Company will evaluate the same to give effect to them as required by law.





APL APOLLO TUBES LIMITED otes to the standalone financial statements for the year ended Mai	Notes to the standalone financial statements for the year ended March 31, 2021
--	--

2(a) : Property, Plant and Equipment								(Rupees in crore)
-							As at March 31, 2021	As at March 31, 2020
<b>Carrying amounts of :</b> Freehold land Building Plant and machinery Office equipments Vehicles Furniture and fixtures Computers						54 (176)	40.46 194.68 617.40 1.45 1.2.56 4.23 <b>1.67</b> <b>872.45</b>	99.77 198.16 624.25 1.53 6.31 5.20 1.06 <b>936.25</b>
	Freehold Land	Building	Plant and machinery	Office equipments	Vehicles	Furniture and fixtures	Computers	Total
Deemed cost As at April 1, 2019 Additions Assets acquired on business combination (see note	<b>15.56</b> 60.96 23.25	<b>189.72</b> 10.84 23.27	<b>704.36</b> 50.87 35.37	<b>3.43</b> 0.54 0.10	<b>7.49</b> 1.55 0.82	<b>7.83</b> 0.06 0.53	<b>2.29</b> 0.36 0.02	<b>930.68</b> 125.18 83.36
46) Sales / transfer during the year	( <b>*</b> .)	(2.01)	(4.56)	10 4	(0.23)	42	2.67	(6.80)
Relate at March 31, 2020 Asset classified as held for sale (see note 2(e))	<b>99.77</b> (62.51)	221.82	/86.04			D	X	(62.51)
Asset re-classified from "Assets classified as held	1.65	), I	κ.	R.	ī	э	ī	CO'T
for sale" (see note 2(e)) Additions	1.55	5.33	53.19	0.44	7.83 (1.35)	0.18	1.17	69.69 (17.24)
Sales during the year Balance at March 31, 2021	40.46	225.96	80	4.51	16.11	8.60	3.84	1,124.01
Accumulated depreciation As at April 1, 2019 Flimination on distonced of assets		15.48 (0.36)	108.62 (1.85)		2.29 (0.14)	2.09	1.11 -	131,49 (2,35)
Depreciation expense		8.54 23.66	1	0.64 2.54	3.32	3.22	1.61	196.17
Elimination on disposal of assets		(0.84)	(8.64)	0.57	(1.25)	1.15	0.56	(C/10) 66.12
Depreciation expense Balance at March 31, 2021		31.28			3.55	4.37	2.17	251.56
Net carrving value Balance at March 31, 2020 Balance at March 31, 2021	99.77 40.46	198.16 194.68	624.22 617.40	1.53 1.45	6.31 12.56	5.20 4.23	1.06	936.25 872.45



Notes :- (1) Property, plant and equipment as detailed in note 2(a) have been pledged as security for term loans taken as at March 31, 2021. See note 16 & 21 for loans taken against which these assets are pledged.



### 2(b) Capital work in progress

			(Rupees in crore)
Particulars	Building	Plant and machinery	Total
As at April 1, 2019	7.80	14.69	22.49
Add : Additions during the year	6.13	39.33	45.46
Less : Transfer to property, plant and equipment (see note 2(a))	(10.84)	) (50.87)	(61.71
Closing balance as at March 31, 2020	3.09	3.15	6.24
Add : Additions during the year	7.22	97.95	105.17
Less : Transfer to property, plant and equipment (see note 2(a))	(5.33)	) (53.19)	(58.52
Closing balance as at March 31, 2021	4.98	47.91	52.89

### 2(c) Right of use assets and lease liabilities

			(Rupees in crore)
Particulars	Category of R	OU Asset	Total
	Land	Building	
As at April 1, 2019		-	12
Reclassified on adoption of Ind AS 116 (see note (i) below)	18.19	1.17	19.36
Amortisation	(0.36)	(0.54)	(0.90)
Balance as at March 31, 2020	17.83	0.63	18.46
Amortisation	(0.36)	(0.54)	(0.90)
Balance as at March 31, 2021	17.47	0.09	17.56

(i) Effective April 1, 2019, the Company adopted Ind AS 116 "Leases" and applied the standard to all lease contracts existing on April 1, 2019 using the modified retrospective method. Consequently, the Company recorded the lease liability at the present value of the lease payments discounted at the incremental borrowing rate and the right of use asset at its carrying amount as if the standard had been applied since the commencement date of the lease.

On transition, the adoption of the new standard resulted in recognition of 'Right of Use' asset of Rupees 19.36 crore and a lease liability of Rupees 0.60 crore. The effect of this adoption is insignificant on the profit before tax and earnings per share.

The following is the summary of practical expedients elected on initial application:

- Applied a single discount rate to a portfolio of leases of similar assets in similar economic environment with a similar end date.

- Applied the exemption not to recognize right-of-use assets and liabilities for leases with less than 12 months of lease term on the date of initial application.

- Excluded the initial direct costs from the measurement of the right-of-use asset at the date of initial application.

- (ii) ROU assets are amortised from the commencement date on a straight-line basis over the lease term. The lease term is 44-90 years for land and 3 years for building respectively. The aggregate depreciation expense on ROU assets is included under depreciation and amortisation expense in the standalone statement of Profit and Loss.
- (iii) Above ROU assets have been pledged as security for term loans taken as at March 31, 2021. See note 16 & 21 for loans taken against which these assets are pledged.
- (iv) Leasehold land located at Murbad, Maharashtra having value of Rupees 1.08 crore as at March 31, 2021 (March 31, 2020 : Rupees 1.19 crore), is in the name of Lloyd Line Pipe Limited which was merged with the Company in earlier year under section 230 and section 232 of the Companies Act, 2013 in terms of approval of Hon' National Company Law Tribunal, Principal bench, New Delhi.
- (y) The following is the break-up of current and non-current lease liabilities as at March 31, 2021 and March 31, 2020 :

	· · ·	(Rupees in crore
Particulars	As at	As at
	March 31, 2021	March 31, 2020
Current lease liability	0.08	3 0.52
Non-current lease liability	3	0.08
Total	0.08	3 0.60

(vi) The following is the movement in lease liabilities during the year ended March 31, 2021 and March 31, 2020

		(Rupees in crore)	
Particulars	Year ended	Year ended	
Particulars	March 31, 2021	March 31, 2020	
Balance at the beginning	0.60	Ξ.	
Additions	(#J),	1.17	
Finance cost accrued during the period	0.06	0.01	
Payment of lease liabilities	(0.58)	(0.58)	
Balance at the end	0.08	0.60	

The weighted average incremental borrowing rate applied to lease liabilities as at April 1, 2019 is 6.60 %

(vii) The table below provides details regarding the contractual maturities of lease liabilities as at March 31, 2021 and March 31, 2020 on an undiscounted basis :

		(Rupees in crore)
Particulars	As at	As at
	March 31, 2021	March 31, 2020
Less than one year	0.10	0.58
One to five years	상품	0.10
More than five years		
Total	0.10	0.68

The Company does not face a significant liquidity risk with regard to its lease liabilities as the current assets are sufficient to meet the obligations related to lease liabilities as and when they fall due.

Rental expense recorded for short-term leases is Rupees 5.02 crore for the year ended March 31, 2021 (March 31, 2020 : Rupees 5.00 crore).





2(d) Intangible Assets

	(Rupees in crore)
	Computer
	Softwares
Deemed cost	
As at April 1, 2019	5.05
Additions	0.48
Balance at March 31, 2020	5.53
Additions	0.29
Balance at March 31, 2021	5.82
Amortisation	
As at April 1, 2019	2.20
Charge for the year	0.94
Balance at March 31, 2020	3.14
Charge for the year	1.06
Balance at March 31, 2021	4.20
Net carrying value	
Balance at March 31, 2020	2.39
Balance at March 31, 2021	1.62
Asset classified as held for sale	
	(Rupees in crore)

	Land
As at April 1, 2019	1.65
Addition during the year	1. Sec. 1. Sec
Balance at March 31, 2020	1.65
Assets classified as held for sale (see note (i) below)	62.51
Assets re-classified to land during the year (see note (ii) below)	(1.65)
Balance at March 31, 2021	62.51

### Note :

(i) The Company intends to dispose of a parcel of land to its subsidiary Company which it no longer plans to utilise in the next 12 months. As at March 31, 2021, Assets classified as held for sale consists of plot of land whose fair valuation is Rupees 64.26 crore. The valuation was performed by Government of India approved valuer M/s. Bestech Consultants Private Limited. The fair value measurement categorised as a level 3 fair value based on the inputs of the valuation technique used. The fair value was derived using the market comparable approach based on recent market prices without any significant adjustments being made to the market observable data. No impairment loss has been recognised in reclassification of the land as asset held for sale as the Directors of the Company expects that the fair value less cost to sell is higher than the carrying amount.

(ii) As at March 31, 2020, Assets classified as held for sale consisted of plot of land whose fair valuation was Rupees 2.20 crore. The valuation was performed by Government of India approved valuer Mr. Virender Kumar Jain. The fair value measurement categorised as a level 3 fair value based on the inputs of the valuation technique used. The fair value was derived using the market comparable approach based on recent market prices without any significant adjustments being made to the market observable data.

In current year, considering the present market conditions, management does not expect that the land would be sold in a distant future. Accordingly, the land in current year, ceases to be classified as "Asset held for sale" and has been reclassified to Property, plant and equipment.





Notes to the standalone financial statements for the year ended March 31, 2021

			(Rupees in crore)
	Particulars	As at March 31, 2021	As at March 31, 2020
<b>3(a)</b> (i)	Investment in wholly owned subsidiaries - (unquoted, fully paid) : 2,711,100 (March 31, 2020: 2,711,100) equity shares of Rupees 10 each fully paid up in Apollo Metalex Private Limited - at fair value (see note (i) below)	132.78	132.78
(ii)	5,895,000 (March 31, 2020: 5,895,000) equity shares of Rupees 10 each fully paid up in Shri Lakshmi Metal Udyog Limited - at fair value (see note (i) below)	223.41	223.41
(iii)	16,875 (March 31, 2020: 15,000) equity shares of Rupees 10 each fully paid up in Blue Ocean Projects Private Limited - at cost (see note (ii) below)	40.79	35.97
(iv)	11.00 (March 31, 2020 : 1) equity share of AED 1,000,000 each fully paid up in APL Apollo Tubes FZE - at cost (see note (iii) below)	21.65	1.90
(v)	105,697,500 (March 31, 2020: 10,000) equity shares of Rupees 10 each fully paid up in APL Apollo Building Products Private Limited - at cost (see note (iv) below)	105.70	0.01
	Total	524.33	394.07

Notes :

- The Company in previous year ended March 31, 2018 measured its investment in subsidiaries on the date of transition to Ind-AS (i.e. April 1, 2016) at their (i) respective fair value and considered the same as its deemed cost. Accordingly the Company has recorded the investment in subsidiaries at their fair value for Apollo Metalex Private Limited at Rupees 132.78 crore (original cost Rupees 7.21 crore) and Shri Lakshmi Metal Udyog Limited at Rupees 223.41 crore (original cost Rupees 36.30 crore) aggregating to Rupees 356.19 crore (original cost of Rupees 43.51 crore).
- The Company has during the year invested Rupees 4.82 crore (March 31, 2020 : Rupees 1.04 crore) in Blue Ocean Projects Private Limited by subscribing to 1,875 (ii) equity shares of Rupees 10 each at a premium of Rupees 25,690.45 each (March 31, 2020 : 600 shares of Rupees 10 each at a premium of Rupees 17,290 each).
- The Company has during the year Invested Rupees 19.75 crore (March 31, 2020 : Rupees 1.90 crore) in APL Apollo Tubes FZE by subscribing to 10 equity share (iii) (March 31, 2020 : 1 equity share) of AED 1,000,000 each considering 1 AED equivalent to Rupees 19.75 each (March 31, 2020 : Rupees 19.00 each).
- The Company has during the year invested Rupees 105.69 crore (March 31, 2020 : Rupees 0.01 crore) in APL Apollo Building Products Private Limited by (IV)subscribing to 105,687,500 equity shares (March 31, 2020 : 10,000 equity share) of Rupees 10 each. The Company was incorporated on December 19, 2019.

3(b)	Investments in equity instruments carried at fair value through the other comprehensive income - (unquoted, fully paid) :		
(i)	1,371,400 (March 31, 2020: 1,371,400) equity shares of Rupees 10 each fully paid up in Clover Energy Private Limited (see note (i) below)	1.37	1.37
(ii)	195 (March 31, 2020: Nil) equity shares of Rupees 10 each fully paid up in AMPSOLAR Urja Private Limited (see note (ii) below)	0.01	
		1.38	1.37
3(c)	Investments in equity instruments carried at fair value through profit and loss account - (quoted, fully paid) :		
(i)	Investment in mutual fund of Union Hybrid Equity Fund - regular plan growth (March 31, 2021 : 99,985 units at NAV of Rupees 10.61 per unit)	0.10	-
(li)	Investment in mutual fund of Union Midcap fund - regular plan growth (March 31, 2020 : 150,000 units at NAV of Rupees 10 per unit)	221 2	0.15
		0.10	0.15
	Total	1.48	1.52
	Aggregate carrying value of unquoted investment	525.70	395.44
	Aggregate carrying value of quoted investment Market value of quoted investment	0.10 0.10	0.15 0.15

Notes :

(I) The Company holds 4.93 % (March 31, 2020 : 4.01 %) equity shares of Clover Energy Private Limited, a Company engaged in the business of providing solar energy to its customers.

The Company holds 19.50 % (March 31, 2020 : Nil) equity shares of AMPSOLAR Urja Private Limited, a Company engaged in the business of providing solar (ii) energy to its cutomers.

Loans (Non-current) 4 (Unsecured, considered good)

		(Rupees in crore)
Particulars	As at March 31, 2021	As at March 31, 2020
Loans to subsidiary company (see note (i) below)	107.29	75.00
Total	107.29	75.00

Notes :

(a)

0

a)

a) As at March 31, 2021, Rupees 100.00 crore (March 31, 2020 : Rupees 75.00 crore) Is recoverable from a wholly owned subsidiary i.e. Shri Lakshmi Metal (i) Udyog Limited. The loan is carrying interest of 8.5% p.a. (previous year 10.00% p.a.). The loan has been given for the purpose of meeting its operational outstanding during the year was Rupees 100.00 crore (March 31, 2020 : Rupees 75.00 crore). requirements. The Loan is repayable upto 5 years in tranches as and when funds are available with Shri Lakshmi Metal Udyog Limited. The maximum amount

b) Buring the year, the Company has given a loan amounting to Rupees 0.16 crore (March 31, 2020 : Rupees Nil) carrying interest 8.5% p.a. to a wholly owned subsidiary Company Le. Blue Ocean Projects Private Limited, for the purpose of meeting its operational requirements. The Loan Is repayable upto 2 years as and Chartewhen junds are available with Blue Ocean Projects Private Limited. The maximum amount outstanding during the year was Rupees 0.16 crore (March 31, 2020 : WII) Closing balance as at March 31, 2021 Is Rupees 0.16 crore (March 31, 2020 : Rupees Nil) AccounRupiees



c) During the year, the Company has given a loan amounting to Rupees 7.13 crore (March 31, 2020 : Rupees Nil) carrying interest 8.5% p.a, to a wholly owned subsidiary viz, APL Apollo Building Products Private Limited for the purpose of meeting its operational requirements. The loan is repayable upto 2 years as and when funds are available with APL Apollo Building Products Private Limited. The maximum amount outstanding during the year is Rupees 7,13 crore (March 31, 2020 : Rupees Nil), Closing balance as at March 31, 2021 is Rupees 7.13 crore (March 31, 2020 : Rupees Nil)

### 5 Other financial assets (Non-current) (Unsecured, considered good)

			(Rupees in crore)
	Particulars	As at	As at
		March 31, 2021	March 31, 2020
(a)	Claim receivable	0.37	2.36
	Less : Provision created for doubtful claims	0.27	-
		0.10	2.36
(b)	Security deposit	18.50	17.42
(c)	Balance in marigin money with maturity of more than 12 months	0.03	5.5
	Total	18.63	19.78

### 6 Non-current tax assets (net)

Particulars	As at March 31, 2021	As at March 31, 2020
Advance income tax (net of provision as at March 31, 2021 : Rupees 85.41 crore) (March 31, 2020 : Rupees 85.41 crore)	5.23	10.19
Total	5.23	10.19

### Other non-current assets (Unsecured, considered good)

			(Rupees in crore)
	Particulars	As at March 31, 2021	As at March 31, 2020
(a) (b)	Capital advances Prepaid expenses	44.61 3.29	39.66 3.99
(c) (d)	Value added tax (VAT) credit receivable Payment under protest (see note below)	0.66	3
	(i) Safe guard duty		0.05
	(ii) Excise duty (lii) Income tax	0.25 0.92	0.25
	(iv) Value added tax	0.98	0.98
	Total	50.71	45.85

### Note :

7

The Company has reviewed all its pending litigations and proceedings and has adequately provided for where provisions are required and disclosed as contingent liabilities where applicable, in its standalone financial statements. The Company does not expect the outcome of these proceedings to have a materially effect on its standalone financial statements.

### 8 Inventories

		(Rupees in crore)
Particulars	As at March 31, 2021	As at March 31, 2020
Raw material (including stock-in-transit)	112.68	172.51
Finished goods (including stock-in-transit)	300.99	305.03
Stock in trade	4.17	4
Work in progress	100.64	88.80
Stores and spares	17.52	17.81
Rejection and scrap (including stock-in-transit)	14.39	6.12
Total	550.39	590.27

### Notes :

(i) Cost of inventory (Including stores & spares) recognised as expense during the year amounted to Rupees 5,382.70 crore (March 31, 2020 : Rupees 5,282.30 crore)

Details of stock-in-transit	As at March 31, 2021	(Rupees in crore) As at March 31, 2020
Raw material	8.43	March 31, 2020
Finished goods Rejection and Scrap	48.09 1.91	6.5

(III) Inventory of raw material for job work lying with third party of Rupees 5.88 crore (March 31, 2020 : Nil)

(Iv) The Company has created a provision for slow moving inventory of stores & spares of Rupees 0.81 crores (March 31, 2020 : Rupees 0.22 crores)

(v) The mode of valuation of inventories has been stated in note 1(iii)(m) of significant accounting policies.

(vi) Inventories have been pledged as security towards Company's borrowings from banks.





### Notes to the standalone financial statements for the year ended March 31, 2021

### 9 Trade receivables (Current)

(Unsecured)

(a)

(b)

(Unsecured)		(Rupees in crore)
Particulars	As at	As at
	March 31, 2021	March 31, 2020
Considered good		
(i) Related parties		0.33
(ii) Other than related parties	87.18	306.61
Sub total	87.18	306.94
Considered doubtful (other than related parties)	6.27	7.48
Less: Allowance for trade receivables (expected credit loss allowance)	(6.27)	(7.48)
Sub total		
Total	87.18	306.94

(i) The average credit period on sale of goods is 0-60 days. No interest is charged on the trade receivables for the amount overdue above the credit period. There are no customers who represent more than 10% of the total balance of trade receivables.

(ii) In determining the allowance for credit losses of trade receivables, the Company has used a practical expedient by computing the expected credit loss allowance for trade receivables based on a provision matrix. The provision matrix takes into account historical credit loss experience and is adjusted for forward looking information. The expected credit loss allowance is based on the ageing of the receivables that are due and rates used in the provision matrix.

### (1) Movements in expected credit loss is as below :

9		(Rupees in crore)
Particulars	Year ended March 31, 2021	Year ended March 31, 2020
Balance at the beginning of the year	7.48	5.18
Provison (written back) / Charge in statement of profit and loss	(1.21)	2.32
Utilised during the year		(0.02)
Balance at the end of the year	6.27	7.48

### (2) Ageing of trade receivables and credit risk arising there from is as below :

	As	at March 31, 2021	(Rupees in crore)
Particulars	Gross credit risk	Credit losses allowance	Net credit risk
Amounts not yet due	81.50	0.30	81.20
0-90 days overdue	6.01	0.23	5.78
91-180 days overdue	0.16	0.05	0.11
181-270 days overdue	0.18	0.09	0.09
271-365 days overdue	0.52	0.52	*
More than 365 days overdue	5.08	5.08	
	93.45	6.27	87.18

			(Rupees in crore)
	As	at March 31, 2020	
Particulars	Gross credit risk	Credit losses allowance	Net credit risk
Amounts not yet due	261.91	0.63	261.28
0-90 days overdue	43.36	0.41	42.95
91-180 days overdue	3.47	0.76	2.71
181-270 days overdue	0.31	0.31	( <del></del> )
271-365 days overdue	1.67	1,67	
More than 365 days overdue	3.70	3.70	
	314.42	7.48	306.94

The concentration of credit risk is limited due to the fact that the customer base is large and unrelated.

### (3) Ageing wise % of expected credit loss

Particulars	As at March 31, 2021	As at March 31, 2020
Amounts not vet due	0.00 % to 0.37 %	0.00 % to 0.24 %
0-90 days overdue	0.38 % to 3.83 %	0.25 % to 0.93 %
91-180 days overdue	3.84 % to 31.34 %	0.94 % to 21.99 %
181-270 days overdue	31.35 % to 48.70 %	100.00 %
271-365 days overdue	100.00 %	100.00 %
More than 365 days overdue	100.00 %	100.00 %

(4) Trade receivables have been pledged as security towards Company's borrowings from banks.

### 10 Cash and cash equivalents

10			(Rupees in crore)
	Particulars	As at March 31, 2021	As at March 31, 2020
(a) (b)	Cash on hand Balances with banks - in current accounts	0.12 1.07	0.10 36.00
(c)	Balances with banks - in cash credit accounts (see note 21) Total		2.75 38.85
	Chartered couplants	OPT 400	LHL LHL

### Notes to the standalone financial statements for the year ended March 31, 2021

			(Rupees in crore)
D	articulars	As at	As at
_		March 31, 2021	March 31, 2020
Ir	n earmarked accounts		
(i	) unpaid dividend account	0.51	0.54
(i	) In fixed deposits with maturity of more than 3 months and less than 12 months at inception	340.79	0.53
	Total	341,30	1.07
L	oans (Current)		
(1	Jnsecured, considered good)		(Rupees in crore)
-		As at	(Rupees in crore) As at
P	articulars	March 31, 2021	March 31, 2020
L	oans to employees	1.11	1.04
T	otal	1.11	1.04
c	Other financial assets (Current)		
(	Unsecured, considered good)		(Rupees in crore)
-		As at	(Rupees in crore) As at
<b>P</b>	Particulars	March 31, 2021	March 31, 2020
c	Sovernment grants		
	i) Licences		0.4
	Interest accrued but not due on fixed deposits	1.18	0.1
	nterest accrued but due on loan given	2.48	1.9
	Derivative assets (net)	2.01	2.2
	Claim receivables	8.04	23.4
	Fotal Contract Contra	13.71	28.20
	Other current assets		
(	Unsecured, considered good)		(Rupees in crore)
ĩ	Particulars	As at	As at
-39		March 31, 2021	March 31, 2020
,	Advance to suppliers	73.13	22.2
l	Less : Provision created for doubtful advances	0.56	0
		72.57	22.2
	Balances with government authorities		
	(i) Goods and services tax (GST) credit receivable	20.93	61.
		0.46	
	(ii) Advance goods and service tax credit on import of goods	0.16	0.:
1	(ii) Advance goods and service tax credit on import of goods Advance to Related parties (see note (i) & (ii) below)	8.76	
1			0. 5. 4.1

÷

(c) (d) (e) (f) (g) Prepaid expenses Value added tax (VAT) credit receivable Gold colns in hand Total

### Notes :

During the year, the Company has given advance towards purchase of raw materials amounting to Rupees 8.76 crore (March 31, 2020 : Rupees Nil crore) to a (i) subsidiary viz. Apollo Tricoat Tubes Llimited and the material has been received subsequently.

During the previous year 2019-20, the Company had given advance towards purchase of raw materials amounting to Rupees 5.16 crore to a wholly owned subsidiary viz. Apollo Metalex Private Limited and the material has been received in current year. (ii)



1.77

108.31

2.35 0.66 0.12 96.63

m
I March
ended
year
r the y
ē
nents
e financial
nolebue
tes to the sta
\$
tes

		As at March 31, 2021		(Rupees in crore, except otherwise stated) As at March 31, 2020	pt otherwise stat h 31, 2020
	Particulars	Number of Shares	Amount	Number of Shares	Amount
	Equity				
15(a)	Equity share capital				
	Authorised capital Equity shares of Rupees 2 each (March 31, 2020 : Rupees 10 each) (see note 5 below)	22,50,00,000 22,50,00,000	45.00 45.00	4,50,00,000	45.00
	<u>Issued capital</u> Equity shares of Rupees 2 each (March 31, 2020 : Rupees 10 each) (see note 5 below)	12,48,96,000 12,48,96,000	24.98 24.98	2,48,69,015 2,48,69,015	24.87
	<u>Subscribed and fully paid up capital</u> Equity shares of Rupees 2 each (March 31, 2020 : Rupees 10 each) (see note 5 below)	12,48,96,000 12,48,96,000	24.98 24.98	2,48,69,015 2,48,69,015	24.87 24.87
(1)	Reconciliation of the number of shares and amount outstanding as at March 31, 2021 and March 31, 2020 :	: 0			
	Particulars	Number of shares As at March 31, 2021 March	f shares As at March 31, 2020	Amount As at March 31, 2021 M (Rupees in crore) (R	unt As at March 31, 2020 (Rupees in crore)
	Equity share capital Outstanding at the beginning of the year Add: Increase in the number of shares on account of share split (see note 40(d)) Add: Increase in the number of shares on account of share split (see note 5 below) Add: Issued of shares under Preferential allotment (see note below)	2,48,69,015 5,50,925 9,94,76,060 <b>12,48,96,000</b>	2,38,50,381 1,18,634 4,00,000 5,00,000 2,48,69,015	4.97 0.11 19.90 <b>24.98</b>	23.85 0.12 0.40 0.50 2.487

Note:

During the previous year ended March 31, 2020, the shareholders of the Company through postal ballot on April 4, 2019 approved the issuance of 400,000 equity shares and 500,000 fully convertible warrants on preferential basis to APL Infrastructure Private Limited, an entity belonging to promoter category at an issue price of Rupees 1,800 per share and Rupees 2,000 per warrant respectively. The Board of Directors of the Company in its meeting held on April 12, 2019, allotted the said equity shares and warrants. On October 28, 2019, the finance committee of the Board of Directors allotted 500,000 equity shares on conversion of said warrants.

# Rights, Preferences and restrictions attached to equity shares 2

The Company has one class of equity shares having a par value of Rupees 2 each (March 31, 2020 : Rupees 10 each). Each shareholder is eligible for one vote per share held. The dividend proposed by the Board of Directors is subject to the approval of the shareholders in the Annual General Meeting. In the event of liquidation, the equity shareholders are eligible to receive the remaining assets of the Company after distribution of all preferential amounts, in proportion to their shareholding.

# Details of shares held by each shareholder holding more than 5% shares:e

	As at March 31, 2021	31, 2021	As at March 31, 2020	11, 2020
Name of shareholder	Number of shares held	% holding	Number of shares held	% holding
Equity shares with voting rights APL Infrastructure Private Limited Kitara PIIN 1001	4,05,00,935 98,38,300	32.43% 7.88%	89,25,187 30,00,000	35.89% 12.06%

# Share options granted under the Company's employee share options plans 9

As at March 31, 2021, executives and senior employees held options over 438,000 equity shares of Rupees 2 each of the Company. As at March 31, 2020, executives and senior employees held options over 216,748 equity shares of Rupees 10 each of the Company. (See note 5 below). Share options granted under the Company's employee share option plan carry no rights to dividends and no voting rights. Further details of the employee share option plan are provided in note 40.

The Board of Directors at their meeting held on October 28, 2020 approved the sub-division of each equity share of face value of Rupees 10 each fully paid up into 5 equity shares of face value of Rupees 2 each fully paid up. The same was approved by the members on December 3, 2020 through postal ballot and e-voting. The effective date of sub-division was December 16, 2020. 'n





Preferences         Merchan           Secontings promunic         Secontings promunic         Seconting promunic         Seco	Interclution     Interclution       Securities freemen     Interclution				
Securities premum Securities premum capital Relatives capital Relatives capital Relatives capital Relatives capital Relatives Save officion outstanding accurat Save officion outstanding active year Save officion outstanding active servere Save officion outstanding active year Save officion outstanding active year Save officion outstanding active active outstanding active year Save officion outstanding	4533     4533       6500     9600       6510     9600       6513     9500       6513     9500       6513     9500       1333     1       1333     1       1334     1       1335     1       1336     1       1338     1	Particulars		As at March 31, 2021	As at March 31, 2020
secure service contract servi	Securities Period     352       Securities Pe			415.13	391.22
Carteral reserve Carteral reserve Res	current recover current Recover station of above under Promession and above under Promession current Recover and above under Promession current Recover and above under Promession current Recover and above under Promession current Recover above at the default r			25.52	25.5
Addition of the vertice	Contract reserves     9,000       Contres reserv	General rest		13,38	13.3
Realment actimuts Realment actimuts Realment actimuts Real activity activity Real activity	Realement entered ente		U S	966.00	811.1
Tests of both of detarted night accurt.     1423.84     1,       Tests of both of detarted night were     1423.84     1,423.84       Securities premiun     391.22     1,423.84       Act: Issued of shares byter represental althorms:     391.22     1,433.13       Act: Issued of shares byter represental althorms:     391.22     1,433.13       Act: Issued of shares byter represental althorms:     391.22     1,433.13       Act: Issued of shares byter representation reserve     2,339.12     2,339.13       Act: Issued of shares byter representation reserve     2,339.13     2,339.13       Balance at the beginning of the vear     4,45.13     3,33       Act: Issued of shares byter reserve     2,339.13     2,339.13       Balance at the beginning of the vear     2,359     3,338.14       Act: Reserve of the byter     2,338.14     1,33.88       Balance at the beginning of the vear     2,552     2,552       Balance at the beginning of the vear     3,13.88     3,13.88       Act: Reserve alter beginning of the vear     3,13.88     3,13.88       Balance at the beginning of the vear     3,13.88     3,13.88       Balance at the beginning of the vear     3,13.88     3,13.88       Balance at the beginning of the vear     3,13.88     3,13.88       Balance at the beginning of the vear     3,13.88	Table of the order of the vertice	Retained ea		3.78	9.14
Securities premiun     39.122       Balance at the beginning of the varrants     245.134       Add: Issued of shares under Preferential allotment     23.91       Add: Issued of shares under Preferential allotment     23.91       Add: Issued of shares under Preferential allotment     23.91       Balance at the beginning of the varrants     23.91       Add: Issued of shares under Preferential allotment     23.91       Balance at the beginning of the varrants     23.52       Balance at the beginning of the varrants     23.52       Balance at the beginning of the varrants     23.52       Balance at the beginning of the varrant     23.55       Balance at the beginning of the varrant     23.55       Balance at the beginning of the varrant     23.55       <	Securities premiu       391.22         Balance and the besimined of the event and the besimined of share worther the preferencial allother the the state worther chorners and of share worther the preferencial allother the the state worther chorners and of share warrants and of share worther chorners and of the vert chorners and of the vert chorners and of the vert chorners and the besiming of the event chorners and the besiming of the vert chorners and of the vert chor	Share option Total	oussanging account	1,423.81	1,250.37
Securities promoting of the vertices by concess and of shares warrants and of shares by conversion of share warrants and its used of shares may represent of shares warrants and its used of shares more referenced in the process and of shares warrants and its used of shares more referenced in the process and the proces	Securities are not the vertice and the vertice				
Add: listened of states by or use second of states by comestion of states by comestion of states by comestion of states by comestion and comestion account account account and comestion account	Addition of the year warrants       Addition of the year warrants         Addition of the year warrants       Addition of the year         Addition of the year       Addition of the year      <		remium « koninning of the vest	391.22	212.5
Add: Issued of shares under preferential allotment:     2333       Add: Issued of shares under Company's emplores stock option black stock option bases and of the year     2353       Bebenture retermution reserve     2552       Balance at the bebring of the year     13.38	Add: Issued of shares under Preferential allormatic     2339       Add: Issued of shares under Preferential allormatic     2339       Balance at the end of the year     23,53       Balance at the end of the year     25,53       Balance at the end of the year     25,53       Balance at the end of the year     25,53       Balance at the balaning of the year     25,53       Balance at the balaning of the year     25,53       Balance at the balaning of the year     11,336       Balance at the end of the year     11,336<	מללי זכניומל	e obginimity of charte your e shares by conversion of share warrants	6.1	
add: issued of shares under Company's employee stock option plan         Beamer as the end of the year         Determine at the Beginning of the year         Balance at the end of the year         Balance at the end of the year         Add : Reburds Nublembel to owners of the Company         Balance at the end of the year         Balance at the end of the year <td< td=""><td>Add: Issued of shares or under Company's employee stock option planear the end of the year       445.13         Belance at the belanding the ware ideaming at the belanding the year       25.52         Defaulting the year       25.52         General treasment       13.38         Balance at the belanding the year       25.52         General treasment       13.38         Balance at the belanding of the year       25.52         Balance at the belanding of the year       13.38         Balance at the belanding at the year       13.38         Balance at the belanding at the year       13.38         Balance at the end of the year       13.38         Balance at the end of the year       13.38</td><td>Add: Issued</td><td>or status of y surface of a surface of the surface</td><td>-0 FC</td><td>7.1</td></td<>	Add: Issued of shares or under Company's employee stock option planear the end of the year       445.13         Belance at the belanding the ware ideaming at the belanding the year       25.52         Defaulting the year       25.52         General treasment       13.38         Balance at the belanding the year       25.52         General treasment       13.38         Balance at the belanding of the year       25.52         Balance at the belanding of the year       13.38         Balance at the belanding at the year       13.38         Balance at the belanding at the year       13.38         Balance at the end of the year       13.38         Balance at the end of the year       13.38	Add: Issued	or status of y surface of a surface of the surface	-0 FC	7.1
Blands at the end of the year Blands at the edd of the year Blands at the edd of the year Blands at the beginning of the year Add: Blands at the beginning of the year Add: Taraker from determetion (see note 46) Blands at the bronding Add: Taraker from determetion reserve Blands at the beginning of the year Add: Taraker from determetion reserve Blands at the beginning of the year Add: Taraker from determetion reserve Blands at the beginning of the year Add: Taraker from determetion reserve Blands at the beginning of the year Add: Taraker from determetion reserve Blands at the beginning of the year Add: Taraker from determetion reserve Blands at the beginning of the year Add: Taraker from determetion reserve Blands at the beginning of the year Add: Taraker from determetion reserve Blands at the beginning of the year Add: Taraker from determetion reserve Blands at the beginning of the year Add: Taraker from determetion reserve	Blance at the beginning of the year <b>Detention restorve</b> Blance at the beginning of the year Blance at the beginning of the year Add: Reating to business combilation (see note 46) Blance at the beginning of the year Add: Reating to business combilation (see note 46) Blance at the beginning of the year Add: Reating the year Add: Transfer from detecture redemption reserve Blance at the beginning of the year Add: Transfer from detecture redemption reserve Blance at the beginning of the year Blance at the end of the year Blance at the beginning of the year Blance at the beginning of the year Blance at the end of the year	Add: Issued	of shares under Company's employee stock option plan	415.13	391.2
Debenture redemption reserve         Balance at the beginning of the vear Add: Transferent or relating of the vear add: Transferent sets the Balance at the end of the vear Balance at the end of the vear         Balance at the end of the vear Balance at the end of the vear Balance at the end of the vear         Balance at the end of the vear Balance at the end of the vear         Balance at the end of the vear Balance at the beginning of the vear Balance at the beginning of the vear Add: Relating to business combination (see note 46) Balance at the beginning of the vear Add: Relating the vear         Balance at the beginning of the vear Add: Relating the vear Add: Relating the vear         Balance at the beginning of the vear Add: Addition down outstanding account Balance at the end of the vear         Balance at the end of the vear Add: Addition down outstanding account Balance at the end of the vear         Balance at the end of the vear Balance at the end of the vear         Share option outstanding account Balance at the end of the vear         Balance at the end of the vear     <	Debenture redemption reserve       Beharture redemption reserve         Balance at the beginning of the year       Add: Treserve         Add: Treserve       Easing at the beginning of the year         Balance at the beginning of the year       25.52         Balance at the beginning of the year       13.38         Balance at the beginning of the year       1	Balance at t	e end of the year		
Balance at the beginning of the year         Additination of the year         Balance at the beginning of the year <td>Balance at the beginning or the year Adding at the end of the year Balance at the end of the year Adding the year Adding the year Adding the year Adding the year Balance at the end of the year Adding the year Balance at the end of the year Adding the year Balance at the beginning of the year Balance at the end of the year Adding the year Balance at the beginning of the year Adding the year Balance at the beginning of the year Adding the year Balance at the end of the year Adding the year Balance at the beginning of the year Balance at the beginning of the year Balance at the end of</td> <td></td> <td>edemption reserve</td> <td></td> <td>80.00</td>	Balance at the beginning or the year Adding at the end of the year Balance at the end of the year Adding the year Adding the year Adding the year Adding the year Balance at the end of the year Adding the year Balance at the end of the year Adding the year Balance at the beginning of the year Balance at the end of the year Adding the year Balance at the beginning of the year Adding the year Balance at the beginning of the year Adding the year Balance at the end of the year Adding the year Balance at the beginning of the year Balance at the beginning of the year Balance at the end of		edemption reserve		80.00
Add: I ranserred to retained earnings add: I ranserred to retained earnings Earner at the beginning of the year Balance at the beginning of the year Balance at the beginning of the year add: Relating to business combination (see note 46) Balance at the beginning of the year Add: Relating to business combination (see note 46) Balance at the beginning of the year Add: Relating to business combination (see note 46) Balance at the beginning of the year Add: Relating to business of the Company Less: 1 Note motion above Less: 1 Note motion above Less: 1 Note motion above Balance at the end of the year Add the year	Add: Tanserred to retarine earlings         add: Tanserred to retarine earlings         Baince at the beginning of the year         Capital traserve         Baince at the beginning of the year         Baince at the earlith earlith         Baince at the beginning of the year         Baince at the beginning of the year         Baince at the earlith earlith         Baince at the earlithe year         Baince at the beginning	Balance at t			(80.00)
calance at the extend of the year       25.52         canceral reserve       25.52         Balance at the exploring of the year       25.52         Balance at the exploring of the year       13.38         Balance at the exploring of the year       13.38         Balance at the expliming of the year       13.38         Balance at the expliming of the year       13.38         Balance at the expliming of the year       13.38         Add: Relating to basinesing       13.38         Balance at the expliming of the year       13.38         Add: Relating to basinesing       13.38         Balance at the end of the year       13.38         Add: Relating to basinesing       13.38         Balance at the end of the year       13.38         Add: Relating the profits actinulates the owners of the Company       13.38         Add: Relating account       13.38         Balance at the end of the year       13.38         Add: Transfer for deadraid       15.489         Add: Transfer for deadraid       15.489         Add: Transfer for deadraid       15.489         Add: Atternoffs actinulating account       15.489         Add: Atter for deadraid       15.489         Add: Atternoffs actinulating account       91.4	addicte at the end of the year       25.52         Bance at the end of the year       25.52         Bance at the end of the year       13.38         Bance at the beginning of the year       13.38         Capital reserve       13.38         Bance at the beginning of the year       13.38         Add: Relating to Usines combination (see note 46)       13.38         Balance at the end of the year       13.38         Add: Ret profits attributable to owners of the Company       15.489         East is the beginning of the year       15.489         Balance at the beginning of the year       15.489         Add: Net profits attributable to owners of the Company       15.489         Less : Stored und paid       15.489         Less : Stored und baid       15.489         Less : Stored und paid       15.489<	Add: Iransft	erad to retainings		
General reserve       25.52         Balance at the beginning of the year       25.52         Balance at the end of the year       13.38         Capital reserve       13.38         Balance at the beginning of the year       13.38         Capital reserve       13.38         Balance at the beginning of the year       13.38         Add: Relating to business combination (see note 46)       13.38         Balance at the beginning of the year       13.38         Balance at the beginning of the year       13.38         Balance at the beginning of the year       13.38         Add: Relating to business combination (see note 45)       13.38         Balance at the beginning of the year       13.38         Add: Relating dubind pad       13.38         East: Tow divident pad       15.4.89         Less: Tow dividition during the year       15.4.8	General reserve       25:52         Balance at the beginning of the vear       25:52         Balance at the beginning of the vear       25:52         Balance at the beginning of the vear       25:52         Capital reserve       13:38         Balance at the beginning of the vear       13:38         Capital reserve       13:38         Balance at the beginning of the vear       13:49         Balance at the beginning of the vear       13:49         Balance at the end of the vear       13:49         Case : Trax of duband paid       13:48         Less : Trax of duband paid       13:48         Case : Trax of duband paid       14:40         Addition duband paid       15:49         Less : Trax of duband paid       15:49         Balance at the end of th	balance at t	ע פנס סן דוע אנים		
Balance at the beginning of the vear Balance at the end of the vear Capital reserve Balance at the beginning of the vear Add: Relating to business combination (see note 46) Balance at the beginning of the vear Balance at the beginning of the vear Add: Relating to business combination (see note 46) Balance at the beginning of the vear Relating to business combination (see note 46) Balance at the beginning of the vear Add: Relating to business combination (see note 46) Balance at the beginning of the vear Add: Relating to business combination (see note 46) Balance at the beginning of the vear Add: Intersfor from debenture redemption reserve Balance at the beginning of the vear Add: Transfor from debenture redemption reserve Balance at the beginning account Balance at the beginning account Balance at the beginning account Balance the beginning account Balance at the beginning account Balance at the beginning account Balance at the heading bala	Balance at the beginning of the year Balance at the end of the year Capital reserve Add: Relating to business combination (see note 46) Balance at the beginning of the year add: Relating to business combination (see note 46) Balance at the beginning of the year Retained each well of the year Add: Relating to business combination (see note 46) Balance at the beginning of the year Cad : Net profits attributable to owners of the Company Less : Tax on dividend paid Add: Transfer for debetwer redemption reserve Balance at the beginning of the year Cad : Retained and Add: Transfer to Scontrise premium reserve Balance at the end of the year Share option outstanding account Cad : Addition for the year Cad : Addition for the year		erve	75.52	25.5
Balance at the end of the year Capital reserve (13.38 Capital reserve (13.38 Capital reserve (13.38 (11.11 (13.48) (13	Balance at the end of the year <b>Capital reserve</b> <b>Balance at the end of the year</b> Add: Relating the year add: Relating of the year Add: Relating of the year Add: Retained earnings Balance at the end of the year Add: Net profits attributable to owners of the Company Less : Tax of induced paid Add: Transfer for debenture Balance at the end of the year Add: Add in the profits attributable to owners of the Company Less : Tax of induced paid Add: Add in the profits attributable to owners of the Year Add in the profits attributable to owners of the Company Less : Tax of induced paid Add in Add in the year Add	Balance at t	e beginning of the year	25.52	25.52
Capital reserve       13.38         Capital reserve       13.38         Balance at the beginning of the year       Addi real to be pointing of the year         Add read readings       811.11         Balance at the beginning of the year       811.11         Balance at the beginning of the year       13.38         Balance at the beginning of the year       811.11         Add: Transfer from debenture redemption reserve       954.99         Less: Tax on dividend paid       Less : Tax on dividend paid         Less: Tax on dividend paid       9.14         Add: Transfer from debenture redemption reserve       9.14         Balance at the beginning of the year       9.14         Balance at the end of the year       9.14         Balanc	Capital reserve       13.38         Balance at the beginning of the year       13.38         Add: Relating to business combination (see note 46)       13.38         Balance at the beginning of the year       13.38         Add: Relating to business combination (see note 46)       13.38         Balance at the beginning of the year       13.48         Retained earnings       811.11         Balance at the beginning of the vear       15.4.89         Less : Dividend paid       154.89         Less : Taxon dividend paid       154.89         Less : Taxon dividend paid       154.89         Balance at the end of the year       154.89         Add: Transfer from debenture redemption reserve       9.14         Balance at the end of the year       3.27         Add : Addition during the year       3.27         Balance at the end of the year       3.27         Balance at the end of the year       3.26         Balance at the end of the year       3.26         Balance at the end of the year       3.78	Balance at t	e end of the year		
Balance at the beginning of the year add: Relating to the year add: Relating to the year Balance at the Beginning of the year Retained earnings Balance at the beginning of the year Less : Tax on dividend paid Less : Tax on dividend paid Balance at the end of the year State option during account Balance at the end of the year Add : Addition during the year Cat a the end of the year Balance at the end of the year Cat a the end of the year Balance at the end of the year Balance at the end of the year Cat a the end of the year Balance at the balance at the balance at the end of the year Balance at the end of the year Balance at the balance athe balance	Balance at the beginning of the year add: Relating to business combination (see note 46) Balance at the beginning of the year Retained earnings Balance at the beginning of the year add: Transfer from debenture redemption reserve Balance at the end of the year Share option outstanding account Balance at the beginning of the year Add: add the year Share option outstanding account Balance at the end of the year add: add to beginning the year balance at the end of the year add: add to beginning the year balance at the end of the year add: add to beginning the year balance at the end of the year		ive	00 01	,
Add: Relating to business combination (see note 46) Balance at the end of the year Retained earnings Retained earnings Add : Net Profits attibutable to owners of the Company Less : Tax on four debarture redemption reserve Balance at the beginning of the year Add : Mattibutable to owners of the Company Less : Tax of the Vear Add : National and Add : Tarafter from debarture redemption reserve Balance at the beginning of the year Cata : Transfer to Securities premium reserve Balance at the end of the year Cata : Transfer to Securities premium reserve Balance at the end of the year Cata : Transfer the end of the year Balance at the end of the year	Add: Relating to business combination (see note 46)         Balance at the end of the year         Balance at the end of the year         Balance at the perions         Company         Add : Transfer from debenture redemption reserve         Balance at the end of the year         Share option outstanding account         Balance at the end of the year         Add : Transfer to Securities premium reserve         Balance at the end of the year		e beginning of the year	00.1	13 38
Balance at the end of the year Retained earnings Balance at the beginning of the year Add is net patheticable to owners of the Company Less : Diveloring tarthutable to owners of the Company Less : Diveloring the year Add: Transfer from debenture redemption reserve Balance at the beginning of the year Share option outstanding account Balance at the beginning of the year Add : Addition during the year Less : Transfer for debenture redemption reserve Balance at the beginning of the year Share of the reserve Balance at the head inning the year Less : Transfer for Securities premium reserve Balance at the end of the year Less : Transfer for during the period	Balance at the end of the year Retained earnings Balance at the beginning of the year Add: Transfer from debenture redemption reserve Balance at the end of the year Add: Transfer from debenture redemption reserve Balance at the end of the year Add : Addition during the year Balance at the end of the year	Add: Relatin	t to business combination (see note 46)	13.38	13.38
Retained earnings       811.11         Balance at the beginning of the vear       154.89         Balance at the beginning of the vear       154.89         Add in the profit       154.89         Less : Dividend paid       154.89         Less : Tax on dividend paid       154.89         Less : Tax on dividend paid       154.89         Less : Tax on dividend paid       154.80         Add: Transfer from debenture redemption reserve       966.00         Balance at the end of the year       9.14         Share option during the year       3.27         Add its of the year       3.78         Balance at the end of the year       3.78         Balance at the end of the year       3.78	Retained earnings       811.11         Balance at the beginning of the year       811.11         Balance at the beginning of the year       154.89         Act : Nichernfa sattibutable to owners of the Company       154.89         Less : Tax on dividend paid       165.4.89         Add: Transfer from debenture redemption reserve       966.00         Balance at the end of the year       9.14         Balance at the end of the year       13.27         Balance at the end of the year       3.18         Balance at the end of the year       3.78	Balance at t.	e end of the year		
Balance at the beginning of the year dad : Net benfa stributable to owners of the Company Less : Tax on dividend paid Less : Tax on dividend paid Add: Transfer from debenture redemption reserve Balance at the end of the year Share option during the year Add : Addition during the year East: Transfer to Securities premium reserve Balance at the end of the year Cart at the end of the year Balance at the end of the year Balance at the end of the year Cart at the end of the year Balance at the end of the year	Balance at the beginning of the year Balance at the beginning of the year Add: Transfer from debenture redemption reserve Balance at the end of the year Add: Transfer from debenture redemption reserve Balance at the bounding of the year Add : Addition during the year Balance at the end of the year		rnings	1118	658.1
Add : Net profits attributable to owners of the Company         Less : Dividend paid         Less : Dividend paid         Less : Dividend paid         Add: Transfer from debenture redemption reserve         Balance at the end of the year         Share option outstanding account         Balance at the beginning of the year         Add : Transfer to Securities premium reserve         Balance at the end of the year         Balance at the end of the year         Balance at the heginning of the year         Balance at the heginning of the year         Balance at the end of the year         Balance at the end of the year         Balance at the end of the year	Add : Net profits attributable to owners of the Company         Less : Tansfer from debenture redemption reserve         Balance at the end of the year         Share option outstanding account         Balance at the beginning of the year         Share option outstanding account         Balance at the beginning of the year         Share option outstanding account         Balance at the end of the year	Balance at ti	e beginning of the year		
Less : Joivdend paid Less : Tax on dividend paid Add: Transfer from debenture redemption reserve Balance at the end of the year Share option outstanding account Balance at the beginning of the year Add : Addition during the year Add : Transfer to Securities premium reserve Balance at the end of the year Balance at the end of the year	Less : Tax on dividend paid Less : Tax on dividend paid Add: Transfer from debenture redemption reserve Balance at the end of the year Share option outstanding account Share option outstanding account Less : Transfer to Securities premium reserve Balance at the end of the year Balance at the end of the year	Add : Net pr	ofits attributable to owners of the Company		33.9
Less : Tax on dividend paid ddd: Transfer from debenture redemption reserve Balance at the motiton of the year Share option uning of the year Add : Addition during the year Add : Addition during the year Balance at the end of the year Balance at the hole of the year Balance at the end of the year Balance at	Less : Tax on dividend paid ddd: Transfer from debenture redemption reserve Balance at the end of the year Share option pain of the year Add : Addition during the year Add : Addition during the year Balance at the end of the year <b>3.78</b> Balance at the end of the year	Less : Divide	baid brid		69
Add: Transfer from debenture redemption reserve     966.00     81       Balance at the end of the year     9.14       Share option outstanding account     9.14       Balance at the beginning of the year     3.27       Add : Addition during the year     8.63       Less: Transfer to Scurthes premium reserve     3.78       Balance at the not of the year     3.78	Add: Transfer from debenture redemption reserve       966.00       81         Balance at the end of the year       9.14         Share option outstanding account       3.27         Balance at the end of the year       3.27         Share option during the year       3.27         Balance at the end of the year       3.27         Balance at the end of the year       3.78         Balance at the end of the year       3.78	Less: Tax o.	dividend paid	5.0	80.0
Balance at the end of the year Share option outstanding account Balance at the beginning of the year Add : Addition during the year Less : Transfer of of the year Balance at do of the year Balance at the of othe year	Balance at the end of the year Share option outstanding account Balance at the beginning of the year Add : Addition during the year a.76 Balance at the end of the year a.76	Add: Transfé	r from debenture redemption reserve	966.00	811.1
9.14         Share option outstanding account         3.27         Balance at the beginning of the year         Add : Addition during the year         8.63         Less : Transfer to Scurtities premium reserve         Balance and of the year	9.14         Share option outstanding account         Balance at the beginning of the year         3.27         Add : Addition during the year         8.63         Less : Transfer to Securities premium reserve         Balance at the end of the year	Balance at t.	e end of the year		
Balance at the beginning of the year 3.27 Add : Addition during the year Balance at of the year 3.78 Balance and of the year	Balance at the beginning of the year add : Addition during the year Less : Transfer to Securities premium reserve Balance at the end of the year		n outstanding account	0	7.6
8.27 8.53 3.78	1 reserve		e beginning of the year		
emium reserve	emium reserve	Add : Additic	n during the year	3.2/ 0.62	
6/10		Less : Trans.	er to Securities premium reserve	010	1 a
		Balance at th	e end of the year	21/0	

# Nature and purpose of reserves :-

- Securities premium : Securities premium is used to record the premium on issue of shares. The reserve is utilised in accordance with the provisions of the Indian Companies Act, 2013 ("the Companies Act"). Ξ
- Debenture redemption reserve : The Companies Act requires that where a Company issues debentures, it shall create a debenture is debenture redemption reserve out of profits of the Company available for payment of dividend. The amounts credited to the debenture redemption reserve cannot be utilised by the Company except to redeem debentures. On redemption of debentures, amount is transferred to Retained earnings. Ξ
- General reserve : The general reserve is used from time to time to transfer profits from retained earnings for appropriation purposes. There is no policy of regular transfer. General reserves represents the free profits of the Company available for distribution. As per the Companies Act, certain amount was required to be transferred to General Reserve every time Company distribute dividend. General reserve is not an item of OCL, items included in the general reserve will not be reclassified to profit or loss. €
  - Capital reserve : The excess of fair value of net assets acquired over consideration paid in a business combination is recognised as capital reserve. The reserve is not available for distribution. 3
- Retained earnings : It represents unallocated/un-distributed profits of the Company. The amount that can be distributed as dividend by the Company as dividends to its equity shareholders is determined based on the separate financial statements of the Company and also considering the requirements of the Companies Act, 2013. Thus amount reported above are not distributable in entirety. Ξ

Share option outstanding account : The Company offers ESOP under which options to subscribe for the Company's share have been granted to certain employees and senior management. The share option outstanding account is used to recognise the value of equity settled share based payments provided as part of the ESOP scheme. (see note 40)

Items of other comprehensive income : It represents profits / (loss) of the Company which will not be reclassified to statement of profit or loss.





16	Borrowinas (Non-current)				(Rupees in	crore)	
	Particulars			As at March 31, 2021	As a March 31	at	
(a)	Term Loan: - From banks (i) Secured (see note (i) below)			124.48		245,29	
	<ul> <li>From others (unsecured)</li> <li>(i) Working capital facilities (see note (ii) below)</li> </ul>			100.00		÷	
	Total			224.48		245.29	
			s at 31, 2021			As at 31, 2020	
		Non current borrowings	Current Maturities of non-current borrowings	Non current borrowings	Current M of non-c borrow	urrent	
	(i) Term Ioan from banks are secured as follows: Term Loan facilities are secured by first pari passu charge through equitable mortgage of the company land and building situated at Plot No. A-19/A-20, Sikandarabad Industrial Area, Distt. Bulandshahar, Uttar Pradesh and Plot No. 332 to 338, Alur Village, Perandapalli, Hosur, Tamilnadu and Khasra No. 215, 223/1, 225/7-8, 225/9-10, 227/4, 231/2, 217/1-2 Part, 231/6 Part at Village Bendri, Tehsil Raipur, Dist. – Raipur and 443,444,538,539 Wadiaram Village Chegunta (Mandal) Medak district Telangana 502255.Term Loan facilities of APL Apollo Tubes Limited from banks are further secured by first pari passu charge on present and future movable fixed assets of the company situated at Plot No. 332 to 338, Alur Village, Perandapalli, Hosur, Tamilnadu and Khasra No. 215, 223/1, 225/7-8, 225/9-10, 227/4, 231/2, 217/1-2 Part, 231/6 Part at Village Bendri, Tehsil Raipur, Dist. – Raipur, and M-1, AddItional Murbad Industrial Area - V, Kudawali Murbad, Distt. Thane, Maharashtra and Residential Complex situated at Murbad, Distt. Thane, Maharashtra and 443,444,538,539 Wadiaram village Chegunta (Mandal) Medak district Telangana 502255. Term Ioan facilities are further secured by second charge on the entire present and future current assets of the company, Credit facilities are further secured by personel gurantee of the Mr. Sanjay Gupta and Mr. Vinay Gupta. The Ioan outstanding is repayable in 15 quarterly instalments commencing from April 2021 and ending in October 2024. Applicable rate of interest is 7.75%.	30,56	. 11.11	41,67		8.33	
	Term Loan facilities are secured by first pari passu charge through equitable mortgage of the company land and building situated at Plot No. A-19/A-20, Sikandarabad Industrial Area, Distt. Bulandshahar, Uttar Pradesh and Plot No. 332 to 338, Alur Village, Perandapalli, Hosur, Tamilnadu and Khasra No. 215, 223/1, 225/7-8, 225/9-10, 227/4, 231/2, 217/1-2 Part, 231/6 Part at village Bendri, Tehsil Raipur, Dist. – Raipur and 443,444,538,539 Wadiaram village Chegunta (Mandai) Medak district Telangana 502255-Term Loan facilities of APL Apollo Tubes Limited from banks are further secured by first pari passu charge on present and future movable fixed assets of the company situated at Plot No. A-19 and A-20, Sikandarabad Industrial Area, Distt. Bulandshahar, Uttar Pradesh and Plot No. 322 to 338, Alur Village, Perandapalli, Hosur, Tamilnadu and Khasra No. 215, 223/1, 225/7-8, 225/9-10, 227/4, 231/2, 217/1-2 Part, 231/6 Part at village Bendri, Tehsil Raipur, Dist. – Raipur, and M-1, Additional Murbad Industrial Area			38.89		11.11	


V, Kudawali Murbad, Distt. Thane, Maharashtra and Residential Complex situated at Murbad, Distt. Thane, Maharashtra and 443,444,538,539 Wadiaram village Chegunta (Mandal) Medak district Telangana 502255. (Mandal) Medak district Telangana 502255. Term loan facilities are further secured by second charge on the entire present and future current assets of the company. Credit facilities are further secured by personel gurantee of the Mr. Sanjay Gupta and Mr. Vinay Gupta. The loan outstanding was repayable in 18 quarterly instalments commencing from June 2020 and ending in September 2024. Applicable rate of interest is 8.75% - 8.95%. During the current year, loan has been repaid fully.

Term Loan facilities are secured by first pari passu charge through equitable mortgage of Term Loan facilities are secured by first pari passu charge through equitable mortgage of the company land and building situated at Plot No. A-19/A-20, Sikandarabad Industrial Area, Distt. Bulandshahar, Uttar Pradesh and Plot No. 332 to 338, Alur Village, Perandapalli, Hosur, Tamilnadu and Khasra No. 215, 223/1, 225/7-8, 225/9-10, 227/4, 231/2, 217/1-2 Part, 231/6 Part at village Bendri, Tehsil Raipur, Dist. – Raipur and 443,444,538,539 Wadiaram village Chegunta (Mandal) Medak district Telangana 502255.Term Loan facilities of APL Apollo Tubes Limited from banks are further secured with an end page in device and page the form banks are further secured with the page of the page of the page the form banks are further secured with the page of the page. S02253.1em Loan factures of APL Apollo Tubes Limited from banks are further sectred by first pari passu charge on present and future movable fixed assets of the company situated at Plot No. A-19 and A-20, Sikandarabad Industrial Area, Distt. Bulandshahar, Uttar Pradesh and Plot No. 332 to 338, Alur Village, Perandapalli, Hosur, Tamilhadu and Khasra No. 215, 223/1, 225/7-8, 225/9-10, 227/4, 231/2, 217/1-2 Part, 231/6 Part at village Rendri, Tehsil Raipur, Dist. – Raipur, and M-1, Additional Murhad Industrial Area – V, Kudawali Murbad, Distt. Thane, Maharashtra and Residential Complex situated at Murbad, Distt. Thane, Maharashtra and 443,444,538,539 Wadiaram village Chegunta Madal (Mandai) Medak district Telangana 502255. Term loan facilities are further secured by second charge on the entire present and future current assets of the company. Credit facilities are further secured by personel gurantee of the Mr. Sanjay Gupta and Mr. Vinay Gupta. The loan outstanding is repayable in 15 quarterly instalments commencing from April 2021 and ending in October 2024. Applicable rate of interest is 7.75%.

Term Loan facilities are secured by first pari passu charge through equitable mortgage of the company land and building situated at Plot No. A-19/A-20, Sikandarabad Industrial Area, Distt. Bulandshahar, Uttar Pradesh and Plot No. 332 to 338, Alur Village, Perandapalli, Hosur, Tamilnadu and Khasra No. 215, 223/1, 225/7-8, 225/9-10, 227/4, 231/2, 217/1-2 Part, 231/6 Part at village Bendri, Tehsil Raipur, Dist. – Raipur and 443,444,538,539 Wadiaram village Chegunta (Mandal) Medak district Telangana 502255. Term Loan facilities of APL Apollo Tubes Limited from banks are further secured by first pari passu charge on present and future movable fixed assets of the company situated at Plot No. A-19 and A-20, Sikandarabad Industrial Area, Distt. Bulandshahar, Uttar Pradesh and Plot No. 332 to 338, Alur Village, Perandapallil, Hosur, Tamilnadu and Khasra No. 215, 223/1, 225/7-8, 225/9-10, 227/4, 231/2, 217/1-2 Part, 231/6 Part at village Bendri, Tehsil Raipur, Dist. – Raipur, and M-1, Additional Murbad Industrial Area - V, Kudawali Murbad, Distt. Thane, Maharashtra and 443,444,538,539 Wadiaram village Chegunta (Mandal) Medak district Telangana 502255. Term Ioan facilities are further secured by second charge on the entire present and fluure current assets of the company. Credit facilities are further secured by personel unantee of the Mr. Sanjag Gupta and Mr. Vinag Gupta. The Ioan outstanding is pervayable in 11 quarterly instalments commencing from June 2021 and ending in December 2023. Applicable rate of interest Is 4.15%. Closing balance of Ioan as on March 31, 2021 is USD 7,233,268 (March 31, 2020 : USD 9,863,576) equivalent to Rupees Accounternt spires for 31, 2020 : Rupees 74.35 crore).

askins

Φ C





	As at March 31, 2021		As at March 31, 2020	
	Non current borrowings	Current Maturities of non-current borrowings	Non current borrowings	Current Maturities of non-current borrowings
cilities are secured by first pari passu charge through equitable mortgage of land and building situated at Plot No. A-19/A-20, Sikandarabad Industrial Bulandshahar, Uttar Pradesh and Plot No. 332 to 338, Alur Village, Hosur, Tamilnadu and Khasra No. 215, 223/1, 225/7-8, 225/9-10, 227/4, -2 Part, 231/6 Part at village Bendri, Tehsil Raipur, Dist. – Raipur and 539 Wadiaram village Chegunta (Mandal) Medak district Telangana Loan facilities of APL Apollo Tubes Limited from banks are further secured passu charge on present and future movable fixed assets of the company tot No. A-19 and A-20, Sikandarabad Industrial Area, Distt. Bulandshahar, and Plot No. 332 to 338, Alur Village, Perandapalli, Hosur, Tamilnadu and 15, 223/1, 225/7-8, 225/9-10, 227/4, 231/2, 217/1-2 Part, 231/6 Part at , Tehsil Raipur, Dist. – Raipur, and M-1, Additional Murbad Industrial Area - Murbad, Distt. Thane, Maharashtra and Residential Complex situated at t. Thane, Maharashtra and 443,444,538,539 Wadiaram village Chegunta Medak district Telangana 502255. Icilities are further secured by second charge on the entire present and tt assets of the company, Credit facilities are further secured by personel the Mr. Sanjay Gupta and Mr. Vinay Gupta. The loan outstanding was 6 to 13 quarterly instalments commencing from May 2019 to Sep 2021 and zember 2022 to May, 2023. Applicable rate of interest is 8.50 % to 10,10 % current year, Ioan has been repaid completely.	2	9 1 1	29,84	15,10
ared by first pari passu charge through equitable mortgage of fing situated at Plot No. A-19/A-20, Sikandarabad Industrial Uttar Pradesh and Plot No. 332 to 338, Alur Village, adu and Khasra No. 215, 223/1, 225/7-8, 225/9-10, 227/4, 6 Part at village Bendri, Tehsil Raipur, Dist. – Raipur and m village Chegunta (Mandal) Medak district Telangana of APL Apollo Tubes Limited from banks are further secured on present and future movable fixed assets of the company d A-20, Sikandarabad Industrial Area, Distt. Bulandshahar, 332 to 338, Alur Village, Perandapalli, Hosur, Tamilnadu and 5/7-8, 225/9-10, 227/4, 231/2, 217/1-2 Part, 231/6 Part at , Dist. – Raipur, and M-1, Additional Murbad Industrial Area - . Thane, Maharashtra and Residential Complex situated at iarashtra and 443,444,538,539 Wadiaram village Chegunta district Telangana 502255. rther secured by second charge on the entire present and e company. Credit facilities are further secured by personel ay Gupta and Mr. Vinay Gupta. The Ioan outstanding is in June 2021. Applicable rate of interest is 7.65%.		1.57	(#)	* V
n others are as follows: e Company has taken unsecured loan from Apollo Metalex Private owned subsidiary Company for meeting its operational working s. Loan is repayable upto 5 years as and when funds are available cable rate of interest is 8.50 % p.a.	100.0	0 =	2	<b>1</b> =1
	224.4	8 54.97	245.29	74.00

			(Rupees In crore)	
Part	Particulars	As at	As at	
		March 31, 2021	March 31, 2020	
a) Defe	erred payment (see note below)	0.78	0.72	
Tota	al	0.78	0.72	

Note :

The Company has a deferred liability related to sales tax of Rupees 1.05 crore of year ending March, 2016 payable in the year ending March, 2026. Using prevailing market interest rates for an equivalent loan of 10.00% in the year of grant, the fair value of loan is estimated at Rupees 0.78 crore as on March 31, 2021. The difference of Rupees 0.27 crore between the gross proceeds and the fair value of the loan is the benefit derived from the interest free deferred liability and is recognised as deferred income. (See note 20 & 24) (i)

### Provisions (Non-current) 18

			(Rupees in crore)	
	Particulars	As at	As at	
		March 31, 2021	March 31, 2020	
(a)	Provision for compensated absences	3.70	3.55	
(b)	Provision for gratuity (see note 39)	7.99	9.18	
	Total	11.69	12.73	





#### 20 Other Non-current liabilities

		(Rupees in crore)
Particulars	As at	As at
	March 31, 2021	March 31, 2020
Deferred income - government grant for		
<ul> <li>Purchase of equipment (see note (i) below)</li> </ul>	48.57	44,45
- deferred liability related to sales tax (see note (ii) below)	0.20	0.32
Total	48.77	44.77

#### Note:

(a)

(i)

(a) (b)

- (i) Deferred income arises in respect of import of capital goods without payment of custom duty under Export Promotion Capital Goods Scheme. The income will be recognised in Profit or loss on a straight line basis over the useful life of the related assets. (see note 38(b)(2)).
- (ii) The Company has a deferred liability related to sales tax of Rupees 1.05 crore of year ending March, 2016 payable in the year ending March, 2026. Using prevailing market interest rates for an equivalent loan of 10.00% in the year of grant, the fair value of loan is estimated at Rupees 0.78 crore as on March 31, 2021. The difference of Rupees 0.27 crore between the gross proceeds and the fair value of the loan is the benefit derived from the interest free deferred liability and is recognised as deferred income.

#### 21 Borrowings (Current)

		(Rupees in crore)
Particulars	As at	As at
	March 31, 2021	March 31, 2020
Loan repayable on demand		
- From banks (Secured)		
(i) Working capital facilities (see note (i) below)	208.42	244.61
Total	208.42	244.61

#### Nature of security :

Working capital facilities of APL Apollo Tubes Limited from banks are secured by first pari passu charge on entire present and future current assets and second charge on present and future movable fixed assets of the company situated at Plot No. A-19 and A-20, Sikandarabad Industrial Area, Distt. Bulandshahar, Uttar Pradesh and Plot No. 332 to 338, Alur Village, Perandapalli, Hosur, Tamilnadu and Khasra No. 215, 223/1, 225/7-8, 225/9-10, 227/4, 231/2, 217/1-2 Part, 231/6 Part at village Bendri, Tehsil Raipur, Dist. – Raipur, and M-1, Additional Murbad Industrial Area - V, Kudawali Murbad, Distt. Thane, Maharashtra and Residential Complex situated at Murbad, Distt. Thane, Maharashtra and 443,444,538,539 Wadiaram village Chegunta (Mandal) Medak district Telangana 502255.

Working capital facilities are further secured by second charge through equitable mortgage of the company land and building situated at Plot No. A-19/A-20, Sikandarabad Industrial Area, Distt. Bulandshahar, Uttar Pradesh and Plot No. 332 to 338, Alur village, Perandapalli, Hosur, Tamilnadu and Khasra No. 215, 223/1, 225/7-8, 225/9-10, 227/4, 231/2, 217/1-2 Part, 231/6 Part at village Bendri, Tehsil Raipur, Dist. – Raipur and 443,444,538,539 Wadiaram village Chegunta (Mandal) Medak district Telangana 502255. Credit facilities are further secured by personal gurantee of the Mr. Sanjay Gupta and Mr. Vinay Gupta.

#### 22 Trade payables (Current)

		(Rupees in crore)
Particulars	As at	As at
	March 31, 2021	March 31, 2020
Total outstanding dues of micro and small enterprises	3.85	0.85
Total outstanding dues other than micro and small enterprises	693.02	586.65
Total	696.87	587.50

The amount due to Micro and small enterprises as defined in "The Micro, Small and Medium Enterprises Development act, 2006" has been determined to the extent such parties have been identified on the basis of information available with the Company. The disclosures relating to Micro and Small Enterprises are as below:

		(Rupees in crore)
Particulars	As at March 31, 2021	As at March 31, 2020
(i) The principal amount remaining unpaid to supplier as at the end of the year	3.85	0.8
(ii) The interest due thereon remaining unpaid to supplier as at the end of the year	÷.	-
(iii) The amount of interest-due and payable for the period of delay in making payment (which have been paid beyond the appointed day during the year) but without adding the interest specified under this Act	÷	2
(iv) The amount of interest accrued during the year and remaining unpaid at the end of the year	Ξ	÷
(v) The amount of interest remaining due and payable to suppliers disallowable as deductible expenditure under Income Tax Act, 1961	-	-





23	Other financial liabilities (Current)		(Rupees in crore)
	Particulars	As at March 31, 2021	As at March 31, 2020
(a)	Security deposits	1.00	0.94
(b)	Current maturities of non-current borrowings (see note 16)	54.97	74.00
(c)	Payable on purchase of property, plant and equipment	5.24	0.51
(d)	Retention money payable	1.85	0.33
(e)	Unclaimed dividends	0.51	0.54
(f)	Interest accrued but due on borrowings	2.61	2.01
	Total	66.18	78.33

#### 24 Other current liabilities

			(Rupees in crore)	
Particulars	Particulars	As at	As at	
	March 31, 2021	March 31, 2020		
Statutory remittances		3.39	1.63	
Advance from customers Deferred income (see note	20)	29.40	7.62	
- Purchase of equipment	-	2.99	2.63	
- deferred liability related	o sales tax	0.07	0.07	
Total		35.85	11.94	

#### Provisions (Current) 25

			(Rupees in crore)
	Particulars	As at	As at
		March 31, 2021	March 31, 2020
(a)	Provision for compensated absences	0.20	0.34
(b)	Provision for gratuity (see note 39)	0.37	0.17
	Total	0.57	0.51

#### Current tax liabilities (net) 26

			(Rupees in crore)
	Particulars	As at	As at
		March 31, 2021	March 31, 2020
(a)	Provision for tax (March 31, 2021 : net of advance tax Rupees 46.90 crore)	1.02	(a)
	Totai	1.02	





#### Notes to the standalone financial statements for the year ended March 31, 2021

27	Revenue from operations		(Rupees in crore)
	Particulars	Year ended March 31, 2021	Year ended March 31, 2020
(a) (b)	Sale of products (see note (i) below) Other operating revenue (see note (ii) below) <b>Total</b>	5,815.93 192.03 <b>6,007.96</b>	5,704.40 226.41 <b>5,930.81</b>

Notes :

#### (i) Reconciliation of revenue recognised with contract price :

		(Rupees in crore)
Particulars	Year ended	Year ended
	March 31, 2021	March 31, 2020
Contract price	5,973.99	5,877.54
Adjustments for:		
Discount & incentives	(158.06)	(173.14)
Revenue from operations	5,815.93	5,704.40
Other operating revenue comprises		
Sale of scrap	189.00	217.62
Export incentives	3.03	8.67
Job work		0.12
	192.03	226.41

#### 28 Other income

(ii)

			(Rupees in crore)
	Particulars	Year ended	Year ended
		March 31, 2021	March 31, 2020
]	Interest income on fixed deposit	19.29	0.83
1	Interest income on others (see note 41)	13.80	11.55
1	Profit on sale of property, plant and equipment (net)	0.11	2
1	Profit on sale of assets held for sale	E)	1.46
- 1	Gain on foreign currency transactions (net)	1.43	1.21
	Profit on derivatives measured at fair value through profit & loss account		2.22
1	Provision written back for expected credit loss	1.21	-
	Miscellaneous income (see note below)	8.27	9.96
	Total	44.11	27.23

#### Note :

Miscellaneous income includes (a) unwinding of deferred income of Rupees 2.68 crores (March 31, 2020 : Rupees 2.44 crores), (b) Subvention interest income on export packing credit facilities of Rupees 4.67 crores (March 31, 2020 : Rupees 4.61 crores) and (c) Other miscellaneous income of Rupees 0.92 crores (March 31, 2020 : Rupees 2.91 crores).

#### 29 Cost of materials consumed

		(Rupees in crore)
Particulars	Year ended March 31, 2021	Year ended March 31, 2020
Inventories of raw material as at the beginning of the year	172.51	338.28
Add: Purchases during the year	4,415.21	4,543.41
Less: Inventories of raw material as at the end of the year	112.68	172.51
Total	4,475.04	4,709.18

#### 30 Change in inventories

			(Rupees in crore)
	Particulars	Year ended March 31, 2021	Year ended March 31, 2020
	Inventories at the end of the year:		
(a)	Finished goods	300.99	305.03
(b)	Stock in trade	4.17	1997 - 19
(c)	Work in progress	100.64	88.80
(d)	Rejection and scrap	14.39	6.12
		420.19	399.95
	Inventories at the beginning of the year:		
(a)	Finished goods	305.03	318.80
(b)	Work in progress	88.80	251
(c)	Rejection and scrap	6.12	7.55
		399.95	326.35
	Total	(20.24)	(73.60)

#### 31 Employee benefits expense

(a) (b)

askin

Charter(f)

Φ

	Linployee belients expense		(Rupees in crore)
	Particulars	Year ended March 31, 2021	Year ended March 31, 2020
)	Salaries and wages	72.37	89.16
)	Contribution to provident fund (see note 39)	3.00	3.02
À	Gratuity expense (see note 39)	1.89	1.98
28	Share-based payments to employees (see note 36(a) & 40)	3,27	3.68
1018	Staff welfare expenses	1.53	2,23
10		Q (D 20) 82.06	100.07
) 1=	Less: Allocation of common employee benefits expenses (see note 36(b))	S 04L 5.94	7.44
is / o	Total	J R 76.12	92.63
In	//	Q1 101	
51		10	
1	255	*	

#### Notes to the standalone financial statements for the year ended March 31, 2021

During the year, the Company recognised an amount of Rupees 6.31 crore (Year ended March 31, 2020 Rupees 6.72 crore) as remuneration to key managerial personnel. The details of such remuneration is as below :-

		(Rupees in crore)
Particulars	Year ended March 31, 2021	Year ended March 31, 2020
(i) Short term employee benefits	6.00	6,59
(ii) Post employment benefits (Gratuity expense)	0.17	0,07
(iii) Other long term employee benefits (Leave encashment expense)	0.14	0.06
	6.31	6.72

#### 32 **Finance costs**

		(Rupees in crore)
Particulars	Year ended March 31, 2021	Year ended March 31, 2020
) Interest expense :		
(i) working capital facilities	29.23	47.86
(ii) term loan	21.73	14.23
(iii) debentures		16.05
(iv) delayed payment of income tax	0.54	÷7
(v) on leases	0.06	0.01
	51.56	78.15
o) Other borrowing cost	3.33	3.99
Total	54.89	82.14

#### 33 Depreciation and amortisation expense

		(Rupees in crore)
Particulars	Year ended	Year ended
Particulars	March 31, 2021	March 31, 2020
Depreciation on property, plant and equipment (see note 2(a))	66.12	67.03
Amortisation on right of use assets (see note 2(b))	0.90	0.90
Amortisation on intangible assets (see note 2(c))	1.06	0.94
Depreciation on capital work in progress	0.10	0.04
Total	68.18	68.91

#### 34 Other expenses

			(Rupees in crore)
	Particulars	Year ended	Year ended
	Faiticulais	March 31, 2021	March 31, 2020
	Freight outward	176.29	188.48
	Power and fuel	43.64	56.27
	Consumption of stores and spare parts	33.85	45.52
	Derivatives measured at fair value through profit & loss account	0.20	-
	Advertisement and sales promotion	22.38	49.00
	Rent	5.02	5.00
	Travelling and conveyance	2.78	5.96
	Legal and professional charges (see note (i) below)	4.27	6.17
	Job work charges		0.38
	Repair and maintenance:		
	(i) Building	0.10	0.09
	(ii) Plant and machinery	3.31	4.04
	(iii) Others	1.16	1.39
	Rates and taxes	2.25	3.79
	Security services	1.75	1.59
)	Allowance for expected credit loss	-	2.30
	Allowance for doubtful advances	0.56	(#)
	Allowance for doubtful claims receivable	0.27	
	Bad debts written off		0.02
	Loss on sale of property, plant and equipment (net)	220	0.19
	Corporate social responsibility (see note 35)	2.56	0.13
	Provision for slow moving inventory of spares & consumables	0.81	0.22
	Insurance	1.49	1.23
	Management support services	0.31	1.84
)	Miscellaneous expenses	5.41	6.45
		308.41	380.06
)	Less: Allocation of common expenses (see note 36(b))	9.38	16.27
	Total	299.03	363.79

Note :-Legal and professional charges include auditor's remuneration (excluding indirect taxes) as follows : (i)

Total	0.02	0.02
(b) To cost auditors for cost audit	0.02	0.02
Total	0.92	1.31
Reimbursement of expenses	0.01	0.10
For other services	0.01	0.12
For audit (including quarterly limited reviews)	0.90	1.09
(a) To statutory auditors		

askins





#### Notes to the standalone financial statements for the year ended March 31, 2021

#### 35 Corporate social responsibility

As per Section 135 of the Companies Act, 2013, a company, meeting the applicability threshold, needs to spend at least 2% of its average net profit for the immediately preceding three financial years on corporate social responsibility (CSR) activities. A CSR committee has been formed by the Company as per the Act. The funds were primarily allocated to a corpus and utilized through the year on these activities which were specified in schedule VII of the Companies Act,2013:

			(Rupees in crore
Particulars			Year ended March 31, 2021
Amount required to be spent as per section 135 of	Companies Act, 2013		2,5
Particulars	In Cash	Yet to be paid in cash	Total
Amount spent during the year out of the above 1) Construction / acquisition of any asset			
2) On purposes other than(1) above	1.56	1.00	2.5
=, parprese tant(-, totto	1.56	1.00	2.5

Consequent to the Companies (Corporate Social Responsibility Policy) Amended Rules, 2021 ("the rules"), the Company has subsequent to balance sheet date has deposited amount of Rupees 1.00 crore to a separate bank account.

Particulars			Year ended March 31, 2020
Amount required to be spent as per section 135 of Companies Act	:, 2013		2.8
Particulars	In Cash	Yet to be paid in cash	Total
Amount spent during the year out of the above :			
			~
1) Construction / acquisition of any asset			
<ol> <li>Construction / acquisition of any asset</li> <li>On purposes other than(1) above</li> </ol>	0.13	-	0.1





#### Notes to the standalone financial statements for the year ended March 31, 2021

#### 36 Allocation of common expenses

- (a) The Company has charged back the "Share based expenses" to employees (included under "Employee benefits expense" in note 31) incurred by it to its group companies on cost i.e. on cost to cost basis. The allocation of common expenses has been carried out on the basis of share options held of the Company by employees of the respective companies.
- (b) The Company has charged back the common expenses (included under "Employee benefits expense" in note 31 & "Other expenses" in note 34) incurred by it to its group companies on cost i.e. on cost to cost basis. The allocation of common expenses has been carried out on the basis of turnover of the respective companies, as per latest financial statements / results.

#### 37 Earnings per Equity share

The following table reflects the profit and shares data used in the computation of basic and diluted earnings per share.

	(Rupees in crore, unless otherwise state	
Particulars	Year ended March 31, 2021	Year ended March 31, 2020
Profit for the year attributable to the owners of the Company used in calculating basic and diluted earnings per share	153.78	115.01
Weighted average number of equity shares used as the denominator in calculating basic earnings per share	12,45,75,268	12,24,47,434
Adjustments for calculation of diluted earnings per share (Employee stock option)(Number)	4,38,000	10,83,740
Weighted average number of equity shares and potential equity shares used as the denominator in calculating diluted earnings per share	12,50,13,268	12,35,31,174
Nominal value of equity shares (see note 15(a)(5))	2	2
(a) Basic earnings per share in Rupees	12.34	9.39
(b) Diluted earnings per share in Rupees	12.30	9.31

In compliance with Indian Accounting Standard 33 - 'Earnings per share', the disclosure of earnings per share for the year ended March 31, 2021 and March 31, 2020 has been arrived at after giving effect to the above sub-division. Also see note 15(a)(5).

#### 38 Contingent liabilities and commitments (to the extent not provided for)

		(Rupees in crore)
Particulars	As at March 31, 2021	As at March 31, 2020
Contingent liabilities (for pending litigations)		
(1) Disputed claims/levies in respect of sales tax:		
- Reversal of input tax credit	7.44	7.44
- Provisional Assessment	1.77	1.77
	9.21	9.21
(2) Disputed claims/levies In respect of excise duty:	14 <u>0</u>	
- Excise demand on excess / shortages	6.34	6.34
	6.34	6.34
<ul> <li>(3) Disputed claims/levies in respect of service tax;</li> <li>Availability of input credit</li> </ul>	0.94	0.94
(4) Disputed claims/levies in respect of income tax	3.40	0.84
(5) Contribution to provident fund under the Employees Provident Fund & Miscellaneous provisions Act, 1952 (see note (II) below)	Sc.	2
Total	19.89	17.33

(i) During the year, the Company has discounted the sales bill from the banks for Rupees Nil crore (March 31, 2020 Rupees 0.28 crore).

- (ii) Based upon the legal opinion obtained by the management, there are various interpretation issues and thus management is in the process of evaluating the Impact of the recent Supreme Court Judgement in relation to non-exclusion of certain allowances from the definition of "basic wages" of the relevant employees for the purpose of determining contribution to provident fund under the Employees Provident Fund & Miscellaneous provisions Act, 1952. Pending issuance of guidelines by the regulatory authorities on the application of this ruling, the impact on the Company, If any, can not be ascertained.
- (iii) The Company has reviewed all its pending litigations and proceedings and has adequately provided for where provisions are required and disclosed as contingent liabilities where applicable, in its standalone financial statements. The Company does not expect the outcome of these proceedings to have a materially effect on its standalone financial statements.

#### (b) Commitments

3

(c)

(a)

(1) Estimated amount of contracts remaining to be executed on capital account and not provided for

(i) Property, plant and equipments

169.06

89.65

(2) The Company has obtained EPCG (Export Promotion Capital Goods Scheme) licenses for importing the capital goods without payment of basic custom duty against submission of bonds.

The export obligation is to be fulfilled within a period of 6 years from the date of issuance of license. Under this scheme the Company has to achieve FOB value of exports which will be 6 times of duty saved. Accordingly the Company is required to export of FOB value of Rupees 117.79 crore (March 31, 2020 Rupees 174.73 crore) against which the Company has saved a duty of Rupees 19.63 crore (March 31, 2020 Rupees 29.12 crore).

(3) The Company has entered in Power Supply Agreement with a Vendor. As per agreement, the Company is required to draw an 'Annual Contracted Quantity' of 55 Lacs KWH for a period of 5 years having estimated power purchase price of Rupees 3.08 crore (March 31, 2020 : Rupees 3.08 crore).

(4) The Company has given corporate guarantees on behalf of its three subsidiaries I.e. Apollo Metalex Private Limited, Shri Lakshmi Metal Udyog Limited and Apollo Tricoat Tubes Limited for loans and credit facilities taken by them from banks and financial Institutions. The loan outstanding as at March 31, 2021 of Apollo Metalex Private 5 Ulfilted is Rupees 70.43 crore (March 31, 2020 Rupees 90.01 crore), Shri Lakshmi Metal Udyog Limited Is Rupees Nil crore (March 31, 2020 Rupees 67.28 crore) and Apollo Throat Tubes Limited Is Rupees 62.03 crore (March 31, 2020 Rupees 112.56 crore).

(5) The company has other commitments, for purchase orders which are issued after considering requirements per operating cycle for purchase of services, employee's Accepted is The Company does not have any other long term commitments or material non-cancellable contractual commitments /contracts, including de foative contracts for Which there were any material foreseeable losses.

There has been to delays in transferring amounts, required to be transferred, to the Investor Education and Protection Fund by the Company.

#### Notes to the standalone financial statements for the year ended March 31, 2021

#### 39 Employee benefit obligations

		(I	Rupees in crore)
Particulars	A	s at March 31, 2021	
	Current	Non-current	Total
Gratuity Present value of obligation	0.37	7.99	8.36
Total employee benefit obligations	0.37	7.99	8.36
Pertinden	A	s at March 31, 2020	
Particulars	Current	Non-current	Total
Gratuity Present value of obligation	0.17	9.18	9.35
Total employee benefit obligations	0.17	9.18	9.35

#### (a) Defined benefit plans

#### a) Gratuity

The gratuity scheme provides for lump sum payment to vested employees at retirement/death while in employment or on termination of employment of an amount equivalent to 15 days salary payable for each completed year of service or part thereof in excess of 6 months subject to a limit of Rupees 0.20 crore (March 31, 2020 Rupees 0.20 crore). Vesting occurs upon completion of 5 years of service.

During the year, the Company has made contribution of Rupees 1.00 crore (March 31, 2020 : Rupees 0.68 crore) to APL Apollo Tubes Limited Employees Group Gratuity Trust which has made further contribution to Kotak Mahindra Life Insurance Co. Ltd.

#### (b) Defined contribution plans

The Company makes Provident Fund contributions which are defined contribution plans, for qualifying employees. Under the schemes, the Company is required to contribute a specified percentage of the payroli costs to fund the benefits. The Company recognised Rupees 3.00 crore (Year ended March 31, 2020 Rupees 3.02 crore) for Provident Fund contributions in the statement of profit and loss. The contributions payable to these plans by the Company are at rates specified in the rules of the schemes. The obligation of the Company is limited to the amount contributed and it has no further contractual nor any constructive obligation.

#### (c) Movement of defined benefit obligation:

The amounts recognised in the balance sheet and the movements in the net defined benefit obligation over the year are as follows:

(Rupees in crore)
Gratuity
6.06
1.51
0.47
1.98
0.68
1.3
0.01
0.17
(0.01
1.52
(0.20
10.0
10.0
1,20
0.6
(0.0
1.89
(0.0
(0.4
(1.0
0.0
(1.49
(0.6
9.7

Note :

S

m a

(i)

askins

Chartered

Accopitants

\*

e

The Company completed the acquisition of a production unit (located at Chegunta, Hyderabad of M/s Taurus Value Steel & Pipes Private Limited ("Taurus") on May 27, 2019 along with its employees (see note 46). The Company has carried out acturial valuation of such employees. Further Taurus has transferred gratulty fund of such employees to the APL Apolo Tubes Limited Employee Group Gratuity Trust and accordingly gratuity liability in the Company has been recognised.

wholly

owned

LHI

The Company has transferred some employees on payroll of APL Apollo Tubes Limited to Apollo Building Products Private Limited (a subsidiary of the Company). Accordingly, corresponding liability has been transferred to the Apollo Building Products Private Limited.

#### Notes to the standalone financial statements for the year ended March 31, 2021

#### (d) Movement of Plan Assets

		(Rupees in crore)
Particulars	Year ended March 31, 2021	Year ended March 31, 2020
Opening balance	0.69	+
Contribution by the employer	1.00	0.68
Expected return on plan assets	0.04	1
Acturial gains / loss	(0.01)	0.01
Benefits paid	(0.33)	
Closing balance	1.39	0.69

#### (e) Net asset / (liability) recognised in the Balance Sheet

		(Rupees in crore)
Particulars	Year ended March 31, 2021	Year ended March 31, 2020
Present value of defined benefit obligation	9.75	10.04
Less : Fair value of plan assets	1.39	0.69
Funded status- Surplus/ (Deficit)	(8.36)	(9.35)
Unrecognised past service costs	54) -	6 تقرآ
Net liability recognised in the Balance Sheet	(8.36)	(9.35)
Category of assets		
Funds managed by Insurer	100.00%	100.00%

#### (g) Post-Employment benefits

(f)

The significant actuarial assumptions were as follows:

Particulars	Year ended March 31, 2021	Year ended March 31, 2020
Discount rate	7.09%	6.77%
Salary growth rate	8.00%	8.00%
Expected Return on Assets	6.77%	-
Retirement age	60 Years	60 Years
Mortality	Indian Assured Lives Mortality 2012-14	Indian Assured Lives Mortality 2012-14
Attrition Rate		
18 to 30 years	3.00%	3.00%
30 to 45 years	2.00%	2.00%
Above 45 years	1.00%	1.00%

Notes :

(1) The discount rate is based on the prevailing market yield of Indian Government Securities as at Balance Sheet date for the estimated term of obligation.

- (2) The estimate of future salary increase considered in actuarial valuation takes into account inflation, seniority, promotion and other relevant factors such as supply and demand in the employment market.
- (h) The Company expects to make a contribution of Rupees 9.83 crores (March 31, 2020: Rupees 11.02 crores) to the defined benefit plans during the next financial year.

#### (i) Sensitivity analysis

The sensitivity of the defined benefit obligation to changes in the weighted principal assumptions is :

	(Rupees in crore)		
	Year ended March 31, 2021	Year ended March 31, 2020	
Gratuity			
Discount rate (increase by 1%)	(1.17)	(1.30)	
Salary growth rate (increase by 1%)	1.39	1.52	

	(Rupees in crore)		
	Year ended March 31, 2021	Year ended March 31, 2020	
Gratuity			
Discount rate (decrease by 1%)	1.42	1.56	
Salary growth rate (decrease by 1%)	(1.17)	(1.29)	

The above sensitivity analyses are based on a change in an assumption while holding all other assumptions constant. In practice, this is unlikely to occur, and changes in some of the assumptions may be correlated. When calculating the sensitivity of the defined benefit obligation to significant actuarial assumptions the same method i.e. projected unit credit method has been applied as that used for calculating the defined benefit liability recognised in the balance sheet.

#### (j) Risk exposure

askins

Chartered

Accountents

Ð

P

 $^{\lambda}$ 

The defined benefit obligations have the undermentioned risk exposures :

Interest rate risk : The defined benefit obligation calculated uses a discount rate based on government bonds. If bond yields fall, the defined benefit obligation will tend to increase.

Salary Inflation risk : Higher than expected increases in salary will increase the defined benefit obligation.

bemographic risk : This is the risk of variability of results due to unsystematic nature of decrements that include mortality, withdrawal, disability and comment. The effect of these decrements on the defined benefit obligation is not straight forward and depends upon the combination of salary increase, discount rate and vesting criteria.

trivestment risk : The present value of the defined benefit plan liability is calculated using a discount rate determined by reference to compare bond yields; if the return on plan asset is below this rate, it will create a plan deficit.

#### (k) Defined benefit liability and employer contributions

The weighted average duration of the defined benefit obligation is 16.95 years (March 31, 2020 : 17.65 years). The expected maturity analysis of undiscounted gratuity is as follows:

		(Rupees in crore)
Destinutes	Year ended	Year ended
Particulars	March 31, 2021	March 31, 2020
Less than a year	0.38	0.18
Between 1 - 1 years	0.28	0.37
Between 2 - 3 years	0.44	0.42
Between 3 - 4 years	0.67	0.57
Between 4 - 5 years	0.75	0.71
Bevond 5 years	6.01	6.48
Total	8.53	8,71

#### 40 Share Based Payments

#### (a) Employee Share Option Plan :

(i) The ESOS scheme titled "Employee Stock Option Scheme 2015" (ESOS 2015) was approved by the shareholders through postal ballot on July 27, 2015 and December 22, 2015. 7,50,000 options are covered under the Scheme for 750,000 Equity shares (before giving effect of share split).

(ii) During the financial year 2015-16, the Nomination and Remuneration Committee in its meeting held on July 28, 2015 has granted 724,000 options respectively under the ESOS to eligible employees of the Company and its subsidiaries. Each option comprises one underlying equity share. The options granted vest over a period of 4 years from the date of the grant in equal proportion of 25% each year. Options may be exercised within 4 years. The exercise price of each option is the market price of the shares on the stock exchange with the highest trading volume, one day before the date of grant of options. The exercise price has been determined at Rupees 452.60 per share.

(iii) During the financial year 2016-17, the Nomination and Remuneration Committee in its meeting held on January 28, 2017 has granted 45,000 options under the ESOS to eligible employees of the Company and its subsidiaries. Each option comprises one underlying equity share. The options granted vest over a period of 4 years from the date of the grant in equal proportion of 25% each year. Options may be exercised within 4 years. The exercise price of each option is the market price of the shares on the stock exchange with the highest trading volume, one day before the date of grant of options. The exercise price has been determined at Rupees 1,028.80 per share.

(iv) During the financial year 2017-18, the the Nomination and Remuneration Committee in its meeting held on September 9, 2017 and February 5, 2018 has granted 96,000 and 70,000 options respectively, under the ESOS to eligible employees of the Company and its subsidiaries. Each option comprises one underlying equity share. The options granted vest over a period of 4 years from the date of the grant in equal proportion of 25% each year. Options may be exercised within 4 years. The exercise price of each option is the market price of the shares on the stock exchange with the highest trading volume, one day before the date of grant of options. The exercise price has been determined at Rupees 1,633.05 and Rupees 2,124.10 respectively per share.

(v) During the financial year 2019-20, the Nomination and Remuneration Committee in its meeting held on November 9, 2019 has granted 95,000 options under the ESOS to eligible employees of the Company and its subsidiaries (whether in India or abroad). Each option comprises one underlying equity share. The options granted vest over a period of 4 years from the date of the grant in equal proportion of 25% each year. Options may be exercised within 5 years. The exercise price of each option is the market price of the shares on the stock exchange with the highest trading volume, one day before the date of grant of options. The exercise price has been determined at Rupees 1,438.55 per share.

(vi) During the financial year 2019-20, the Nomination and Remuneration Committee in its meeting held on November 9, 2019 also recommended reduction in exercise price of options granted on September 9, 2017 and February 5, 2018 to reflect the fall in Company's share prices. The same was approved by shareholders of the Company on January 27, 2020 through postal ballot. The revised exercise price of each option is the market price of the shares on the stock exchange with the highest trading volume, one day before the date of reduction in exercise price. The revised exercise price has been determined at Rupees 1,438.55 per share.

#### (b) The following share based payment arrangements were in existence during the current and prior years:

Number of options granted (before giving effect of share split)	Grant Date	Expiry Date	Exercise Price (see note below)	Fair Value at grant date
			(Amount in Rupees)	(Amount in Rupees)
7,24,000	July 28, 2015	January 26, 2020	452.60	168.88
46,000	January 28, 2017	July 29, 2021	1,028.80	354.56
96,000	September 9, 2017	October 3, 2022	1,438.55	
70,000	February 5, 2018	August 6, 2022	1,438.55	751.34
95,000	November 9, 2019	May 9, 2024	1,438.55	466.08

i) The earlier exercise price of the Options granted on September 9, 2017 and February 5, 2018 were Rupees 1,633.05 and Rupees 2,124.10 respectively. The exercise price of these options has been reduced in previous year (See note (a) (vi) above).

#### (c) Fair value option granted/ modified

(i) No options granted during the year. The weighted average fair value of the share options granted in previous year is Rupees 466.08. Options were priced using Black Scholes Model. Basis of valuation of option granted during previous year March 31, 2020 are as follows:

	Grant on November 9, 2019
Grant date share price (before giving	
effect of share split)	1,438.55
Exercise Price (before giving effect of	
share split)	1,438.55
Expected volatility	33.33%-34.97%
Option Life	3-4.5
Dividend yield	0.80%
Risk Ree Interest Rate	6,07%-6,37%





(ii) During the previous year ended March 31, 2020, the incremental fair value of the options granted on September 9, 2017 and February 5, 2018 due to modification was determined at Rupees 131.46 and Rupees 372.36 respectively which has been recognised as expense over the period from the modification date to the end of vesting period. The expense of original option grant will continue to be recognised as if the terms had not been modified.

The incremental fair value of the options has been determined using the Black Scholes Model with the following model inputs :

n	Original Grant on September 9, 2017	Original Grant on February 5, 2018
Modification date share price (before		
giving effect of share split)	1,438.55	1,438.55
Revised Exercise Price (before giving		
effect of share split)	1,438.55	1,438.55
Expected volatility	33.49%-34.96%	33.28%-33.96%
Option remaining Life	1.31-2.12	1.51-2.53
Dividend yield	0.80%	0.80%
Risk-free Interest Rate	5.45%-5.70%	5.70%-6.23%

#### (d) Movement in share option during the year (see note (f) below)

The following reconciles the share options outstanding at the beginning and end of the year:

1	Year ended March 31, 2021		Year ended M	larch 31, 2020
	Number of options Weighted Average Exercise Price		Number of options	Weighted Average Exercise Price
		(Amount in Rupees)		(Amount in Rupees)
Balance at the beginning of the year	1,083,740#	283.46	1,365,615	241.54
Granted during the year	1.37		4,75,000	287.71
Vested during the year	254,375	281.07	740,985	134.24
Lapsed during the year	94,815		1,63,705	
Forfeited during the year	( <b></b>	e.	1	>
Exercised during the year	5,50,925	279.34	5,93,170	92.22
Expired during the year		-		
Options outstanding at the end of the year	438,000\$	287.71	1,083,740#	283.46
Options available for grant	1,09,180	-	14,365	-

As at March 31, 2020, 314,835 options were vested but not exercised. As at March 31, 2021, 10,500 options were vested but not exercised.

#### (e) Share option exercised (see note (f) below) :

Share option exercised during the year ended March 31, 2021	Number exercised/allotted	Exercise/Allotment date	Share Price at exercise/allotment date
			Rupees
Granted on January 28, 2017, February 05, 2018 & September 09, 2017	2,81,820	August 31, 2020	480.62
Granted on September 09, 2017	60,355	October 22, 2020	592.45
Granted on November 9, 2019	59,375	November 19, 2020	646.98
Granted on November 9, 2019	37,500	December 31, 2020	883.00
Granted on February 05, 2018	87,500	March 2, 2021	1,157.40
Granted on January 28, 2017	24,375	March 18, 2021	1,219.60

Share option exercised during the year ended March 31, 2020	Number exercised/allotted	Exercise/Allotment date	Share Price at exercise/allotment date
			Rupees
Granted on July 28, 2015	5,84,420	December 4, 2019	314.58
Granted on January 28, 2017	8,750	March 30, 2020	244.87

Disclosures for March 31, 2021 and March 31, 2020 have been made after giving effect to the share split. See note 15(a)(5) also. (f)

#### (g) Expense arising from share-based payment transactions

Total expenses arising from share-based payment transactions, i.e., employee share option plan during the year recognised in profit or loss as part of employee benefit expense is Rupees 3.27 crore (net of amount cross charged to subsidiaries) (March 31, 2020 Rupees 3.68 crore).

(h) No option expired during the year.





5

.

5

5

 $\overline{v}_i$ 

41	Related party transaction :		
(a)	Details of related parties :	Name of related parties	
(i)	Subsidiaries	Apollo Metalex Private Limited Shri Lakshmi Metal Udvoa Limited Blue Ocean Proiects Private Limited APL Apollo Buildina Products Private Limited APL Apollo Tubes FZE	
(ii)	Step-down subsidiary	Apollo Tricoat Tubes Limited (w.e.f. June 17, 2019)	
(111)	Key Management Personnel (KMP) (with whom transactions have taken place during the year)	Mr. Sanjay Gupta (Chairman) & (Managing Director w.e.f. November 11, 2019) Mr. Ashok Kumar Gupta (Managing Director till November 11, 2019) Mr. Romi Sehgal (Whole Time Director till July 1, 2018) Mr. Romi Sehgal (Director w.e.f July 1, 2018) Mr. Deepak Goyal (Chief Financial Officer) Mr. Adhish Swaroop (Company Secretary till September 30, 2019) Mr. Deepak C S (Company Secretary w.e.f January 25, 2020)	
(iv)	Relative of KMP (with whom transactions have taken place during the year)	Mrs. Saroi Rani Gupta (Mother of Mr. Saniav Gupta) Mrs. Neera Gupta (Wife of Mr. Saniav Gupta) Mrs. Vandana Gupta (Wife of Mr. Vinav Gupta) Mr. Rahul Gupta (Son of Mr. Sanjay Gupta) Mrs. Veera Gupta (Wife of Mr. Ashok Kumar Gupta)	
(v)	Enterprises significantly influenced by KMP and their relatives (with whom transactions have taken place during the year)	APL Infrastructure Private Limited Apollo Pipes Limited Apollo Tricoat Tubes Limited (till June 16, 2019)	
			(Rupees in crore)

	Particulars	Subsidiaries	Step-down subsidiary	Key Management Personnel (KMP)	Relatives of KMP	Enterprises significantly influenced by KMP and their relatives	Total
(b)	Transactions during the year						
	Sale of goods (net of discounts) Apollo Metalex Private Limited	55.91			122		55.91
	Shri Lakshmi Metal Udyog Limited	(62.79) 48.93	(-)	(-)	(-)	(-)	(62.79) 48.93
		(35.21)	(-)	(-)	(-)	(-)	(35.21)
	Apollo Pipes Limited	(-)	(-)	(-)	(-)	0.96 (0.95)	0.96 (0.95)
	APL Apollo Building Products Private Limited	0.55	(-)	(-)	(-)	······································	0.55 (-)
	Apollo Tricoat Tubes Limited	(-)	42.86 (14.34)	(-)	- (-)	(2.57)	42.86 (16.91)
	-	105.39 (98.00)	42.86 (14.34)	(-)	(-)	0.96 (3.52)	149.21 (115.86)
	Sale of scrap (other operating revenue)	0.05			2		0.05
	Apollo Metalex Private Limited	0.05 (0.72)	(-)	(-)	(-)	(-)	0.05 (0.72)
	APL Apollo Building Products Private Limited	0.44 (-)	(-)	(-)	(-)	(-)	0.44
	Apollo Tricoat Tubes Limited	(-)	0.63 (0.52)	(-)	(-)	(0.39)	0.63 (0.91)
	Apollo Pipes Limited	(-)	(-)	(-)	- (-)	0.03	0.03
	=	0.49 (0.72)	0.63 (0.52)	2	(-)	0.03 (0.39)	1.15 (1.63)
	Sale of property, plant and equipments	(0.72)	(0.52)		()	(0.00)	(1.05)
	Apollo Metalex Private Limited	(0.84)	(-)	(-)	- (-)	(-)	(0.84)
	APL Apollo Building Products Private Limited	0.16	(-)	(-)	(-)	(-)	0.16 (-)
	Apollo Tricoat Tubes Limited	1.00	4.87		1. sec.	10 50.00	4.87
	1	(-) 0.16	(1.46 4.87	-	(-)	(0.66)	(2.12) 5.03
		(0.84)	(1.46)	) (-)	(-)	(0.66)	(2.96)
	Sale of licenses Apollo Tricoat Tubes Limited	53	( <i>2</i> )	-	1.7	-	-
	Apollo Pipes Limited	(-)	(0.20	) (-)	(-)	(-) 1.42	(0.20) 1.42
		(-)	(-)	(-)	(-)	(0.41) <b>1.42</b>	(0.41) <b>1.42</b>
		(-)	(0.20	) (-)	(-)	(0.41)	(0.61)
	Purchase of property, plant and equipments Apollo Pipes Limited	-				0.01	0.01
	Apollo Tricoat Tubes Limited	(-)	(-) 6.64		(-)	(-)	(-) 6.64
	Apono medal rubes cimited	(-)	(0.05	) (-)	(-)	(-) 0.01	(0.05)
		(-)	6.64 (0.05		- (-)	(-)	6.65 (0.05)
	Purchase of stock-in-trade (net of discounts						
	Apollo Metalex Private Limited	350.92 (286.70)	(-)	(-)	(-)		350.92 (286.70)
	Shrl Lakshmi Metal Udyog Limited	49.82 (15.51)	(-)	÷	(-)	-	49.82 (15.51)
	Apollo Pipes Limited	Ē.(-)	(-) (-)		(-)	2.72	2.72
	Apollo Tricoat Tubes Limited	8	220.23		(-)	(13.87)	220.23 (113.66)
		(-) 400.74	(99.79			2.72	623.69
1	Purchase of raw material (net of discounts)	(302.21)	(99.79	) (-)	(-)	10(13,87)	(415.87)
1/23	Apollo Metalex Private Limited	18.90	2		1	201 - (m)	18.90
10	Ch Shti Lakshni Metal Udyog Limited	(36.29) 94.08	(-)		(-)	RELHED O	(36.29) 94.08
1= A	Copplie Trice at Tupes Limited	(35.46)	(- 82.57		(-)	Lal port	(35.46) 82.57
112	Apolo Pipes upited	(-)	(24.65		(-)		(24.65)
10	*	(-)	1.	(-)	(-		(3.68)
1	T	112.98 (71.75)	263.65	5) (-)	(-)	(3.68)	195.55 (100.08)

articulars	Subsidiaries	Step-down subsidiary	Key Management Personnel (KMP)	Relatives of KMP	Enterprises significantly influenced by KMP and their relatives	Total
urchase of scrap pollo Metalex Private Limited	11 73		8	121		11.73
hri Lakshmi Metal Udyog Limited	(12.85) 1.92	(-)	(-)	(-)	(-)	(12.85) 1 92
pollo Tricoat Tubes Limited	(3.16)	(-) 2 96	(-)	(-)	(-)	(3.16) 2.97
=	(-) 13.65	(6.15) <b>2.96</b>	(-)	(-)	(2.61)	(8.76) 16.61
	(16.01)	(6.15)	(-)	(-)	(2.61)	(24.77)
<b>ob Work</b> pollo Tricoat Tubes Limited		0.78	38	÷		0.78
5	(-)	(-) 0.78	(-)	(-)	(-)	(-) 0.78
ent paid	(-)	(-)	(-)	(-)	(-)	(-)
PL Infrastructure Private Limited	(-)	- (-)	(-)	* (-)	0.06 (0.06)	0.06 (0.06)
pollo Tricoat Tubes Limited	(-)	0.24 (0.10)		(-)	(0.01)	0.24
pollo Pipes Limited	(-)	(-)	(-)	- (-)	0.14 (-)	0.14
pollo Metalex Private Limited	0.41 (0.17)	(-)	(-)	(-)	(-)	0.41 (0.17
rs. Neera Gupta	(-)	(-)	(-)	0.02		0.02
rs. Vandana Gupta		· •		0.02	100 C	0.02
-	(-) 0.41 (0.17)	(-) 0.24 (0.10)	(-)	0.04	0.20	0.89 (0.38)
nterest expense						
pollo Metalex Private Limited	5.62 (-) <b>5.62</b>	(-)		(-)		5.62 (-) 5.61
	(-)	(-)	(-)	(-)	(-)	(-)
nterest income pollo Metalex Private Limited	0.19 (0.23)	- (-)	-	(-)	(-)	0.19 (0.23
pollo Tricoat Tubes Limited	(0.23)	2.02	(-) = ) (-)	(-) - (-)	+	2.02
hri Lakshmi Metal Udyog Limited	10.23	-	•	×.	÷	10.23
PL Apollo Building Products Private Limited	(8.42) 0.20	(-)	(-) =	(-)	8	(8.42
Blue Ocean Projects Private Limited	(-)	(-)	⇒ (-) ⇒	(-)	÷	(-
	(0.09) <b>10.62</b> (8.74)	(-) 2.02 (1.73		(-)	( <b>.</b> )	(0.09 12.64 (10.47
Allocation of common expenses (Income of		(1.75	, (-)	(-)	(-)	(10.47
(a) Employee benefit expenses: Apollo Metalex Private Limited	2.75	8	3	Ξ.	ž	2.75
Apollo Tricoat Tubes Limited	(3.65)	(-) 1.52		(-)		(3.65
Shri Lakshmi Metal Udyog Limited	(-) 1.56	(1.76	) (-)	(-)	) (-) =	(1.76
	(2.03)	(-)		(-)	) (-)	(2.03
	(5.68)	(1.76		(-)	(-)	(7.44
(b) Expenses Incurred by Company on beha Apollo Metalex Private Limited	4.42	17. 17.	2	<b>1</b> ]	(a)	4.4
Apollo Tricoat Tubes Limited	(8.44)	(-) 2,45		(-	· • ·	(8.4
Shri Lakshmi Metal Udyog Limited	(-) 2.51	(2.96		(-	-	(2.9) 2.5
	(4.71) 6.93	2.45		- (-	) (-)	(4.7
	(13.15)	(2.96	5) (-)	(-)	) (-)	(16.1)
(c) Share based expense Incurred by Comp Apollo Metalex Private Limited	0.09		Ξ.	8	~	0.0
Shri Lakshmi Metal Udyog Limited	(-) 0.02	(-		(-	1.00	-) 0.0
	(0.07) 0.11	(-	-	(-		(0.0 0.1
(d) Share based income incurred by Compa	(0.07) any on behalf of	(-)	) (-)	(-	) (-)	(0.0)
Apollo Metalex Private Limited	(0.07)	(-	) (-)	ث (-	)(-)	(0.0
	(0.07)	- (-	) (-)	- (-	- (-)	(0.0)
(e) Allocation of common expenses (expen Shri Lakshmi Metal Udyog Limited	ise of the Company) -	-	-	14	÷	
Apollo Tricoat Tubes Limited	(1.84)	-) 0.3	1 -	(• (•		(1.8 0.3
	(1.84)		i -		-	() 0.3 (1.8
Salary	(1:04)	(-		-		
Mr. Sanjay Gupta	S & (-)		3.50 (3.50)		-) GLO-30	3.5
	4 c) (-)	(-			-) PELDT	(1.)
Mr. Deepak Goyal	1011 -	÷	-) (1.49)		-)	2.5
Mr. Adhish Swaroop		- (-	-) (0.12)		-) (2. (-)	(0.
Mr. Deepak C S	1511 0		0.23	5 E	-) + (-)	

articulars	Subsidiaries	Step-down subsidiary	Key Management Personnel (KMP)	Relatives of KMP	Enterprises significantly influenced by KMP and their relatives	Total
ividend paid PL Infrastructure Private Limited	-0				_	19-
	(-)	(-)	(-)	(-)	(11.80)	(11.80)
r. Romi Sehgal	(-)	(-)	(0.02)	(-)		(0.02)
r. Deepak Goyal	(-)	(-)	(0.01)	(-)	(-)	(0.01
rs. Veera Gupta	(-)	(-)	(0.83)	(-)	(-)	(0.83
	-	(-)	(0.86)	(-)	- (11.80)	(12.66
oans taken during the year	(-)	(-)	(0.66)	(-)	(11.50)	(12.00
pollo Metalex Private Limited	100.00	(-)	(-)	- (-)	(-)	100.00
	100.00		(-)	(-)	- (-)	100.00 (-)
oans given during the year						
hri Lakshmi Metal Udyog Limited	45.00		G97.		20	45.00
PL Apollo Building Products Private Limited	(150.00) 7.13	(-)	(-)	(-)	(-)	(150.00 7_13
lue Ocean Projects Private Limited	(-) 0.16	(-)	(-)	(-)	(-)	(-) 0.16
pollo Tricoat Tubes Limited	(-)	(-) 66.00	(-)	(-)	(-)	(-) 66.00
	(-)	(200.00)	(-)	(-)	(-)	(200.00
	(150.00)	(200.00)		(-)	(-)	(350.00
oans received back during the year						
Shri Lakshmi Metal Udyog Limited	20.00 (75.00)	(-)	(-)	(-)	- (-)	20.00 (75.00
Apollo Tricoat Tubes Limited	(-)	66.00	÷	(-)	(-)	66.00
	20.00 (75.00)	66.00 (200.00	-	(-)	- (-)	86.00 (275.00
Advances from customers						
APL Apollo Tubes FZE	19.85		-		-	19.8
	(1.41) 19.85	(-)	(-)	(-)	(-)	(1.4
	(1.41)	(-)	(-)	(-)	(-)	(1.4)
Issue of equity share capital (including se	curities premium)					
APL Infrastructure Private Limited	(-)	(-)	(-)	- (-)	(172.00)	(172.0)
	- (~)	(-)	- (-)	- (-)	- (172.00)	(172.0
Investment in equity share capital						
APL Apollo Tubes FZE	19.75	-		<b>E</b> .		19.7
APL Apollo Building Products Private Limited	(1.90) 105.69	(-)	52	(-)	(-)	(1.9 105.6
Blue Ocean Projects Private Limited	(0.01) 4.82	(-)	(-)	(-)	(-)	(0.0 4.8
	(1.04)		(-)	(-)	(-) -	(1.0
	(2.94)	(-)	(-)	(-)	(-)	(2.9
Balances outstanding at the end of the ye	ar					
Trade receivables Apollo Pipes Limited	<u> </u>	100	-	Ξ.,	(0.22)	
						(0.3
	(-)	(-)	(-)	(-)	(0.33)	(0.3
Claim Receivable Apollo Metalex Private Limited	4.05		879	-		4.0
Apollo Tricoat Tubes Limited	(13.77)	-) 2.0	-	(-	-	(13.7 2.0
Shri Lakshmi Metal Udyog Limited	(-) 1.41	(8.4	1.	(-	10	(8.4
	(1.06) 5.46	2.09	:e:		( <b>•</b> )	(1.0
Expenses payable	(14.82)	(8.4)	2) (-)	(-)	) (-)	(23.2
Apollo Metalex Private Limited	(1.25)	- (-	) (-)	(-	) (-)	(1.3
	(-)	0.4 (0.3	5 -	(- (-	-	0.
Apollo Tricoat Tubes Limited	( )	(015				0.(3.
Apollo Tricoat Tubes Limited Shri Lakshmi Metal Udyog Private Limited	0.49 (3.37)	1	1-1			
	0.49 (3.37) 0.49 (4.62)	0.4 (0.3	5 -		10.30	
Shri Lakshmi Metal Udyog Private Limited	(3.37)	0.4	5 - 3) (-)	(-	Outor	0.9 (4.9
Shri Lakshmi Metal Udyog Private Limited Security deposits given	(3.37) 0.49 (4.62)	0.4	5 )	(- 3.0 (3.0	B RELHI	(4.) (3.) (3.)
Shri Lakshmi Metal Udyog Private Limited Security deposits given Mrs. Neera Gupta Mrs. Vandana Gupta	(3.37) 0.49 (4.62)	0.4 (0.3	5	(- 3.0		(4.5 3.) (3.) 3.7 (3.) (3.) (3.) (3.)
Shri Lakshmi Metal Udyog Private Limited Security deposits given Mrs. Neera Gupta Mrs. Vandana Gupta APL Infrastructure Private Limited 0	(3.37) 0.49 (4.62)	0.4 (0.3 - (	5	3.0 (3.0 (3.0 3.0	0) 0) 0) 0) 0) 0) 0) 0) 0) 0) 00 0 0 0	(4.) (3.) (3.) (3.) (3.) (3.) (3.)

(c)

#### APL APOLLO TUBES LIMITED Notes to the standalone financial statements for the year ended March 31, 2021

265

10

亦

8/1

Notes to the standalone financial statements for the year ended March 31, 2021

Particulars	Subsidiaries	Step-down subsidiary	Key Management Personnel (KMP)	Relatives of KMP	Enterprises significantly influenced by KMP and their relatives	Total
Interest receivable						
Shri Lakshmi Metal Udyog Limited	2,44 (1.65)	(-)	(-)	(-)	(-)	2.44 (1.65)
Apollo Tricoat Tubes Limited	10 C	0,04				0.04
Blue Ocean Projects Private Limited	(-)	(0.28)	(m.)	(-)	(-)	(0.28)
	(0.03)	(-)	(-)	(-)	(-)	(0.03)
	(1.68)	(0.28)	(-)	(-)	(-)	(1.96)
Interest Payable						
Apollo Metalex Private Limited	1.94	-) (-)	(-)	(-)	(-)	1.94
0	1.94	2		H)	-	1.94
	(-)	(-)	(-)	(-)	(-)	(-)
Advance recoverable						
Apollo Metalex Private Limited	(5.16)	(-)	(-)	(-)	(-)	(5.16)
Apollo Tricoat Tubes Limited		8,76	(-)	(-)	-	8,76
	(-)	8.76		4	(-) 	(-) 8.76
	(5.16)	(-)	(-)	(-)	(-)	(5.16)
Loans receivable	100.00					100.00
Shri Lakshmi Metal Udyog Limited	100.00 (75.00)	- (-)	(-)	(-)	(-)	100.00 (75.00)
APL Apollo Building Products Private Limited	7.13	-	-	-	-	7.13
Blue Ocean Projects Private Limited	(-) 0.16	(-)	(-)	(-)	(-)	(-) 0.16
	(-)	(-)	(-)	(-)		(-) 107.29
	(75.00)	(-)	(-)	- (-)	- (-)	(75.00
Loans payable						
Apollo Metalex Private Limited	100.00	×.,	× .	100		100.00
	(-) 100.00	(-)	(-)	(-)	(-)	(-)
	(-)	(-)	(-)	(-)	(-)	(-)
Trade payables						
Apollo Metalex Private Limited	40.82 (-)	(-)	(-)	(-)	(-)	40.82 (-)
Shri Lakshmi Metal Udyog Limited	17.83	<u>ie</u>	-	1. C		17.83
Apollo Pipes Limited	(9.23) 0.05	(~)	(-)	(-)	(~)	(9.23 0.05
Apollo Tricoat Tubes Limited	(-)	(-)	(-)	(-)	(-)	(-)
	(-)	(1.17		(-)		(1.17
Mr. Sanjay Gupta	(-)	(-)	0.19 (0.19)	- (-)	(-)	0.19 (0.19
Mr. Deepak Goyal (net of advances	200		0.01	÷	<del>19</del> 06	0.01
ecoverable) Mr. Deepak C S (net of advances recoverable)	(-)	(-)	(0.02) 0.01	(-)	(-)	(0.02 0.01
Fin. Deepart e 5 (het of advances recoverable)	(-)	(-)	(0.01)	6	(-)	(0.01
	58.70 (9.23)	- (1.17	) (0.21	- (-)	- (-)	58.91 (10.62

Notes : Figures in the bracket relates to previous year ended March 31, 2020. (i)

Amount of expense of gratuity and compensated absences is taken on actuarial basis. (ii)

The term loan and other credit facilities of the Company are also secured by personal guarantee of directors of the Company, Mr. Sanjay Gupta and Mr. Vinay Gupta. (iii)

The Company has given corporate guarantees on behalf of its three subsidiaries i.e. Apollo Metaiex Private Limited, Shri Lakshmi Metal Udyog Limited and Apollo Tricoat Tubes Limited for loans and credit facilities taken by them from banks and financial Institutions. The loan outstanding as at March 31, 2021 of Apollo Metalex Private Limited is Rupees 70.43 crore (March 31, 2020 Rupees 90.01 crore), Shri Lakshmi Metal Udyog Limited is Rupees Nil crore (March 31, 2020 Rupees 67.28 crore) and Apollo Tricoat Tubes Limited is Rupees 62.03 crore (March 31, 2020 Rupees 112.56 crore). (iv)

#### 42 Income tax expense

The reconciliation of estimated income tax to income tax expense is as below :-

		(Rupees in crore)
Particulars	Year ended March 31, 2021	Year ended March 31, 2020
Profit before tax as per standalone statement of profit and loss	205.01	113.79
Income tax expenses calculated as per tax rates of Income tax act of 25.168% (March 31, 2020 : 25.168%)	51.60	28.64
(I) Items not deductible	(1.12)	(1.73)
(ii) Reversal of deferred tax liabilities as at March 31, 2019 (see note below)	8	(26.57)
(ill) Income tax / deferred tax expense / (credit) of earlier year	0.75	(1.56)
Tax expense as reported	51.23	(1.22)

#### Note :

The Company during the previous year elected to be assessed at lower tax rate of 25.168% (inclusive of surcharge and cess) under section 115BAA of the Income Tax Act, 1961 as Introduced by the Taxation Laws (Amendment) Ordinance 2019. The impact of this change is included in deferred tax credit for year ended March 31, 2020. This change has resulted in reversal of deferred tax expense of Rupees 26.57 crores on account of remeasurement of deferred tax liability as at March 31, 2019.





APL APOLLO TUBES LIMITED	ie standalone financial statements for the year ended March 31, 2021
	Notes to the standalon

# Fair value measurements 43

The following tables presents the carrying value and fair value of each category of financial assets and liabilities as at March 31, 2021 and March 31, 2020 :-

Inortised cost         FVTPL         FVTOCI         Ameritadia c           107,29         0.15         1.37         1.37           103,50         1.1         1.1         1.1           1.11         2         2         2           1.11         2         2         2           1.11         2         2         3           1.11         2         2         2           87.18         2.22         3         3           87.18         2.22         3         3           3.19         2         2         2           3.130         2         2         3         3           2.14.48         2         2         3         3           2.31.9         2         3         3         3           2.31.9         2         3         3         3           2.31.39         2         2         3         3           0.76         2         3         3         3           2.339         2         3         3         3           0.31.001         3         3         3         3           0.31.001         3		As at March 31, 2021	31.2021		AS at march 31, 2020	
$ \begin{array}{c ccccccccccccccccccccccccccccccccccc$	Particulars	ļ	I Amortised co		FVTOCI	Amortised cos
$\begin{array}{c ccccccccccccccccccccccccccccccccccc$	Eineneial accete - Non Current					
	Investments	0.10				
Service to statisfactor contraining Service to	- Other investments	3		7 29		
Security decords Security decords Culture revealer (and for decord hand) of more than 12 months Culture revealer (and for decord hand) of more than 12 months Culture revealer (and for decord hand) of more than 12 months Culture revealer (and for decord hand) of more than 12 months Culture revealer (and for decord hand) of more than 12 months Culture revealer (and for decord hand) of more than 12 months Culture revealer (and for decord hand) of the more than 12 months Culture revealer (and for decord hand) of the more than 12 months Culture revealer (and for decord hand) of the more than 12 months Culture revealer (and for decord hand) of the more than 12 months Culture revealer (and for decord hand) of the more than 12 months Culture revealer (and for decord hand) of the more than 12 months Culture revealer (and for decord hand) of the more than 12 months Culture revealer (and for decord hand) of the more than 12 months Culture revealer (and for decord hand) of the more than 12 months Culture revealer (and for decord hand) of the more than 12 months Culture revealer (and for decord hand) of the more than 12 months Culture revealer (and for decord hand) of the more than 12 months Culture revealer (and for decord hand) of the more than 12 months Culture revealer (and for decord hand) of the more than 12 months Culture revealer (and for decord hand) of the more than 12 months Culture revealer (and for decord hand) of the more than 12 months Culture revealer (and for decord hand) of the more than 12 months Culture revealer (and for decord hand) of the more than 12 months Culture revealer (and for decord hand) of the more than 12 months Culture revealer (and for decord hand) of the more than 12 months Culture revealer (and for decord hand) of the more than 12 months Culture revealer (and for decord hand) of the more than 12 months Culture revealer (and for decord hand) of the more than 12 months Culture revealer (and for decord hand) of the more than 12 months Culture revealer (and fo	Loans to subsidiary company	3		3.50	9	
Barrecia marcin more with mature of more than 12 months Emercial assets - Curret Financial assets Finan	Security deposit			0.03		
Financial sasets - Current Game reconsist of and reconsis	Balance in marigin monev with maturity of more than 12 months Claim receivable (net of provision)	4		0.10	5	1
The mediation of the me	Etnewial accete - Current					
201 5 0 0 0 0 0 0 0 0 0 0 0 0 0 0 0 0 0 0		20	(*	1.11		
Commentation     Commentation     201     2     2     2       Commentation     Commentation     201     2     2     2       Determine     Commentation     201     2     2     2       Determine     Commentation     2     3     3     3     2     2     2       Determine     Commentation     2     3     3     3     3     3     3     3       Determine     Commentation     2     3     3     3     3     3     3     3       Determine     Commentation     Commentation     2     3 <t< td=""><td>Loans to employees</td><td></td><td>0</td><td>3.04</td><td>5</td><td></td></t<>	Loans to employees		0	3.04	5	
$ \begin{array}{cccccccccccccccccccccccccccccccccccc$	Claim receivable	1	,			
8718     7     9718     7       211     1.38     570.40     2.37     1.37       211     1.38     570.40     2.37     1.37       201     1.38     570.40     2.37     1.37       201     1.38     570.40     2.37     1.37       201     2.51     1.38     570.40     2.37     1.37       201     2.51     1.38     2.61     2.61     2.61       201     2.51     2.61     2.61     2.61     2.61       201     2.61     2.61     2.61     2.61     2.61       201     2.61     2.61     2.61     2.61     2.61       201     2.61     2.61     2.61     2.61     2.61       201     2.61     2.61     2.61     2.61     2.61       201     2.61     2.61     2.61     2.61     2.61       201     2.61     2.61     2.61     2.61     2.61       201     2.61     2.61     2.61     2.61     2.61	Government arants	2.01	5.0		22	
3.13     3.13     2.31, 33     3.13, 33       2.11     1.38     570, 40     2.37     1.37     44       2.11     1.38     570, 40     2.37     1.37     44       2.11     1.38     2.24, 48     2.24, 48     2.24, 48     2.24, 48       2.11     1.38     2.24, 48     2.24, 48     2.24, 48     2.24, 48       2.11     1.38     0.78     2.24, 48     2.24, 48     2.24, 48       2.11     2.24, 48     2.24, 48     2.24, 48     2.24, 48     2.24, 48       2.11     2.24, 48     2.24, 48     2.24, 48     2.24, 48     2.24, 48       2.11     2.24, 48     2.24, 48     2.24, 48     2.24, 48     2.24, 48       2.11     2.24, 48     2.24, 48     2.24, 48     2.24, 48       2.11     2.24, 48     2.24, 48     2.24, 48     2.24, 48       1.11     1.126, 12     1.126, 12     1.126, 12       1.11     1.126, 12     1.24, 12     1.24, 12       1.11     1.126, 12     1.24, 12     1.24, 12       1.11     1.126, 12     1.24, 12     1.24, 12	Derivative assets (net)		0	7.18		306
Substance     341.30     341.30     341.30     341.30     341.30       Substance     341.50     371.31     371.31     371.31     371.31       Others     Timerial issets     371.11     371.11     371.11     371.11       Timerial issets     224.48     237.11     237     137     361       Stronker     231.11     231.11     231.11     231.11     231.11       Enrowing     Enrowing     231.11     231.11     231.11     231.11       Enrowing     Enrowing     231.11     233.11     231.11     231.11       Enrowing     Enrowing     233.11     233.11     231.11     231.11       Enrowing     Enrowing     Enrowing     231.11     231.11     231.11       Enrowing     Enrowing     Enrowing     233.11     231.11     231.11       Enrowing     Enrowing     Enrowing     231.11 </td <td>Trade receivables</td> <td>19</td> <td>,</td> <td>3.19</td> <td>52</td> <td></td>	Trade receivables	19	,	3.19	52	
Bork balances other than cash and cash equivalents       311       136       317       137       46         Other Transcial Issets       211       136       237       137       46         Transcial Issets       214.48       233.39       24       233.39       233       333         Financial Issets       0.78       0.78       233.39       261       333	Cash and cash equivalents		45	U m	U.	
Others     Content     2.3.7     3.3.7	Bank balances other than cash and cash equivalents			3.66		12
Total financial assets Financial labilities - Non Current Erancial Assets Prestrict formula Current (Non Month Eruly Fund - reular olan crowth Prestrict formula Current Corrent Erancial Assets Prestrict formula Current (Non Month Eruly Fund - reular olan crowth Prestrict formula Current (Non Month Eruly Fund - reular olan crowth Prestrict formula Current (Non Month Eruly (Non Month Eruly Month Eruly Month Eruly Month Eruly Month Eruly (Non Month Eruly Month Eruly Month Eruly Month Eruly (Non Month Eruly Month Eruly Month Eruly (Non Month Eruly Month Eruly Month Eruly (Non Month Eruly Month Eruly (Non Month Month Eruly Month Eruly (Non Month M	Others		67			0
Financial liabilities - Non Current Bornwall     224.48     224.48     2       Reservation Bornwall     0.79     0.79     2       Reservation Bornwall     0.00     0.00     2       Financial liabilities - Current Bornwall     0.00     0.00     2       Financial liabilities - Current Bornwall     0.00     2     2       Financial liabilities     0.00     2     2       Financial liabilities     0.00     2     2       Financial liabilities     0.00     0.00     2       Financial liabilities     0.00     0.00     0.00	Total financial assets	1117				
Berrowinds Deferred owners Francial labilities - Current Francial labilities - Current Fr	Financial liabilities - Non Current			0	,	245
0,78 0,18 2,6339 2,533 2,50 2,513 2,512 2,513 2,512 2,513 2,512 2,513 2,512 2,513 2,512 2,	Borrowings			2		0
As at a set     2.63.39     2.63.39     2.63.39     3       0.08     2.61     2.61     2.61     5       1.00     2.01     0.53     2     5       1.00     2.01     0.53     2     5       March 31, 2020     1.06     2.01     0.15       1.010     2.01     0.15     0.15	Lease liabilities			78		0
Financial liabilities - Current borrowinds last solution last solution security decosit Trates a socrue but not due on borrowinds last secure but not due on borrowinds reverse a correct but not due on borrowinds reverse a fair value - recurring fair value measurements :     263.39 2.03.96 7.03.9	Deferred payment	0				
Brancial and				;		
Ease Pointies Leave Pointies Interest acrued but not due on borrowinds Trade pavables Trade pavables Others Others Others Others Interest acrued but not due on borrowinds Trade pavables Others Others Others Interest acrued but not due on borrowinds Trade pavables Others Others Others Interest acrued but not due on borrowinds Others Others Others Interest acrued but not due on borrowinds Others Others Interest acrued but not due on borrowinds Others Others Interest acrued but not due on borrowinds Others Others Interest acrued but not due on borrowinds Others Interest acrued but not due on borrowinds Others Interest acrued but not due on borrowinds Interest acrued but acrued b		1	263	65.		'n
Therease includes     2.61     2.61       Therease includes     2.61     2.61       Therease includes     2.61     5       Therease includes     703.65     5       Security denosit     0.53     0.65       Trace pavables     0.53     0.14.15       Otherate pavables     0.53     0.10       Total financial liabilities     1.196.81     1.13       Total financial liabilities     As at     As at       Tennoial assets and liabilities measured at fair value recurring fair value measurements :     1.196.81     As at       Particulars     Inancial assets and liabilities measured at fair value measurements :     As at     As at       Financial assets and liabilities measured at fair value measurements :     Inancial assets and liabilities     0.10     2.01       Particulars     Investment for mutual fund of Union Mobiel Equity Fund - recuire non-moth     0.10     2.01     0.15	Borrowing			0.08		
Interest accrued but not one on borrowinds       1,00       5         Interest accrued but not one on borrowinds       73,96       5         Trade pavables       73,96       5         Others       73,96       1,15         Trade pavables       0,51       0,51       1,15         Others       7,196,81       1,196,81       1,15         Financial liabilities       5,130,201       5,130,201       1,15         Particulars       March 31, 2021       March 31, 2021       March 31, 2020         Particulars       Level 1       Level 1       Level 1       Level 1         Assets for foreion currency forward contracts       0,10       2,01       0,15         Investment in mutual fund of Union Hybrid Eouth       0,10       2,01       0,15				.61		
Security decosit     703.96     7       Total financial liabilities     0.51     0.51       Total financial liabilities     1.196.81     1.196.81       Financial assets and liabilities     As at A	Interest accrued but not due on porrowings			.00	1	
Trades Devolos Trades Devolos Otal financial liabilities Financial assets and liabilities measured at fair value - recurring fair value measurements : Financial assets and liabilities measured at fair value measurements : Financial Assets Financial Assets F	Security deposit		203	.96	10	
Others     1,196,81       Total financial liabilities     1,196,81       Financial liabilities     As at       As at     As at       As at     As at       Particulars     March 31, 2021       Particulars     March 31, 2021       Financial Assets     Norch 31, 2021       Financial Assets     Contracts       Financial Assets     0.10       Presented in mutual fund of Union Media Gautive Fund - recular plan arowth     0.10	Trade pavables			.51		
Total financial liabilities         Financial assets and liabilities measured at fair value - recurring fair value measurements :       As at the set of t	Others		- 1,196	.81		. 1,157
lue measurements : March 31, 2021 As at A	Total financial liabilities					
As at         As at         As at           March 31, 2021         March 31, 2020           Level 1         Level 2         Level 1           0.10         2.01         1	Financial assets and liabilities measured at fair value - recurring fair value measurements :					
Level 1         Level 2         Level 1         Level 2         Level 1         Level 2           0.10         2.01         0.15 </td <td></td> <td></td> <td>W</td> <td>As at</td> <td>Marc</td> <td>AS at th 31, 2020</td>			W	As at	Marc	AS at th 31, 2020
0.10 2.01 0.15 0.15	Particulars		1 avel	Level 2	1	vel
0.10 2.01 0.15			4 10 401	5.000		
0.10 - 0.15	Financial Assets					
	- Assets for foreign currently forward contracts fund - requirer plan growth		0			
	- Investment in mutual rutha or union inverse subury revue recueit view of the provide					0

# (B)

	As at March 31.	2021	March 31, 2	020
Particulars	Level 1	Level 2	Level 1	Level 2
Financial Assets - Assets for foreign currency forward contracts - Investment in mutual fund of Union Hybrid Equity Fund - regular plan growth	0.10	2.01	0.15	2.22
- Investment in mutual hund of union midden jund - tequier plan wow	0.10	2.01	0.15	2.22

# Total financial assets

Fair value of forward contracts determined by reference to quote from financial institution.

# 9

Fair value hierarchy This section explains the judgements and estimates made in determining the fair values of the financial instruments that are (a) recognised and measured at fair value and (b) measured at amortised cost and for which fair values are disclosed in the financial statements. To provide an indication about the relability of the inputs used in determining fair value, the Company has classified its financial instruments into the three levels prescribed under the accounting standard.

Level 1: Level 1 hierarchy includes financial instruments measured using quoted prices. This includes listed equity instruments that have quoted price. The fair value of all equity instruments which are traded in the stock exchanges is valued using the closing price as at the reporting period.

Level 2: The fair value of financial instruments that are not traded in an active market is determined using valuation techniques which maximise the use of observable market data and rely as little as possible on entity-specific estimates. If all significant inputs required to fair value an instrument are observable, the instrument is included in level 2.

Level 3: If one or more of the significant inputs is not based on observable market data, the instrument is included in level 3. This is the case for unlisted equity securities, security deposits included in level 3.

# \$

Assets and liabilities which are measured at amortised cost for which fair values are disclosed with financial asset and financial liabilities measured at amortised cost, carrying value is an approximation of their respective fair value. 205 Rins of the

hetton inputs and relationships to fair value- Assets classified as held for sale / investment property (Level 3)

Fair Value as at	March 31, 2021 March 31, 2020	64.26 2.20
he li	Particulars	Assets classified as held for sale
	Chartered	R

ottio



fife fair value was derived using the market comparable approach based on recent market prices carried out by an independent valuer without any significant adjustments being made to the market observable data.

#### Notes to the standalone financial statements for the year ended March 31, 2021

#### Financial risk management objectives 44

The Company's activities expose it to market risk including foreign currency risk and interest rate risk, liquidity risk and credit risk.

This note explains the sources of risk which the entity is exposed to and how the entity manages the risk :

The Company's risk management is carried out by a treasury department under policies approved by the Board of Directors, Company Treasury Department identifies, evaluates and hedges financial risks in close co-operation with the Company's operating units. The board provides principles for overall risk management, as well as policies covering specific areas, such as hedging of foreign currency transactions foreign exchange risk.

#### (a) Market risk

Market risk is the risk of any loss in future earnings, in realisable fair values or in future cash flows that may result from a change in the price of a financial instrument. The value of a financial instrument may change as result of changes in interest rates, foreign currency exchange rates, liquidity and other market changes. Future specific market movements can not be normally predicted with reasonable accuracy.

#### (i) Foreign currency risk

The Company's functional currency is Indian Rupees (INR). The Company undertakes transactions denominated in the foreign currencies; consequently, exposure to exchange rate fluctuations arise. Volatility in exchange rates affects the Company's revenue from export markets and the costs of imports, primarily in relation to raw material. The Company is exposed to exchange rate risk under its trade and debt portfolio.

Adverse movements in the exchange rate between the Rupee and any relevant foreign currency result's in the increase in the Company's overall debt positions in Rupe terms without the Company having incurrency. In order to hedge exchange rate risk, the Company has a policy to hedge cash flows up to a specific tenure using forward exchange contracts and options. At any point in time, the Company hedges its estimated foreign currency exposure in respect of forecast sales over the following 6 months. In respect of imports and other payables, the Company hedges its payable as when the exposure arises.

#### Details of derivative instruments and unhedged foreign currency exposure :-

(1) The position of foreign currency exposure to the Company as at the end of the year are as follows :-

Option Outstanding	Buy/Sell	As at March 31, 2021	As at March 31, 2020
In USD	Buy	72,33,289	98,63,576
Equivalent amount in Rupees in crore		52.88	74.62
In USD	Sell	72,33,289	98,63,576
Equivalent amount In Rupees in crore		52.88	74.62
Forward contract outstanding	Buy/Sell	As at March 31, 2021	As at March 31, 2020
In USD	Sell	78,26,884	1,00,00,000
Equivalent amount in Rupees in crore	Sell	57.22	75.65

(2) The year end foreign currency exposures that have not been hedged by a derivative instrument or otherwise are given below:

Currency	As at March 31, 2021	As at March 31, 2020
Payables:		
USD	2,09,500	
Equivalent amount in Rupees In crore	1.53	
EURO		37,803
Equivalent amount in Rupees In crore	*	0.31
Advance paid to vendors:		
USD	40,28,951	35,38,720
Equivalent amount in Rupees in crore	29.46	26.68
EURO	3,53,208	85,630
Equivalent amount In Rupees in crore	3.03	0.71
Trade receivables:		
EURO	64,701	
Equivalent amount in Rupees in crore	0.56	-
Advance Received from Customers:		
USD	29,33,629	3,48,019
Equivalent amount in Rupees in crore	21.45	2.62
EURO	(#)	6,277
Equivalent amount In Rupees in crore	(m)	0.05

#### Sensitivity

skins 8

Chartered Accou

ants

If INR is depreciated or appreciated by 2.5% vis-s-a-vis foreign currency, the impact thereof on the profit and loss (after tax) of the Company are given helow:

Particulars	Impact on profit after tax		
	Year ended March 31, 2021	Year ended March 31, 2020	
EURO sensitivity			
INR/EURO Increases by 2.5% (March 31, 2020 - 2.5%)	(T)	0.01	
INR/EURO Decreases by 2.5% (March 31, 2020 - 2.5%)	÷.,	(0.01)	
USD sensitivity		NO TO	
INR/USD Increases by 2.5% (March 31, 2020 - 2.5%)	0.03	AVE	
3NR/USD Decreases by 2.5% (March 31, 2020 - 2.5%)	(0.03)	121 -	
		12/ maint	
$\langle \rho \rangle \rangle$		A PALO	
0		LI WER	
and a second sec		101 200	
0		10	
		+	

#### (ii) Interest rate risk

Interest rate risk is the risk that the fair value or future cash flows of a financial instrument will fluctuate because of changes in market interest rates. The Company is exposed to interest rate risk because funds are borrowed at both fixed and floating interest rates. Interest rate risk is measured by using the cash flow sensitivity for changes in variable interest rate. The borrowings of the Company are principally denominated in rupees and US dollars with a mix of fixed and floating rates of interest. The Company hedges its US dollar interest rate risk through interest rate swaps to reduce the floating interest rate risk. The Company has exposure to interest rate risk, arising principally on changes in base lending rate and LIBOR rates. The Company uses a mix of interest rate sort is day to day operations like short term loans. The risk is managed by the Company by maintaining an appropriate mix between fixed and floating rate borrowings, and by the use of interest rate swap contracts. Hedging activities are evaluated regularly to align with interest rate views and defined risk appetite, ensuring the most cost-effective hedging strategies are applied.

	(Rupees in crore)
As at	As at
March 31, 2021	March 31, 2020
434.99	489.55
52.88	74.35
487.87	563.90
	March 31, 2021 434.99 52.88

As at the end of the reporting period, the Company had the following variable rate borrowings outstanding:

Particulars	Balance	% of total loans
As at March 31, 2021 Bank overdrafts, bank loans, Cash Credit	434.99	89%
<b>As at March 31, 2020</b> Bank overdrafts, bank loans, Cash Credit	489.55	87%

#### Sensitivity

Profit or loss (after tax) is sensitive to higher/lower interest expense from borrowings as a result of changes in interest rates.

		(Rupees in crore)
	Impact on pro	ofit after tax
Particulars	Year ended March 31, 2021	Year ended March 31, 2020
Interest rates – increase by 50 basis points (50 bps) Interest rates – decrease by 50 basis points (50 bps)	(1.63) 1.63	(1.83) 1.83

#### (b) Credit risk

Credit risk arises when a counter party defaults on contractual obligations resulting in financial loss to the Company.

Company's trade receivables are generally categories into following categories: 1. Export customers

2. Institutional customers

3. Dealers

In case of export sales, in order to mitigate credit risk, generally sales are made on advance payment terms. Where export sales are not made on advance payment terms, the same are secured through letter of credit or bank guarantee, etc.

In case of sale to institutional customers certain credit period is allowed. In order to mitigate credit risk, majority of the sales are secured by letter of credit, bank guarantee, post dated cheques, etc.

In case of sale to dealers certain credit period Is allowed. In order to mitigate credit risk, majority of the sales made to dealers are secured by way of post dated cheques (PDC).

Further, Company has an ongoing credit evaluation process in respect of customers who are allowed credit period.

In general, It is presumed that credit risk has significantly increased since initial recognition if the payments are more than 30 days past due.

#### Reconciliation of expected credit loss allowance - Trade receivables

(Rupees in crore)
5.18
2.32
(0.02)
7.48
(1.21)
6.27

In current year ended March 31, 2021, revenues arising from direct sales of goods as disclosed in note 27(a) does not include revenue from any customer who contributed more than 10% to the Company's revenue.

In previous year ended March 31, 2020, revenues arising from direct sales of goods as disclosed in note 27(a) includes revenue of approximately Rupees 828.11 crore from customer who contributed more than 10% to the Company's revenue.

#### (c) Liquidity risk

The Company has a liquidity risk management framework for managing its short term, medium term and long term sources of funding vis-à-vis short term and long term utilization requirement. This is monitored through a rolling forecast showing the expected net cash flow, likely availability of cash and cash equivalents, and available undrawn borrowing facilities.

#### (i) Financing arrangements: The position of undrawn borrowing facilities at the end of reporting period are as follows :

Particulars	As at As at March 31, 2021 March 31, 2020
Skins Rature of facility	891.58 630.39 Working Capital Working Capita
Sell Sell	A BELHI OU
Chartered Accountants	a ter of
269	*

#### (ii)

Maturities of financial liabilities The table below analyses the Company's all non-derivative financial liabilities into relevant maturity based on their contractual maturities. The amounts disclosed in the table are the contractual undiscounted cash flows,

#### Contractual maturities of financial liabilities :-

				(Rupees in crore
Particulars	Not later than 1 year	Between 1 and 5 years	Later than 5 years	Total
As at March 31, 2021				
Borrowings (Interest bearing)	263.39	224.48	÷ .	487.87
Lease liabilities (Interest bearing)	0.08			0.08
Interest accrued but due on borrowings	2.61	0.00	÷	2.61
Trade Payables	703.96	(E)		703.96
Security Deposits	1.00	-		1.00
Deferred payment (Interest bearing)	-	0.78	-	0.78
Others	0.51		= 1	0,51
Total non-derivative liabilities	971.55	225.26		1,196.81
As at March 31, 2020				
Borrowings (Interest bearing)	318.61	245.29		563.90
Lease liabilities (Interest bearing)	0.08	0.52	1 1	0.60
Interest accrued but due on borrowings	2.01	*		2.01
Trade Payables	588.34		3	588.34
Security Deposits	0.94	2	2	0.94
Deferred payment (Interest bearing)	14 A	Q	0.72	0.72
Others	0.54			0.54
Total non-derivative liabilities	910.52	245.81	0.72	1,157,05

#### Reconciliation of liabilities arising from financing activities 45

				(Rupees in crore)
Particulars	Opening balance as at April 1, 2019	Net Cash flows	Non-cash changes- foreign exchange movement	As at March 31, 2020
Non-current borrowings	139.93	110.22	(4.86)	245.29
Current borrowings	451.89	(208.61)	1.33	244.61
Current maturities of non-current borrowings	140.09	(66.09)		74.00
Total liabilities from financing activities	731.91	(164.48)	(3.53)	563.90
				(Rupees in crore)
Particulars	As at March 31, 2020	Net Cash flows	Non-cash changes- foreign exchange movement	As at March 31, 2021
Non-current borrowings	245.29	(18.51)	(2.30)	224.48
Current borrowings	244.61	(36.19)		208.42
Current maturities of non-current borrowings	74.00	(19.03)		54.97
Total liabilities from financing activities	563.90	(73.73)	(2.30)	487.87

#### 46 Acquisition of business

During the previous year ended March 31, 2020, The Company completed the acquisition of a production unit (located at Chegunta, Hyderabad), of M/s Taurus Value Steel & Pipes Private Limited, a subsidiary of M/s Shankara Building Products Limited, Bangalore. The acquisition was approved by the Board of Directors of the Company in their meeting held on April 12, 2019 and completed on May 27, 2019. The acquisition of above unit (assets) was accounted for under 'Ind-AS 103 : Business Combination' whereby assets acquired were fair valued. Details of purchase consideration, fair value of net assets acquired and resultant capital reserve is as under :-

	(Rupees in crore)
Particulars	Fair value as on acquisition date
Property, plant and equipment Capital work-in-progress	83.36 3.60
Fair Value of identifiable net assets (A)	86.96
Consideration paid (B)	70.00
Capital Reserve (C≃A-B)	16.96
Less : Deferred tax liability recognised on fair valuation gain (D)	3.58
Net Capital Reserve recognised (C-D)	13.38

#### Note :

Acquisition-related costs amounting to Rupees 2.36 crores was excluded from the consideration transferred and was recognised as an expense in the standalone statement of profit and loss within other expenses.

#### Capital management 47

#### (a) Risk management

Z Ø

The Company being in a capital intensive industry, its objective is to maintain a strong credit rating, healthy capital ratios and establish a capital structure that would maximise the return to stakeholders through optimum mix of debt and equity.

The Company's capital requirement is mainly to fund its capacity expansion, repayment of principal and interest on its borrowings and strategic acquisitions. The principal source of funding of the Company has been, and is expected to continue to be, cash generated from its operations supplemented by funding from bank borrowings and the capital markets. The Company is not subject to any externally imposed capital requirements.

The Company regularly considers other financing and refinancing opportunities to diversify its debt profile, reduce interest cost and elongate the maturity of the debt portfolio, and closely monitors its judicious allocation amongst competing capital expansion projects and strategic acquisitions, to capture market askins opportunities at minimum risk.

orrowin

Chartered the company monitors its capital using gearing ratio, which is net debt divided to total equity. Net debt includes, interest bearing loan Accountants and cash equivalents.

		(Rupees in crore)
De tieuleur	As at	As at
Particulars	March 31, 2021	March 31, 2020
Non current borrowings	224.48	245.29
Current maturities of non current borrowings	54.97	74.00
Current borrowings	208.42	244.61
Less: Cash and cash equivalents	(3.19)	(38.85)
Less: Bank balances other than cash and cash equivalents	(341.30)	(1.07)
Total Debts (net)	143.38	523.98
Total equity	1,448.79	1,275.24
Gearing Ratio	0.10	0.41

Equity inludes all capital and reserves of the Company that are managed as capital.



For and on behalf of the Board of Directors of APL APOLLO TUBES LIMITED

SANJAY GUPTA Chairman & Managing Director DIN: 00233188

DIN: 00005149 M

DEEPAK GOYAL Chief Financial Officer

Place : Ghaziabad Date : June 3, 2021

\* DEEPAK C S Company Secretary ICSI Membership No. : F5060

0 TI

DELHI

NCR

Od.

4

llan

VINAY GUP

Director

271

Walker Chandiok & Co LLP (Formerly Walker, Chandiok & Co) 21st Floor, DLF Square Jacaranda Marg, DLF Phase II Gurgaon 122002 India

T +91 124 462 8000 F +91 124 462 8001

Independent Auditor's Review Report on Consolidated Unaudited Quarterly Financial Results and Year to Date Results of the Company Pursuant to the Regulation 33 of the SEBI (Listing Obligations and Disclosure Requirements) Regulations, 2015 (as amended)

To the Board of Directors of Apollo Tricoat Tubes Limited

- 1. We have reviewed the accompanying statement of unaudited consolidated financial results ('the Statement') of Apollo Tricoat Tubes Limited ('the Holding Company') and its associate (refer Annexure 1 for the list of associate included in the Statement) for the quarter ended 30 September 2021 and the consolidated year to date results for the period 01 April 2021 to 30 September 2021, being submitted by the Holding Company pursuant to the requirements of Regulation 33 of the SEBI (Listing Obligations and Disclosure Requirements) Regulations, 2015 (as amended), including relevant circulars issued by the SEBI from time to time.
- 2. This Statement, which is the responsibility of the Holding Company's management and approved by the Holding Company's Board of Directors, has been prepared in accordance with the recognition and measurement principles laid down in Indian Accounting Standard 34, Interim Financial Reporting ('Ind AS 34'), prescribed under section 133 of the Companies Act, 2013 ('the Act'), and other accounting principles generally accepted in India and is in compliance with the presentation and disclosure requirements of Regulation 33 of the SEBI (Listing Obligations and Disclosure Requirements) Regulations, 2015 (as amended), including relevant circulars issued by the SEBI from time to time. Our responsibility is to express a conclusion on the Statement based on our review.
- 3. We conducted our review of the Statement in accordance with the Standard on Review Engagements (SRE) 2410, Review of Interim Financial Information Performed by the Independent Auditor of the Entity, issued by the Institute of Chartered Accountants of India. A review of interim financial information consists of making inquiries, primarily of persons responsible for financial and accounting matters, and applying analytical and other review procedures. A review is substantially less in scope than an audit conducted in accordance with the Standards on Auditing specified under section 143(10) of the Act, and consequently, does not enable us to obtain assurance that we would become aware of all significant matters that might be identified in an audit. Accordingly, we do not express an audit opinion.

We also performed procedures in accordance with the SEBI Circular CIR/CFD/CMD1/44/2019 dated 29 March 2019 issued by the SEBI under Regulation 33 (8) of the SEBI (Listing Obligations and Disclosure Requirements) Regulations, 2015 (as amended), to the extent applicable.

Offices in Bengaluru, Chandigaih, Chernazi, Gurgaon, Hyderabad, Kooló, Kokata, Mumbal, New Delhi, Noida and Pusa

**Chartered** Accountants



Weiker Chandiolk & Co LLP is registered with limited kalility with identification number AAC-2085 and its registered office at L-41 Connaught Circus, New Oelin, 110001, India

272

Independent Auditor's Review Report on Consolidated Unaudited Quarterly Financial Results and Year to Date Results of the Company Pursuant to the Regulation 33 of the SEBI (Listing Obligations and Disclosure Requirements) Regulations, 2015 (as amended) (Cont'd)

- 4. Based on our review conducted and procedures performed as stated in paragraph 3 above, nothing has come to our attention that causes us to believe that the accompanying Statement, prepared in accordance with the recognition and measurement principles laid down in Ind AS 34, prescribed under Section 133 of the Act, and other accounting principles generally accepted in India, has not disclosed the information required to be disclosed in accordance with the requirements of Regulation 33 of the SEBI (Listing Obligations and Disclosure Requirements) Regulations, 2015 (as amended), including the manner in which it is to be disclosed, or that it contains any material misstatement.
- 5. The Statement includes the Holding Company share of net profit after tax of ₹ Nil and ₹ Nil and total comprehensive income of ₹ Nil and ₹ Nil for the quarter and year-to-date period ended on 30 September 2021 respectively, in respect of an associate, based on their interim financial information, which have not been reviewed by their auditors, and have been furnished to us by the Holding Company's management. Our conclusion on the Statement, in so far as it relates to the amounts and disclosures included in respect of the aforesaid associate, is based solely on such unreviewed interim financial information. According to the information and explanations given to us by the management, these interim financial information are not material to the Holding Company.

Our conclusion is not modified in respect of this matter with respect to our reliance on the financial information certified by the Board of Directors.

For Walker Chandiok & Co LLP Chartered Accountants Firm Registration No: 001076N/N500013

Neeraj Sharma Partner Membership No. 502103 UDIN: 21502103AAAAFP7972

Place: Noida Date: 27 October 2021



Independent Auditor's Review Report on Consolidated Unaudited Quarterly Financial Results and Year to Date Results of the Company Pursuant to the Regulation 33 of the SEBI (Listing Obligations and Disclosure Requirements) Regulations, 2015 (as amended) (Cont'd)

#### Annexure 1

- List of entity included in the Statement
- 1. Radiance KA Sunrise Two Private Limited



**Chartered Accountants** 

APOLLO TRICOAT TUBES LIMITED Regd Office: 37, Hargobind Enclave, Vikas Marg, Delhi 110092 Corp Office: 36, Kaushambi, Near Anand Vihar Terminal, Delhi-NCR 201010 CIN:L74900DL1983PLC014972

#### STATEMENT OF UNAUDITED CONSOLIDATED FINANCIAL RESULTS FOR THE QUARTER AND HALF YEAR ENDED SEPTEMBER 30, 2021

	SEPTEMBER 30, 2021		
		(Rupees in (	Crores, except EPS)
	Particulars	Quarter ended September 30, 2021	Half year ended September 30, 2021
		(Unaudited)	(Unaudited)
	Development of the second s		
I	Revenue from operations (a) Sale of products	579.79	1,142.48
	(b) Other operating income	20.27	39.22
	Total revenue from operations	600.06	1,181.70
II	Other income	0.53	0.94
III	Total income	600.59	1,182.64
IV	Expenses		*
	(a) Cost of materials consumed	485.76	954,93
	(b) Purchase of stock-in-trade	18.32	36.46
	(c) Changes in inventories of finished goods, stock in trade and rejection and scrap	13.71	3.41
	(d) Employee benefit expenses	5.63	11.08
	(e) Finance cost	1.05	2.75
	(f) Depreciation and amortisation expense	4.57	9.05
	(q) Other expenses	26.75	56.40
	Total expenses	555.79	1,074.08
v	Profit before taxes (III-IV)	44.80	108.56
VI	Tax Expense:		<u>8</u>
	(a) Current tax	9.91	25.04
	(b) Deferred tax charge (net)	1.46	2.40
	Total tax expense	11.37	27.44
VII	Profit for the period (V-VI)	33.43	81.12
VIII	Other Comprehensive Income		
	Items that will not be reclasified to profit or loss		
	(a) Remeasurement of post employment benefit obligation	(0.11)	(0.22)
	(b) Income tax relating to above item	0.03	0,06
	Other Comprehensive Income for the period	(0.08)	(0.16)
	Total Comprehensive Income for the period (VII+VIII)	33.35	80.96
IX			
x	Paid up equity share capital (Face Value of Rupees 2 each)	12.16	12.16
x		12.16	12.16
	Paid up equity share capital (Face Value of Rupees 2 each) Earnings per equity share (EPS) of Rupees 2 each # Basic (in Rs.)	5.50	12.16

#EPS is not annualised for the quarter and half year ended September 30, 2021 (Refer note 5)

# SIGNED FOR PURPOSE ONLY






#### APOLLO TRICOAT TUBES LIMITED CONSOLIDATED BALANCE SHEET AS AT SEPTEMBER 30, 2021

	Particulars		(Rupees in Crores) As at September 30, 2021
		-	(Unaudited)
1.	ASSETS		
(1)	Non-current assets		
(a)	Property, plant and equipment		341.56
(b)	Capital work-in-progress		13.04 13.39
(c)	Right of use assets Other intangible assets		0.13
(a) (e)	Financial assets		
(-)	(i) Investments		1.36
	(i) Other financial assets		1.75 7.61
(f)	Other non-current assets Total non-current assets		378.84
	Total non-current assets	-	
(2)	Current assets		93.20
(a)	Inventories		93.20
(b)	Financial assets (i) Trade receivables		94.45
	(ii) Cash and cash equivalents		50.65
	(iii) Bank balance other than (ii) above		10.45
	(iv) Loans		0.81
(c)	<ul> <li>(v) Other financial assets</li> <li>Other current assets</li> </ul>		3.56
(0)	Total current assets		253.12
	Total Assets	*	631.96
		3	
II.	EQUITY AND LIABILITIES		
(1)	Equity	1.1	
	Equity share capital		12.16
(b)			373.06 385.22
	Total equity		1
	LIABILITIES		
(2)	Non-current liabilities		
(a)	Financial liabilities		17 17
	(i) Borrowings		42.47 1.15
	Provisions Deferred tax liabilities (net)		14.48
	Other non-current liabilities		20.12
	Total non-current liabilities		78.22
(3)	Current liphilition		
(3) (a)	<u>Current liabilities</u> Financial liabilities		
()	(i) Borrowings		13.04
	(ii) Lease liabilities		0.04
	<ul> <li>(iii) Trade payables         <ul> <li>total outstanding dues of micro and small enterprises</li> </ul> </li> </ul>		0.89
	- total outstanding dues of micro and small cherphoes		
	- total outstanding dues of creditors other than micro		119.93
	and small enterprises		2.43
(6)	(iii) Other financial liabilities Other current liabilities		6.50
(c)	Provisions		0.36
(d)	Current tax liabilities (net)		25.33
	Total current liabilities		168.52
	Total Equity and Liabilities		631.96







Walker Chandiok & Co LLP (Formerly Walker, Chandiok & Co) 21st Floor, DLF Square Jacaranda Marg, DLF Phase II Gurgaon 122002 India

T +91 124 462 8000 F +91 124 462 8001

Independent Auditor's Review Report on Standalone Unaudited Quarterly Financial Results and Year to Date Results of the Company Pursuant to the Regulation 33 of the SEBI (Listing Obligations and Disclosure Requirements) Regulations, 2015 (as amended)

#### To the Board of Directors of Apollo Tricoat Tubes Limited

- 1. We have reviewed the accompanying statement of standalone unaudited financial results ('the Statement') of Apollo Tricoat Tubes Limited ('the Company') for the quarter ended 30 September 2021 and the year to date results for the period 01 April 2021 to 30 September 2021, being submitted by the Company pursuant to the requirements of Regulation 33 of the SEBI (Listing Obligations and Disclosure Requirements) Regulations, 2015 (as amended), including relevant circulars issued by the SEBI from time to time.
- 2. The Statement, which is the responsibility of the Company's management and approved by the Company's Board of Directors, has been prepared in accordance with the recognition and measurement principles laid down in Indian Accounting Standard 34, Interim Financial Reporting ('Ind AS 34'), prescribed under Section 133 of the Companies Act, 2013 ('the Act'), and other accounting principles generally accepted in India and is in compliance with the presentation and disclosure requirements of Regulation 33 of the SEBI (Listing Obligations and Disclosure Requirements) Regulations, 2015 (as amended), including relevant circulars issued by the SEBI from time to time. Our responsibility is to express a conclusion on the Statement based on our review.
- 3. We conducted our review of the Statement in accordance with the Standard on Review Engagements (SRE) 2410, Review of Interim Financial Information Performed by the Independent Auditor of the Entity, issued by the Institute of Chartered Accountants of India. A review of interim financial information consists of making inquiries, primarily of persons responsible for financial and accounting matters, and applying analytical and other review procedures. A review is substantially less in scope than an audit conducted in accordance with the Standards on Auditing specified under section 143(10) of the Act, and consequently, does not enable us to obtain assurance that we would become aware of all significant matters that might be identified in an audit. Accordingly, we do not express an audit opinion.



Chartered Accountants Offices in Bengaluru, Chandigarh, Chennal, Gurgeon, Hyderabad, Kochi, Keketa, Munbal, New Oethi, Nokia and Pose Walker Chandiok & Co LLP is registered with limited kabibly with identification number AAC-2085 and its registered office at L-AL Connaught Circus, New Delbi, 110001, India

Independent Auditor's Review Report on Standalone Unaudited Quarterly Financial Results and Year to Date Results of the Company Pursuant to the Regulation 33 of the SEBI (Listing Obligations and Disclosure Requirements) Regulations, 2015 (as amended) (Cont'd)

4. Based on our review conducted as above, nothing has come to our attention that causes us to believe that the accompanying Statement, prepared in accordance with the recognition and measurement principles laid down in Ind AS 34, prescribed under Section 133 of the Act, and other accounting principles generally accepted in India, has not disclosed the information required to be disclosed in accordance with the requirements of Regulation 33 of the SEBI (Listing Obligations and Disclosure Requirements) Regulations, 2015 (as amended), including the manner in which it is to be disclosed, or that it contains any material misstatement.

For Walker Chandiok & Co LLP Chartered Accountants Firm Registration No: 001076N/N500013

Dec

Neeraj Sharma Partner Membership No. 502103 UDIN: 21502103AAAAFO8935

Place: Noida Date: 27 October 2021




Chartered Accountants

# APOLLO TRICOAT TUBES LIMITED Regd Office: 37, Hargobind Enclave, Vikas Marg, Delhi 110092 Corp Office: 36, Kaushambi, Near Anand Vihar Terminal, Delhi-NCR 201010 CIN:L74900DL1983PLC014972

STATEMENT OF UNAUDITED STANDALONE FINANCIAL	RESULTS FOR THE QUARTER AND HALF YEAR ENDED SEPTEMBER 30, 2021

						(Rupees in (	Crores, except EPS)
	Particulars	Quarter ended September 30, 2021	Quarter ended June 30, 2021	Quarter ended September 30, 2020	Half year ended September 30, 2021	Half year ended September 30, 2020	Year ended March 31, 2021
		(Unaudited)	(Unaudited)	(Unaudited)	(Unaudited)	(Unaudited)	(Audited)
I	Revenue from operations					480.27	4 440 70
	(a) Sale of products	579.79	562.69	313.54	1,142,48	21.20	1,410.78 62.03
	(b) Other operating income	20.27	18.95	16.94	39.22	501.47	1,472.81
	Total revenue from operations	500.06	561.64	330.40	1,101,70	501.47	1,472.01
II	Other income	0.53	0,41	0,64	0,94	0.94	1.80
	Total income	600.59	582,05	331,12	1,182.64	502.41	1,474.61
	End that i download						
IV	Expenses	100.00	100.17	242.20	954.93	344.77	1,087.22
	(a) Cost of materials consumed	485.76	469.17	242.78 35.38	36.46	55.75	
	(b) Purchase of stock-in-trade	18.37	18.14	(14.70)	3.41	(1.21	
	(c) Changes in inventories of finished goods, stock in trade and rejection and scrap	13.71	(10.30)	(14.70)	5,41	(1.21	) (7.75
	(d) Employee benefit expenses	5.63	5.45	5.07	11.08	8,96	19.05
	(e) Finance cost	1.05	1.70	1.89	2.75	5.11	9.70
	(f) Depreciation and amortisation expense	4.57	4.48	4.11	9.05	7.65	16.53
	(g) Other expenses	26.75	29.65	24.62	56.40	37.41	87.73
	Total expenses	555.79	518.29	299.15	1,074.08	458.44	1,335.36
v	Profit before taxes (III-IV)	44.80	63.76	31.97	108.56	43.97	139.25
	terreterreterreterreterreterreterreter						
VI	Tax Expense:		15,13	6.8G	25.04	8.74	30.25
	(a) Current tax	9,91				2.46	
	(b) Deferred tax charge (net)	1,46	0.94	1.30	2.40	2.40	(0.57
	(c) Adjustment of Tax relating to earlier periods		10.07	8.16	27.44	11.20	
	Total tax expense	11.37	16.07	8,10	27,44	11,20	54.24
VII	Profit for the period/ year (V-VI) =	33.43	47.69	23.81	81.12	32.77	105.01
VIII	Other Comprehensive Income Items that will not be reclassified to profit or						
	loss	10.443	(0.11)	(0.16)	(0.22)	(0,17	) (0.40
	(a) Remeasurement of post employment benefit	(0,11)	(0.11)	(0.10)	(0.22)	(0,1)	, (0110
	obligation	0.03	0.03	0.04	0.06	0.04	0.10
	(b) Income tax relating to above item	(0.08)	(0.08)	(0.12)	(0.16)		
	period/year	(uno)	(0.00)	(01)			a construction
IX	Total Comprehensive Income for the period/year (VII+VIII)	33.35	47.61	23.69	80.96	32,64	104.71
x	Paid up equity share capital (Face Value of Rupees 2	12.16	6.08	6.08	12.16	6,08	6.08
XI	each) Other equity						298.18
	Earnings per equity share (EPS) of Rupees 2 each	1#					
XII			7.04	2.02	13 34	5 30	17 77
XII	Basic (in Rs.)	5.50 5.50	7.84	3.92 3.92	13.34 13.34	5.39	

#EPS is not annualised for the quarter and half year ended September 30, 2021, quarter ended June 30,2021 and half year ended September 30,2020 (Refer note 5)



# SIGNED FOR IDENTIFICATION PURPOSE ONLY



#### Notes to the statement of standalone and consolidated financial results :

- 1. The above Unaudited Financial Results along with the comparatives have been prepared in accordance with the recognition and measurement principles laid down in the Indian Accounting Standard 34 "Interim Financial Reporting" ("Ind AS 34"), prescribed under Section 133 of the Companies Act, 2013 read with relevant rules issued thereunder and other accounting principles generally accepted in India. The above Unaudited Financial Results for the quarter and half year ended September 30, 2021 have been reviewed by the Audit Committee and approved by the Board of Directors at their respective meetings held on October 27, 2021.
- The Statutory Auditors have carried out the 'Limited Review' of the Unaudited Financial Results of the Company for the quarter and half year ended September 30, 2021 in accordance with the Regulation 33 of the SEBI (Listing Obligations and Disclosure Requirements) Regulations, 2015.
- 3 The Board of Directors of Apollo Tricoat Tubes Limited ("Company"), at its meeting on February 27, 2021, has considered and approved a draft scheme of amalgamation ('scheme') of the Company and Shri Lakshmi Metal Udyog Limited ("Shri Lakshmi") with APL Apollo Tubes Limited ("APL Apollo"), its Holding Company and their respective shareholders and creditors, as may be modified from time to time ('scheme'), under Section 230 to 232 of the Companies Act, 2013. The Scheme is subject to receipt of approvals from the shareholders and creditors of the Company as may be directed by the National Company Law Tribunal, Delhi bench ("NCLT"), stock exchanges and approval of other regulatory or statutory authorities as may be required.
- 4 The Code on Social Security, 2020 ('Code') relating to employee benefits during employment and post-employment benefits received Presidential assent in September 2020. The Code has been published in the Gazette of India. However, the date on which the Code will come Into effect has not been notified. The Company will assess the Impact of the Code when it comes into effect and will record any related impact in the period the Code becomes effective.
- 5 The Board of Directors of Apollo Tricoat Tubes Limited ("Company") in Its meeting held on August 6, 2021 have recommended for approval by shareholders, bonus issue of 1 (one) equity share of Rupees 2 each for every 1 (one) equity share of Rupees 2 each held by shareholders of the Company as on the record date.

Pursuant to the approval of the shareholders through postal ballot (including e-voting), the Company has alloted 30,400,000 bonus equity shares of Rupees 2 each as fully paid-up bonus equity shares, in the proportion of 1 (one) equity share of Rupees 2 each for every 1 (one) existing equity shares of Rupees 2 each to the equity shareholders of the Company as on record date of September 18, 2021. Consequently the Company capitalised a sum of Rupees 6.08 crores from other equity.

The earning per share have been adjusted for bonus issue for previous periods presented.

- 6 The Company is in business of Manufacturing of ERW steel tube and pipes and hence only one reportable operating segment as per 'Ind-AS 108 : Operating Segments'.
- 7 The Company had entered into Power Purchase Agreement entered with Radiance Ka Sunrise Two Private Limited (Radiance) for purchase of solar power. Pursuant to this agreement, the Company has acquired 26% stake in Radiance with effect from September 13, 2021 for meeting the regulatory requirements of Power Purchase Agreement. This investment has been accounted for in accordance with Indian Accounting Standard 28 "Investment in associates and joint ventures" leading to first time presentation of Consolidated Financial Results. However the Company does not have any share of profit in Radiance and hence there is no impact on consolidated profit of the Company.
- 8 Figures for the previous period / year have regrouped wherever necessary.

Ghazlabad October 27, 2021

> SIGNED FOR IDENTIFICATION PURPOSE ONLY

For APOILO TRICOAT TUBES LIMITED COAD HUL GUPTA ANAGING DIRECTOR




.

280

#### APOLLO TRICOAT TUBES LIMITED STANDALONE BALANCE SHEET AS AT SEPTEMBER 30, 2021

		1 t	(Rupees in Crores) As at
	Particulars	As at September 30, 2021	March 31, 2021
			(Audited)
		(Unaudited)	(Addited)
1.	ASSETS		
(1)	Non-current assets	341.56	322,93
	Property, plant and equipment	13.04	12.39
	Capital work-in-progress	13.39	13.47
(c)	Right of use assets	0.13	0.21
	Other intangible assets	0120	
(e)	Financial assets	1.36	12
	(i) Investments	1,75	1.75
	(i) Other financial assets	7.61	3.40
(f)	Other non-current assets Total non-current assets	378.84	354.15
	Current assets	93.20	64.38
	Inventories		
(a)	Financial assets	94.45	11.62
	(i) Trade receivables	50.65	9.80
	(ii) Cash and cash equivalents	10.45	-
	(iii) Bank balance other than (ii) above	-	0.05
	(iv) Loans	0.81	0.40
(-)	(v) Other financial assets Other current assets	3.56	16.02
(c)	Total current assets	253.12	102.27
		631.96	456.42
	Total Assets		
11.	EQUITY AND LIABILITIES		
(1)		12.16	6.08
	Equity share capital	373.06	298.18
(b)	Other equity	385.22	304.26
	Total equity		
	LIABILITIES		
(2)	Non-current liabilities		
(a)	Financial liabilities	42.47	48.99
	(i) Borrowings	1.15	0.88
(b)	Provisions	14.48	12,12
(c)	Deferred tax liabilities (net)	20,12	20.74
(d)	Other non-current liabilities Total non-current liabilities	78.22	82.73
	Total non-current natinges		\$
(3)	Current liabilities		
(a)	Financial liabilities	13.04	13.04
	(i) Borrowings	0.04	0.06
	(ii) Lease liabilities	8:04	0100
	(iii) Trade payables	0.89	0.80
	- total outstanding dues of micro and small enterprises		
	- total outstanding dues of creditors other than micro	119.93	33.09
	and small enterprises		2.05
	(iv) Other financial liabilities	2.43	2.05
(b)	) Other current liabilities	6,50	18.43
(c	Provisions	0,36	0.26
(d	Current tax liabilities (net)	25,33	1.70
	Total current liabilities	168.52	69.43
	Total Equity and Liabilities	631.96	456.42

JAW#C



### SIGNED FOR IDENTIFICATION PURPOSE ONLY

# Deloitte Haskins & Sells LLP

Chartered Accountants 7th Floor Building 10 Tower B DLF Cyber City Complex DLF City Phase II Gurugram-122 002 Haryana, India

Tel: +91 124 679 2000 Fax: +91 124 679 2012

# INDEPENDENT AUDITOR'S REVIEW REPORT ON REVIEW OF INTERIM STANDALONE FINANCIAL RESULTS

#### TO THE BOARD OF DIRECTORS OF APL APOLLO TUBES LIMITED

- 1. We have reviewed the accompanying Statement of Standalone Unaudited Financial Results of **APL APOLLO TUBES LIMITED** ("the Company"), for the quarter and six months ended September 30, 2021 ("the Statement"), being submitted by the Company pursuant to the requirement of Regulation 33 of the SEBI (Listing Obligations and Disclosure Requirements) Regulations, 2015, as amended (" the Listing Regulations").
- 2. This Statement, which is the responsibility of the Company's Management and approved by the Company's Board of Directors, has been prepared in accordance with the recognition and measurement principles laid down in the Indian Accounting Standard 34 "Interim Financial Reporting" ("Ind AS 34"), prescribed under Section 133 of the Companies Act, 2013 read with relevant rules issued thereunder and other accounting principles generally accepted in India. Our responsibility is to express a conclusion on the Statement based on our review.
- 3. We conducted our review of the Statement in accordance with the Standard on Review Engagements (SRE) 2410 'Review of Interim Financial Information Performed by the Independent Auditor of the Entity', issued by the Institute of Chartered Accountants of India (ICAI). A review of interim financial information consists of making inquiries, primarily of the Company's personnel responsible for financial and accounting matters, and applying analytical and other review procedures. A review is substantially less in scope than an audit conducted in accordance with Standards on Auditing specified under section 143(10) of the Companies Act, 2013 and consequently does not enable us to obtain assurance that we would become aware of all significant matters that might be identified in an audit. Accordingly, we do not express an audit opinion.
- 4. Based on our review conducted as stated in paragraph 3 above, nothing has come to our attention that causes us to believe that the accompanying Statement, prepared in accordance with the recognition and measurement principles laid down in the aforesaid Indian Accounting Standard and other accounting principles generally accepted in India, has not disclosed the information required to be disclosed in terms of Regulation 33 of the SEBI (Listing Obligations and Disclosure Requirements) Regulations, 2015, as amended, including the manner in which it is to be disclosed, or that it contains any material misstatement.

#### For **DELOITTE HASKINS & SELLS LLP** Chartered Accountants (Firm's Registration No. 117366W/W-100018)



(RASHIM TANDON) (Partner) (Membership No. 95540) (UDIN: 21095540AAAACX5744)

Place: Ghaziabad Date: October 28, 2021

282

#### APL APOLLO TUBES LIMITED Regd. Office : 37, Hargobind Enclave, Vikas Marg, Delhi - 110092 Statement of Standalone Financial Results for the quarter and half year ended September 30, 2021 CIN : L74899DL1986PLC023443

						(Rupees in cr	ore, except EPS)
	Particulars	Quarter ended September 30, 2021	Quarter ended June 30, 2021	Quarter ended September 30, 2020	Half year ended September 30, 2021	Half year ended September 30, 2020	Year ended March 31, 2021
		(Unaudited)	(Unaudited)	(Unaudited)	(Unaudited)	(Unaudited)	(Audited)
I	Revenue from operations (a) Sale of products	2,028.85	1,620.62	1,528,24	3,649.47	2,290.01	5,815.93
	(b) Other operating income	2,028.85	56.92	53.35	128.70	75.28	5,815.93
	Total revenue from operations	2,100.63	1,677.54	1,581.59	3,778.17	2,365.29	6,007.96
11	Other Income	8.56	9.46	12.41	18.02	18.78	44.11
111	Total income (I +II)	2,109.19	1,687.00	1,594.00	3,796.19	2,384.07	6,052.07
IV	Expenses (a) Cost of materials consumed	1,490.98	1,422.65	1,181.83	2,913.63	1,751.65	4,475.04
	(b) Purchase of stock-in-trade (traded goods)	232.54	308.50	180.73	541.04	288.39	894.04
	(c) Changes in inventories of finished goods, stock in trade, work-in-progress, rejection and scrap	158.49	(245.55)	34.71	(87.06)	50.01	(20.24)
	(d) Employee benefits expense	21.36	20.84	19.51	42.20	36.48	76.12
	(e) Finance costs	8.57	11.15	13.75	19.72	29.09	54.89
	(f) Depreciation and amortisation expense	18.18	17.52	16.63	35.70	32.70	68.18
	(g) Other expenses	88.65	90.38	89,21	179.03	135.48	299.03
	Total expenses	2,018.77	1,625.49	1,536.37	3,644.26	2,323.80	5,847.06
v	Profit before tax (III-IV)	90.42	61.51	57.63	151.93	60.27	205.01
VI	Tax expense :						
	(a) Current tax	21.92	15.98	14.93	37.90	14.99	47.38
	(b) Deferred tax charge / (credit) (net)	1.00	(0.41)	(0.10)	0.59	0.72	3.10
	(c) Income tax / deferred tax expense of earlier year		-	-		0.75	0.75
	Total tax expense	22.92	15.57	14.83	38.49	16.46	51.23
VII	Profit for the period / year (V-VI)	67.50	45.94	42.80	113.44	43.81	153.78
VIII							
	Other Comprehensive Income	-					
	Other Comprehensive Income Add / (less) : Items that will not be reclassified to pro	fit or loss					
		fit or loss 0.40	0.40	(0.41)	0.80	(0.82)	1.49
	Add / (less) : Items that will not be reclassified to pro (a) Remeasurement of post employment benefit			(0.41) 0.10	0.80		1.49
	Add / (less) : Items that will not be reclassified to pro (a) Remeasurement of post employment benefit obligation	0.40	0.40				1.49 (0.38
IX	Add / (less) : Items that will not be reclassified to pro (a) Remeasurement of post employment benefit obligation (b) Income tax relating to above item	0.40	0.40 (0.10)	0.10	(0.20)	0.20	1.49 (0.38 1.11
IX X	Add / (less) : Items that will not be reclassified to pro (a) Remeasurement of post employment benefit obligation (b) Income tax relating to above item Other Comprehensive Income for the period / year Total Comprehensive Income for the period / year	0.40 (0.10) 0.30	0.40 (0.10) 0.30	0.10 (0.31)	(0.20)	0.20 (0.52) <b>43.19</b>	1.49 (0.38 1.11 <b>154.89</b>
	Add / (less) : Items that will not be reclassified to pro (a) Remeasurement of post employment benefit obligation (b) Income tax relating to above item Other Comprehensive Income for the period / year Total Comprehensive Income for the period / year (VII+VIII) Paid up Equity Share Capital	0.40 (0.10) 0.30 <b>67.80</b>	0.40 (0.10) 0.30 <b>46.24</b>	0.10 (0.31) 42.49	(0.20) 0.60 <b>114.04</b>	0.20 (0.52) <b>43.19</b>	1.49 (0.38 1.11 <b>154.89</b> 24.98
x	Add / (less) : Items that will not be reclassified to pro (a) Remeasurement of post employment benefit obligation (b) Income tax relating to above item Other Comprehensive Income for the period / year Total Comprehensive Income for the period / year (VII+VIII) Paid up Equity Share Capital (Face value of Rupees 2 each - Refer note 4)	0.40 (0.10) 0.30 <b>67.80</b>	0.40 (0.10) 0.30 <b>46.24</b>	0.10 (0.31) 42.49	(0.20) 0.60 <b>114.04</b>	0.20 (0.52) <b>43.19</b>	1.49 (0.38 1.11 <b>154.89</b> 24.98
x xı	Add / (less) : Items that will not be reclassified to pro (a) Remeasurement of post employment benefit obligation (b) Income tax relating to above item Other Comprehensive Income for the period / year Total Comprehensive Income for the period / year (VII+VIII) Paid up Equity Share Capital (Face value of Rupees 2 each - Refer note 4) Other equity Earnings per equity share (EPS) of Rupees 2 each # :	0.40 (0.10) 0.30 <b>67.80</b>	0.40 (0.10) 0.30 <b>46.24</b>	0.10 (0.31) 42.49	(0.20) 0.60 <b>114.04</b>	0.20 (0.62) <b>43.19</b> 24.93	

# EPS is not annualised for the quarter and half year ended September 30, 2021, quarter ended June 30, 2021 and quarter and half year ended September 30, 2020. (Refer note 4 & 6)





#### Notes to the Statement of Standalone Unaudited Financial Results :

- 1. The above Standalone Unaudited Financial Results along with the comparatives have been prepared in accordance with the recognition and measurement principles laid down in the Indian Accounting Standard 34 "Interim Financial Reporting" ("Ind AS 34"), prescribed under Section 133 of the Companies Act, 2013 read with relevant rules issued thereunder and other accounting principles generally accepted in India. The above Standalone Unaudited Financial Results for the quarter and half year ended September 30, 2021 have been reviewed by the Audit Committee and approved by the Board of Directors at their respective meetings held on October 28, 2021.
- The Statutory Auditors have carried out the 'Limited Review' of the Standalone Unaudited Financial Results of the Company for the quarter and half year ended September 30, 2021 in accordance with the Regulation 33 of the SEBI (Listing Obligations and Disclosure Requirements) Regulations, 2015.
- 3. The Company has made an assessment of the likely adverse impact on economic environment in general post the outbreak of COVID-19 and potential impact on its operations including the carrying values of its current and non current assets including property, plant and equipment and other financial exposure. The Company has also evaluated its ability to meet the financial commitments towards its lenders etc. The Company as of the reporting date has used internal and external sources on the expected future performance of the Company and accordingly does not expect any long term adverse impact of COVID-19 on its ability to recover the carrying value of assets and meeting its financial obligations. However, given the nature of the COVID-19, the Company continues to monitor developments to identify and manage any significant uncertainties relating to its future economic outlook.
- 4. The Board of Directors of APL Apollo Tubes Limited ('Company') in its meeting held on October 28, 2020, approved a proposal for sub-division of the face value of the equity shares of the Company from Rupees 10 per equity share to Rupees 2 per equity share i.e. 1 equity share to be split into 5 equity shares. Subsequent to the approval of above proposal by the shareholders of the Company, w.e.f. December 16, 2020 the sub-division became effective. Accordingly, Earnings per equity share (EPS) for the quarter and half year ended September 30, 2020 has been adjusted to reflect the above share split.
- 5. The Board of Directors of APL Apollo Tubes Limited ("Company"), at its meeting held on February 27, 2021, has considered and approved a draft scheme of amalgamation ('scheme') under Sections 230 to 232 of the Companies Act, 2013, of Shri Lakshmi Metal Udyog Limited ('Shri Lakshmi' wholly owned subsidiary company) and Apollo Tricoat Tubes Limited ('Apollo Tricoat' subsidiary company of wholly owned subsidiary) with the Company. The Scheme is subject to receipt of approvals from the shareholders and creditors of the respective Companies as may be directed by the Hon'ble National Company law Tribunal, Delhi bench ("NCLT"), BSE Limited, National Stock Exchange of India Limited and approval of other regulatory or statutory authorities as may be required.
- 6. The Board of Directors of APL Apollo Tubes Limited ('Company') in its meeting held on August 6, 2021 have recommended for approval by shareholders, bonus issue of 1 (one) equity share of Rupees 2 each for every 1 (one) equity shares of Rupees 2 each held by shareholders of the Company as on the record date, subject to approval of the shareholders.

Pursuant to the approval of the shareholders through postal ballot (including remote e-voting) on September 9, 2021, the Company alloted 124,896,000 bonus equity shares of Rupees 2 each as fully paid-up bonus equity shares, in the proportion of 1 (One) equity share of Rupees 2 each for every 1 (One) existing equity shares of Rupees 2 each to the equity shareholders of the Company as on record date of September 18, 2021. Consequently, the Company capitalised a sum of Rupees 24.98 crores from 'other equity' to 'equity share capital'.

The earning per share has been adjusted for bonus issue for previous periods presented.

- 7. The Company is in business of Manufacturing of ERW steel tube and pipes and hence only one reportable operating segment as per 'Ind-AS 108 : Operating Segments'.
- 8. The above Standalone Unaudited Financial Results have been prepared in accordance with the amended Scheduled III and accordingly previous period / year's figures have been regrouped/reclasses (as necessary) to compare with current period results.

skine

Chartered Accountants

#### For APL APOLLO TUBES LIMITED

SANJAY GUPTA CHAIRMAN AND MANAGING DIRECTOR



Ghaziabad October 28, 2021



#### APL APOLLO TUBES LIMITED STATEMENT OF STANDALONE CASH FLOWS FOR THE HALF YEAR ENDED SEPTEMBER 30, 2021

		(Rupees in crore)
Particulars	Half year ended September 30, 2021	Half year ended September 30, 2020
	(Unaudited)	(Unaudited)
. Cash flow from operating activities		
rofit before tax	151.93	60.27
djustments for:		
Depreciation and amortisation expense	35.70	32.70
Loss / (gain) on sale of property, plant and equipment (net)	0.39	(0.05)
Finance costs	19.72	29.09
Interest income on fixed deposits	(7.78)	(7.08)
Interest income on others	(2.45)	(6.59
Share based expenses	0.93	1.86
Provision for slow moving inventory of spares & consumables	0.45	0.28
Provision for doubtful trade receivables written back	(0.42)	(0.13
Derivatives measured at fair value through profit & loss account	(1.77)	(2.26
Net unrealized foreign exchange loss / (gain)	3.55	(0.65
Government grant income	(3.32)	(4.46
perating profit before working capital changes	196.93	102.98
hanges in working capital:		101.00
djustments for (increase) / decrease in operating assets:		
Inventories	(89.52)	142.78
Trade receivables	(7.49)	204.04
Current loans and other financial assets	(2.08)	
Non-current loans and other financial assets	109.33	
Other current assets		(44.17
	20.69	(19.94
Other non-current assets	0.72	0.58
djustments for increase / (decrease) in operating liabilities:		
Trade payables	20.18	64.21
Other current liabilities	(18.96)	0.34
Other current financial liabilities	0.20	0.01
Other non current liabilities	2.17	3.35
Other non current financial liabilities		0.03
Provisions (current & non-current)	1.28	1.65
Cash generated from operations	233.45	458.72
ncome tax (paid)	(45.39)	
Net cash flow from operating activities (A)	188.06	446.14
3. Cash flow from investing activities		
Capital expenditure on property, plant and equipment (including capital advances)	(19.74)	(42.0)
Proceeds from sale of property, plant and equipment	(18.24)	•
	2.88	4.74
nvestment in mutual funds	(0.05)	
nvestment in subsidiaries	(101.39)	
oan given to subsidiary	(20.65)	-
Proceeds from maturity of fixed deposits	177.39	-
nvestment in fixed deposits		(500.0)
Interest received		
fixed deposits	7.12	0.2
- others	4.87	4.8
Net cash flow from / (used in) investing activities (B)	51.93	(533.69
C. Cash flow from financing activities		
Proceeds from non-current borrowings	-	75.0
Proceeds from current borrowings	65.75	87.9
Repayment of non-current borrowings	(127.18)	) (94.8
Proceeds from issue of equity share capital		7.8
Payment on account of lease liabilities	(0.29	
Finance costs	(19.56	
Net cash flow (used in) / from financing activities (C)	(81.28)	
Net increase / (decrease) in Cash and cash equivalents (A+B+C)	158.71	(36.7
Cash and cash equivalents at the beginning of the period	3.19	
Cash and cash equivalents at the end of the period	161.90	2.14
kins of	(A.F.)	
202 00	ALU 108	





#### APL APOLLO TUBES LIMITED Regd. Office: 37, Hargobind Enclave, Vikas Marg, Delhi-110092 Statement of Assets and Liabilities as at September 30, 2021 CIN : L74899DL1986PLC023443

F		Consolida	Consolidated		(Rupees in crore) Standalone		
	Particulars	As at September 30, 2021	As at March 31, 2021	As at September 30, 2021	As at March 31, 2021		
1		(Unaudited)	(Audited)	(Unaudited)	(Audited)		
	ASSETS						
a.	Non-current assets						
1	Property plant and equipment	1,492.26	1,501.41	907.59	872.45		
	Capital work-in-progress	175.58	107.67	16.55	52.89		
	Investment property	62.51	107:07	62.51	J2.8		
		95.43	94.94	18.20	17.5		
	Right of use assets Goodwill	137.50	137.50	10,20	17.5		
		1.26	1.84	1.12			
	Other intangible assets	1.26	1.84		1.6		
	Investment in subsidiaries			625.72	524.3		
	Financial assets						
	(i) Investments	4.43	1.48	1.53	1.4		
	(ii) Loans		-	20.65	107.2		
	(iii) Other financial assets	26.65	26.92	18.36	18.6		
	Non-current tax assets (net)	13.36	5.78	12.72	5.2		
	Other non-current assets	164.08	122.30	31.27	50.7		
	Total non-current assets	2,173.06	1,999.84	1,716.22	1,652.1		
		And Control and A	and a second second second second	10.0 December 10.00			
	Current assets						
	Inventories	918.22	759.92	639.46	550.3		
	Financial assets						
	(i) Trade receivables	186.63	130,59	91.54	87.3		
	(ii) Cash and cash equivalents	216.67	16.12	161.90	3.:		
	(iii) Bank balances other than (ii) above	203.57	341.81	164.91	341.3		
	(iv) Loans	1.68	1.29	1.50	1.1		
	(v) Other financial assets	3.19	3.15	13.65	13.1		
	Other current assets Total current assets	130.47 1,660.43	146.23 1,399.11	87.62 1,160.58	108.3 1,105.1		
				1,100.36			
	Assets classified as held for sale	2			62.5		
	Total current assets	1,660.43	1,399.11	1,160.58	1,167.7		
	Total Assets	3,833.49	3,398.95	2,876.80	2,819.8		
	EQUITY AND LIABILITIES						
1)	Equity						
	(i) Equity share capital	49.96	24.98	49.96	24.9		
	(ii) Other equity	1,925.04	1,669.68	1,513.82	1,423.		
	Equity Attributable to the owners of the Company	1,975.00	1,694.66	1,563.78	1,448.7		
	Non-controlling interests	174.07	138.30	5 <b></b>	1 <del>4</del>		
	Construction of Construction - Construction - Construction			1,563.78	1,448.		
	Total equity	2,149.07	1,832.96		-,		
,		2,149.07	1,832.96	_,	-,		
·	Total equity Non-current liabilities Financial liabilities	2,149.07	1,832.96	_,	_,		
	Non-current liabilities Financial liabilities	<b>2,149.07</b> 150.38	<b>1,832.96</b> 183.47	100.18			
	Non-current liabilities Financial liabilities (I) Borrowings	150.38		100.18			
·	Non-current liabilities Financial liabilities (i) Borrowings (ia) Lease liabilities	150.38 0.54	183.47	100.18 0.54	224.		
)	Non-current liabilities Financial liabilities (i) Borrowings (ia) Lease liabilities (ii) Other financial liabilities	150.38 0.54 0.82	183.47 - 1.00	100.18 0.54 0.82	224. 0.		
)	Non-current liabilities Financial liabilities (i) Borrowings (ia) Lease liabilities (ii) Other financial liabilities Provisions	150.38 0.54 0.82 17.53	183.47 1.00 16.44	100.18 0.54 0.82 12.11	224. 0. 11.		
))))	Non-current liabilities Financial liabilities (i) Borrowings (ia) Lease liabilities (ii) Other financial liabilities Provisions Deferred tax liabilities (net)	150.38 0.54 0.82 17.53 114.12	183.47 1.00 16.44 111.16	100.18 0.54 0.82 12.11 77.18	224. 0. 11. 76.		
))))	Non-current liabilities Financial liabilities (i) Borrowings (ia) Lease liabilities (ii) Other financial liabilities Provisions	150.38 0.54 0.82 17.53	183.47 1.00 16.44	100.18 0.54 0.82 12.11	224. 0. 111 76. 48.		
)))))))))))))))))))))))))))))))))))))))	Non-current liabilities         Financial liabilities         (i) Borrowings         (ia) Lease liabilities         (ii) Other financial liabilities         Provisions         Deferred tax liabilities (net)         Other non-current liabilities         Total non-current liabilities         Current liabilities	150.38 0.54 0.82 17.53 114.12 76.87	183.47 1.00 16.44 111.16 75.54	100.18 0.54 0.82 12.11 77.18 50.94	224. 0. 111 76. 48.		
)))))))))))))))))))))))))))))))))))))))	Non-current liabilities Financial liabilities (i) Borrowings (ia) Lease liabilities (ii) Other financial liabilities Provisions Deferred tax liabilities (net) Other non-current liabilities Total non-current liabilities <u>Current liabilities</u> Financial liabilities	150.38 0.54 0.82 17.53 114.12 76.87 <b>360.26</b>	183.47 1.00 16.44 111.16 75.54 <b>387.61</b>	100.18 0.54 0.82 12.11 77.18 50.94 <b>241.77</b>	224. 0. 11. 76. 48. <b>362.</b>		
)))))))))))))))))))))))))))))))))))))))	Non-current liabilities Financial liabilities (i) Borrowings (ia) Lease liabilities (ii) Other financial liabilities Provisions Deferred tax liabilities (net) Other non-current liabilities Total non-current liabilities Current liabilities Financial liabilities (i) Borrowings	150.38 0.54 0.82 17.53 114.12 76.87 <b>360.26</b> 401.09	183.47 1.00 16.44 111.16 75.54 <b>387.61</b> 336.86	100.18 0.54 0.82 12.11 77.18 50.94 <b>241.77</b> 326.26	224. 0. 11. 76. 48. <b>362.</b> 263		
)))))))))))))))))))))))))))))))))))))))	Non-current liabilities Financial liabilities (i) Borrowings (ia) Lease liabilities (ii) Other financial liabilities Provisions Deferred tax liabilities (net) Other non-current liabilities <b>Current liabilities</b> Financial liabilities (i) Borrowings (ia) Lease liabilities	150.38 0.54 0.82 17.53 114.12 76.87 <b>360.26</b>	183.47 1.00 16.44 111.16 75.54 <b>387.61</b>	100.18 0.54 0.82 12.11 77.18 50.94 <b>241.77</b>	224. 0. 11. 76. 48. <b>362.</b> 263		
)))))))))))))))))))))))))))))))))))))))	Non-current liabilities Financial liabilities (i) Borrowings (ia) Lease liabilities (ii) Other financial liabilities Provisions Deferred tax liabilities (net) Other non-current liabilities Total non-current liabilities Current liabilities Financial liabilities (i) Borrowings	150.38 0.54 0.82 17.53 114.12 76.87 <b>360.26</b> 401.09	183.47 1.00 16.44 111.16 75.54 <b>387.61</b> 336.86	100.18 0.54 0.82 12.11 77.18 50.94 <b>241.77</b> 326.26	224. 0. 11. 76. 48. <b>362.</b> 263		
)))))))))))))))))))))))))))))))))))))))	Non-current liabilities Financial liabilities (i) Borrowings (ia) Lease liabilities (ii) Other financial liabilities Provisions Deferred tax liabilities (net) Other non-current liabilities <b>Current liabilities</b> Financial liabilities (i) Borrowings (ia) Lease liabilities	150.38 0.54 0.82 17.53 114.12 76.87 <b>360.26</b> 401.09	183.47 1.00 16.44 111.16 75.54 <b>387.61</b> 336.86	100.18 0.54 0.82 12.11 77.18 50.94 <b>241.77</b> 326.26	224. 0. 11 76 48 <b>362.</b> 263 0		
)))))))))))))))))))))))))))))))))))))))	Non-current liabilities         Financial liabilities         Financial liabilities         (i) Borrowings         (ia) Lease liabilities         (ii) Other financial liabilities         Provisions         Deferred tax liabilities (net)         Other non-current liabilities         Total non-current liabilities         Financial liabilities         Financial liabilities         (i) Borrowings         (ia) Lease liabilities         (ii) Trade payables         - total outstanding dues of micro and small enterprises	150.38 0.54 0.82 17.53 114.12 76.87 <b>360.26</b> 401.09 0.40 6.85	183.47 1.00 16.44 111.16 75.54 <b>387.61</b> 336.86 0.14 5.70	100.18 0.54 0.82 12.11 77.18 50.94 <b>241.77</b> 326.26 0.36 4.72	224. 0. 11. 76 48 <b>362.</b> 263 0 3		
)))))))))))))))))))))))))))))))))))))))	Non-current liabilities         Financial liabilities         Financial liabilities         (i) Borrowings         (ia) Lease liabilities         (ii) Other financial liabilities         Provisions         Deferred tax liabilities (net)         Other non-current liabilities         Total non-current liabilities         Financial liabilities         Financial liabilities         (i) Borrowings         (ia) Lease liabilities         (i) Borrowings         (ia) Lease liabilities         (i) Trade payables         - total outstanding dues of micro and small enterprises         - total outstanding dues other than micro and small enterprises	150.38 0.54 0.82 17.53 114.12 76.87 <b>360.26</b> 401.09 0.40 6.85 815.03	183.47 1.00 16.44 111.16 75.54 <b>387.61</b> 336.86 0.14 5.70 780.15	100.18 0.54 0.82 12.11 77.18 50.94 <b>241.77</b> 326.26 0.36 4.72 713.32	224. 0. 11. 76 48 <b>362.</b> 263 0 3 693		
	Non-current liabilities         Financial liabilities         Financial liabilities         (i) Dorrowings         (ia) Lease liabilities         Provisions         Deferred tax liabilities (net)         Other non-current liabilities         Total non-current liabilities         Current liabilities         Financial liabilities         Financial liabilities         (ia) Lease liabilities         (ia) Lease liabilities         (ia) Lease liabilities         (ia) Lease liabilities         (ib) Trade payables         - total outstanding dues of micro and small enterprises         - total outstanding dues other than micro and small enterprises         (iii) Other financial liabilities	150.38 0.54 0.82 17.53 114.12 76.87 <b>360.26</b> 401.09 0.40 6.85 815.03 10.81	183.47 1.00 16.44 111.16 75.54 <b>387.61</b> 336.86 0.14 5.70 780.15 12.03	100.18 0.54 0.82 12.11 77.18 50.94 <b>241.77</b> 326.26 0.36 4.72 713.32 8.04	224. 0. 11. 76. 48. <b>362.</b> 263 0 3 693 11		
)))) )))	Non-current liabilities         Financial liabilities         Financial liabilities         (i) Dorrowings         (ia) Lease liabilities         Provisions         Deferred tax liabilities (net)         Other non-current liabilities         Total non-current liabilities         Financial liabilities         Financial liabilities         (i) Borrowings         (ia) Lease liabilities         (ii) Other system         (iii) Chae payables         - total outstanding dues of micro and small enterprises         - total outstanding dues other than micro and small enterprises         (iii) Other financial liabilities         Other financial liabilities	150.38 0.54 0.82 17.53 114.12 76.87 <b>360.26</b> 401.09 0.40 6.85 815.03 10.81 33.03	183.47 1.00 16.44 111.16 75.54 <b>387.61</b> 336.86 0.14 5.70 780.15 12.03 34.85	100.18 0.54 0.82 12.11 77.18 50.94 <b>241.77</b> 326.26 0.36 4.72 713.32 8.04 16.90	224. 0. 11. 76. 48. <b>362.</b> 263. 0. 3. 693 11 35		
))))))))))))))))))))))))))))))))))))))	Non-current liabilities         Financial liabilities         Financial liabilities         (i) Dorrowings         (ii) Other financial liabilities         Provisions         Deferred tax liabilities (net)         Other non-current liabilities         Total non-current liabilities         Financial liabilities         (i) Borrowings         (ia) Lease liabilities         (ii) Darrowings         (ia) Lease liabilities         (iii) Trade payables         - total outstanding dues of micro and small enterprises         - total outstanding dues other than micro and small enterprises         (iii) Other financial liabilities         Other current liabilities         Provisions	150.38 0.54 0.82 17.53 114.12 76.87 <b>360.26</b> 401.09 0.40 6.85 815.03 10.81 33.03 1.25	183.47 1.00 16.44 111.16 75.54 <b>387.61</b> 336.86 0.14 5.70 780.15 12.03 34.85 1.23	100.18 0.54 0.82 12.11 77.18 50.94 <b>241.77</b> 326.26 0.36 4.72 7113.32 8.04 16.90 0.63	224. 0. 11. 76. 48. <b>362.</b> 263. 0. 3 693. 11 35 0		
· · · · · · · · · · · · · · · · · · ·	Non-current liabilities         Financial liabilities         Financial liabilities         (i) Borrowings         (ia) Lease liabilities         (ii) Other financial liabilities         Provisions         Deferred tax liabilities (net)         Other non-current liabilities         Total non-current liabilities         Current liabilities         Financial liabilities         (i) Borrowings         (ia) Lease liabilities         (ii) Borrowings         (ia) Lease liabilities         (ii) Trade payables         - total outstanding dues of micro and small enterprises         - total outstanding dues other than micro and small enterprises         (iii) Other financial liabilities         Other current liabilities         Other current liabilities         Current tax liabilities	150.38 0.54 0.82 17.53 114.12 76.87 <b>360.26</b> 401.09 0.40 6.85 815.03 10.81 33.03 1.25 55.70	183.47 1.00 16.44 111.16 75.54 <b>387.61</b> 336.86 0.14 5.70 780.15 12.03 34.85 1.23 7.42	100.18 0.54 0.82 12.11 77.18 50.94 <b>241.77</b> 326.26 0.36 4.72 713.32 8.04 16.90 0.63 1.02	224. 0. 11. 76. 48. <b>362.</b> 263. 0. 3. 693. 11. 35. 0. 11.		
)))) ))))))))))))))))))))))))))))))))	Non-current liabilities         Financial liabilities         Financial liabilities         (i) Dorrowings         (ii) Other financial liabilities         Provisions         Deferred tax liabilities (net)         Other non-current liabilities         Total non-current liabilities         Financial liabilities         (i) Borrowings         (ia) Lease liabilities         (ii) Darrowings         (ia) Lease liabilities         (iii) Trade payables         - total outstanding dues of micro and small enterprises         - total outstanding dues other than micro and small enterprises         (iii) Other financial liabilities         Other current liabilities         Provisions	150.38 0.54 0.82 17.53 114.12 76.87 <b>360.26</b> 401.09 0.40 6.85 815.03 10.81 33.03 1.25	183.47 1.00 16.44 111.16 75.54 <b>387.61</b> 336.86 0.14 5.70 780.15 12.03 34.85 1.23	100.18 0.54 0.82 12.11 77.18 50.94 <b>241.77</b> 326.26 0.36 4.72 7113.32 8.04 16.90 0.63	224. 0. 11. 76. 48. <b>362.</b> 263. 0. 3 693. 11 35 0		





#### SHRI LAKSHMI METAL UDYOG LIMITED MANAGEMENT CERTIFIED BALANCE SHEET AS AT SEP 30, 2021

Particulars	As at Sep 30, 2021	(Rupees in crore) As at March 31, 2021
I. ASSETS	Sep 50, 2021	
(1) Non-current assets		
(a) Property, plant and equipment	41.33	42.53
(b) Capital work-in-progress	0.01	0.35
(c) Investment in subsidiary	252.38	252.38
(d) Financial assets		
(i) Other financial assets	0.72	0.72
(a) Non-current tax assets (net)	0.12	0,12
(f) Other non current assets	0.54	0.31
Total non-current assets	295.10	296.42
(2) <u>Current assets</u> (a) Inventories	29.45	39.35
(b) Financial assets		
(i) Trade receivables	24.37	24.97
(ii) Cash and cash equivalents	0.07	1.28
(iii) Bank balance other than (ii) above	0.50	-
(iv) Loans	0.05	0.03
(iv) Other financial assets	0.46	0.49
(c) Other current assets	1.96	3.31
Total current assets	56.86	69.44
Total Assets	351.96	365.85
II. EQUITY AND LIABILITIES		
<ul> <li>(1) Equity         (a) Equity share capital     </li> </ul>	5.90	5,90
(b) Other equity	253.17	209.96
Total equity	259.07	209.90
	200107	210100
(2) <u>Non-current liabilities</u> (a) Financial liabilities		
(i) Borrowings		100.00
(b) Provisions	0.98	1.07
(c) Deferred tax liabilities (net)	4,30	4,48
Total non-current liabilities	5.28	105.55
<ul> <li>Current liabilities</li> <li>Financial liabilities:</li> </ul>		
(i) Borrowings (ii) Trade payables	0.99	
- total outstanding dues of micro and small enterprises	0.33	0.32
- total outstanding dues other than micro and small enterprises		36.02
(iii) Other financial liabilities	1.13	2.46
(b) Other current liabilities	4.11	4.21
(c) Provisions	0.03	0.02
(d) Current tax liabilities (net)	15.72	1.40
Total current liabilities	87.61	44.43
Total equity and liabilities	351.96	365.84
rown adarry and natinities		305.84

For and on behalf of the Board of Directors of SHRI LAKSHMI METAL UDYOG LIMITED

May đ. 6 VINAY GUPTA Director DIN : 00005149

SANJAY GUPTA Director DIN : 00233188 Shivom

7

NI MET DELHI \*

.

SHIVAM MAHESHWARI Company Secretary ICSI Membership No. : A38467

Place: Delhi Date: October 27, 2021

#### SHRI LAKSHMI METAL UDYOG LIMITED

#### MANAGEMENT CERTIFIED STATEMENT OF PROFIT AND LOSS FOR THE PERIOD ENDED SEPTEMBER 30, 2021

	Particulars	H1 FY 22	(Rupees in crore) Year ended March 31, 2021
I II	Revenue from operations Other income	511.02 0.85	730.36 0.11
III	Total income (I +II)	511.88	730.47
IV	Expenses (a) Cost of materials consumed (b) Purchase of stock-in-trade (c) Changes in inventories of finished goods, work-in- progress, rejection and scrap (d) Employee benefits expense (e) Finance costs (f) Depreciation expense (g) Other expenses Total expenses	346.28 68.25 9.97 3.61 3.28 1.80 20.94 <b>454.13</b>	555.23 57.20 (6.25) 6.91 12.29 3.51 39.41 <b>668.30</b>
v	Profit before tax (III - IV)	57.75	62.17
VI	Tax expense: (a) Current tax (b) Deferred tax (credit) (net) (c) Income tax expense of earlier year Total tax expense	14.90 (0.23) 	16.40 (0.28) - <b>16.12</b>
VII	Profit for the year (V-VI)	43.08	46.05
VIII	Other comprehensive income Add : (less) items that will not be reclassified to profit or loss (a) Equity instruments through other comprehensive income (b) Remeasurement of post employment benefit obligation (c) Income tax relating to (b) above Other comprehensive income for the year	0.17 (0.04) 0.13	0.32 (0.08) <b>0.24</b>
IX	Total comprehensive income for the year (VII+VIII)	43.21	46.29
x	Earnings per equity share of Rupees 10 each (a) Basic (in rupees) (b) Diluted (in rupees)	73.08 73.08	78.12 78.12

For and on behalf of the Board of Directors of SHRI LAKSHMI METAL UDYOG LIMITED

1 VINAY GUPTA Director DIN: 00005149

Spiron

SHIVAM MAHESHWARI Company Secretary ICSI Membership No. : A38467



SANJAY GUPTA

Director DIN: 00233188

2

Place: Delhi Date: October 27, 2021

# **Corporate** Professionals

Date: December 27, 2021

Ref. No.: CPC/MB/128/2021-22

The Board of Directors Shri Lakshmi Metal Udyog Limited 37, Hargobind Enclave, Vikas Marg, Delhi – 110092

Dear Sir(s),

Subject: Scheme of Arrangement for Amalgamation of Shri Lakshmi Metal Udyog Limited and Apollo Tricoat Tubes Limited with APL Apollo Tubes Limited ("Scheme") and their respective shareholders and creditors

# Re: Due Diligence Certificate in adherence to para 3 of Part I of the SEBI's Master Circular SEBI/HO/CFD/DIL1/CIR/P/2021/0000000665 dated November 23, 2021

#### PURPOSE:

This has reference to our engagement for providing Due Diligence Certificate ("Certificate") on the accuracy and adequacy of the disclosures made in the Abridged Prospectus by **Shri Lakshmi Metal Udyog Limited** ("the Company") as per the format provided in Part E of Schedule VI of SEBI (ICDR) Regulations, 2018 as amended from time to time, read with the SEBI's Master Circular SEBI/HO/CFD/DIL1/CIR/P/2021/0000000665 dated November 23, 2021. The Scheme, under Section 230 to Section 232 and other applicable provisions of the Companies Act, 2013 (including any statutory modification(s) thereof), has been approved by the Board of Directors of the Company on February 27, 2021 and shall be effective from the Appointed Date i.e. April 01, 2021 or such other date as may be fixed or approved by the Hon'ble National Company Law Tribunal or any other Appropriate Authority.

The information contained herein and our Certificate is intended only for the sole use of captioned purpose of obtaining requisite approvals as per the SEBI (Listing Obligations and Disclosure Requirements) Regulations, 2015 and compliance of the SEBI's Master Circular SEBI/HO/CFD/DIL1/CIR/P/2021/0000000665 dated November 23, 2021.

#### SCOPE AND LIMITATIONS:

 This Certificate is for a specific purpose and is issued in terms of and in compliance with the SEBI's Master Circular dated November 23, 2021 and hence should not be used for any other purpose or transaction.

Corporate Professionals Capital Private Limited CIN - U74899DL2000PTC104508 D 28, South Extn. Part- I, New Delhi 110049, India T: +91 11 40622200 F: +91 11 40622201 E: mb@indiacp.com Www.corporate289fessionals.com

- Our due diligence and result are specific to the date of this Certificate and based on information as at December 24, 2021. Further, we have no responsibility to update this Certificate on the circumstances or events after the date hereof.
- We have relied upon the financials and the information and representations furnished to us by the management of the Company and the information available in public domain and have not carried out any audit of such information. Our work does not constitute audit of financials including working results of the Company and accordingly, we are unable to and do not express an opinion on the fairness of any financial information referred to in the Abridged Prospectus.
- This Certificate is issued on the undertaking that the Company have drawn our attention to all the matters, which they are aware of concerning inter-alia the financial position of the Company, its business, and any other matter, which may have an impact on our Certificate, including any material risk concerning the Company or are likely to take place in the financial position of the Company or its business.
- We shall not be liable for any losses whether financial or otherwise or expenses arising directly or indirectly out of the use of reliance on the information set out here in this Certificate.
- Our opinion is not, nor should it be construed as our opining or certifying the compliance with the provisions of any law including companies, taxation and capital market related laws or as regards any legal implications or issues arising thereon, except for the purpose expressly mentioned herein.

#### CONCLUSION:

In the circumstances, having regard to all relevant factors, on the basis of information and explanations given to us and on the basis of due diligence conducted by us, we certify as on the date hereof, that the disclosures made in the Abridged Prospectus dated December 24, 2021 is in conformity with the relevant documents, materials and other papers related to the Company and are fair, accurate and adequate.

Yours Faithfully, For Corporate Professionals Capital Private Limited South Extn. Part-1 New Delhi (Ruchika Sharma) \* Associate Partner – M&A and Transactions

#### APPLICABLE INFORMATION IN THE FORMAT SPECIFIED FOR ABRIDGED PROSPECTUS (AS PROVIDED IN PART E OF SCHEDULE VI OF SEBI (ISSUE OF CAPITAL AND DISCLOSURE REQUIREMENTS) REGULATIONS, 2018)

The information mentioned hereinafter are in terms of the provisions of SEBI circular no. SEBI/HO/CFD/DIL1/CIR/P/2021/0000000665 dated November 23, 2021 for the Scheme of Arrangement for Amalgamation of Shri Lakshmi Metal Udyog Limited and Apollo Tricoat Tubes Limited with APL Apollo Tubes Limited and their respective shareholders and creditors.

#### THIS INFORMATION MEMORANDUM CONTAINS 6 PAGES. PLEASE ENSURE THAT YOU HAVE RECEIVED ALL THE PAGES

#### SHRI LAKSHMI METAL UDYOG LIMITED

The Company was incorporated under the provisions of the Companies Act, 1956 **Registered Office:** 37, Hargobind Enclave, Vikas Marg, Delhi – 110092 **Corporate Office:** 36, Kaushambi, Near Anand Vihar Terminal, Ghaziabad, UP – 201010 **Contact Person:** Mr. Shivam Maheshwari **Tel. No.:** +91-20-4041400 **Fax No.:** +91-20-4041444 **E-mail:** shivam@aplapollo.com **Website:** www.aplapollo.com **CIN:** U85110DL1994PLC224835

#### STATUTORY AUDITORS OF THE COMPANY

Deloitte Haskins & Sells LLP, Chartered Accountants Address: 7<sup>th</sup> Floor, Building 10, Tower B, DLF Cyber City Complex, DLF City Phase –II, Gurugram – 122002 Tel No.: +91-24-6792000 Fax No.: +91-24-6792012 Website: www.deloitte.com

#### PROMOTERS OF SHRI LAKSHMI METAL UDYOG LIMITED

APL Apollo Tubes Limited is the Promoter of Shri Lakshmi Metal Udyog Limited

#### PROCEDURE

Pursuant to the Scheme of Arrangement for Amalgamation of Shri Lakshmi Metal Udyog Limited and Apollo Tricoat Tubes Limited with APL Apollo Tubes Limited:

- Shareholding of APL Apollo Tubes Limited in Shri Lakshmi Metal Udyog Limited will be cancelled without any consideration
- Shareholding of Shri Lakshmi Metal Udyog Limited in Apollo Tricoat Tubes Limited will be cancelled without any consideration;
- Shares of APL Apollo Tubes Limited will be issued in the ratio of 1:1 to the public shareholders of Apollo Tricoat Tubes Limited.

#### DETAILS OF APL APOLLO TUBES LIMITED, I.E. PROMOTER OF SHRI LAKSHMI METAL UDYOG LIMITED

DETAILS	
AAACB0960D	V.
Not Applicable, as the Promoter is Corpo	teentity
T DELH	NO
EL	2
Tell.	615

Experience in business or employment	The Company was incorporated in the year 1986 and is primarily engaged in the business of production of ERW steel tubes and GP Coils.
List of Companies promoted	<ul> <li>APL Apollo Building Products Private Limited</li> <li>APL Apollo Mart Limited</li> <li>Blue Ocean Projects Private Limited</li> <li>APL Apollo Tubes FZE</li> </ul>
List of Companies in which person is Director	Not Applicable, as the Promoter is a Corporate entity
No. & % of shares held in Shri Lakshmi Metal Udyog Limited	58,95,000 Equity Shares of Rs.10/- each (100%)
Ultimate Beneficial owners of Shri Lakshmi Metal Udyog Limited	None

#### CHANGES IN THE SHAREHOLDING STRUCTURE OF PROMOTERS

Date	Name of the Promoter	No. of Shares	Shares (%)	Cumulative Shares (%)	Particular of Change
25.04.1994	Erstwhile Promoters	400	0.01	0.01	Subscription to
	pril 2008, thus de	uired 5395000 (91) stails of change in s			
31.03.2009	APL Apollo Tubes Limited	500000	8.48	100.00	Preferential Issue
As on date		5895000	100.00		

#### BUSINESS MODEL/BUSINESS OVERVIEW AND STRATEGY

Shri Lakshmi Metal Udyog Limited is a company incorporated under the Companies Act, 1956 on 25.04.1994. Shri Lakshmi Metal Udyog Limited is engaged in the business of production of ERW steel tubes and GP Coils.

#### **BOARD OF DIRECTORS**

Sr. No.	Name	Designation (Independent/ Whole-time/ Executive/ Nominee)	<ul> <li>Experience including current/past position held in other firms</li> <li>Add DIN details</li> <li>Please provide Qualification, Experience and position of present and past Directorship in other companies</li> </ul>					
1.	Mr. Vinay Gupta	Non- Executive	<ul> <li>DIN: 00005149</li> <li>Shri Lakshmi Metal Udyog Limited – Director</li> <li>Apollo Metalex Private Limited – Managing Director</li> <li>APL Infrastructure Private Limited – Director</li> <li>APL Apollo Tubes Limited – Director</li> <li>Blue Ocean Projects Private Limited – Director</li> <li>APL Apollo Building Products Private Limited – Director</li> </ul>					



			<ul> <li>SG Air Travel Private Limited – Director</li> <li>Apollo Tricoat Tubes Limited – Director</li> </ul>
2.	Mr. Sanjay Gupta	Non- Executive	<ul> <li>DIN: 00233188</li> <li>Shri Lakshmi Metal Udyog Limited – Director</li> <li>Apollo Pipes Limited – Chairman</li> <li>Apollo Metalex Private Limited – Director</li> <li>APL Infrastructure Private Limited – Director</li> <li>APL Apollo Tubes Limited – Director</li> <li>Blue Ocean Projects Private Limited – Director</li> <li>APL Apollo Building Products Private Limited – Director</li> <li>Greenera Farm Villas Private Limited – Director</li> <li>Resigned from the following company in last 3 years</li> <li>SG Air Travel Private Limited – Director - 15/03/2021</li> </ul>
3.	Ms. Neeru Abrol	Independent	<ul> <li>DIN: 01279485</li> <li>Shri Lakshmi Metal Udyog Limited – Independent Director</li> <li>Apollo Metalex Private Limited – Independent Director</li> <li>Apollo Pipes Limited – Independent Director</li> <li>APL Apollo Tubes Limited – Independent Director</li> <li>Apollo Tricoat Tubes Limited – Independent Director</li> <li>TCNS Clothing Co. Limited – Independent Director</li> <li>STECOL International Private Limited – Independent Director</li> <li>Resigned from the following company in last 3 years</li> <li>RDF Power Projects Limited – Independent Director - 05/09/2018</li> <li>Dakshin Dilli Swachh Initiatives Limited – Independent Director - 12/09/2018</li> <li>East Delhi Waste Processing Company limited – Independent Director - 12/09/2018</li> <li>Jindal United Steel Limited – Independent Director - 20/05/2019</li> </ul>
4.	Ms. Romi Sehgal	Non- Executive	<ul> <li>DIN: 03320454</li> <li>Shri Lakshmi Metal Udyog Limited – Director</li> <li>APL Apollo Tubes Limited – Director</li> <li>Apollo Metalex Private Limited – Director</li> <li>Apollo Tricoat Tubes Limited – Director</li> <li>APL Apollo Building Products Private Limited – Director</li> </ul>



	1	OMPANY IN LAST 3 YEARS
Name	Designation	Experience including current/past position held
	(Independent/	in other firms
	Whole-time/	
	Executive/	Please provide Qualification, Experience and
	Nominee)	position of present and past Directorship in
		other companies
Ms. Anita Bhatnagar	Independent	Appointed on 03/11/2018 and resigned on
(DIN: 07581512)	Director	08/11/20219
Ms. Neeru Abrol	Independent	Appointed on 25/09/2020
(DIN: 01279485)	Director	
Shri S.T. Gerela	Independent	Resigned on 28/09/2019
(DIN: 01565534)	Director	
	Name Ms. Anita Bhatnagar (DIN: 07581512) Ms. Neeru Abrol (DIN: 01279485) Shri S.T. Gerela	NameDesignation (Independent/ Whole-time/ Executive/ Nominee)Ms. Anita Bhatnagar (DIN: 07581512)Independent DirectorMs. Neeru Abrol (DIN: 01279485)Independent DirectorShri S.T. GerelaIndependent

#### **SHAREHOLDING PATTERN (AS ON DATE)**

S. No.	Particulars	Number of Shares	Percentage holding of pre-scheme		
1.	Promoter & Promoter Group	58,95,000**	100%		
2. Public		0	0.00		
Total		58,95,000**	100%		

\*\* Includes 6 nominee shareholders holding 1 equity share each on behalf of APL Apollo Tubes Limited, the holding company.

#### **CHANGES OF CAPITAL STRUCTURE OF THE COMPANY**

Date of allotment	Shares is	Deta ssued	Mode of allotment	Identity of allottees		
	No.	%	No.	%		
On	400	0.01	400	0.01	Subscription	Promoter
Incorporation					to MOÂ	
	5394600*	91.51	5395000	91.52	22	<b>2</b>
31.03.2009	500000	8.48	5895000	100.00	Preferential Issue	Promoter

\*It may be noted that APL Apollo Tubes Limited acquired the equity shares of Shri Lakshmi Metal Udyog Limited in April 2008, thus change in capital structure prior to April, 2008 is not available.

#### **RESTATED AUDITED FINANCIALS**

					(Amo	unt in INR)
Particulars	For the period as at September 30, 2021	Audited as on March 31, 2021	Audited as on March 31, 2020	Audited as on March 31, 2019	Audited as on March 31, 2018	Audited as on March 31, 2017
Total Income from operations	511.02	730.36	679.70	814.46	632.19	518.17
Net Profit / (Loss) before tax and	57.75	62.17	57.48	41.10	58.79	51.66



Particulars	For the period as at September 30, 2021	Audited as on March 31, 2021	Audited as on March 31, 2020	Audited as on March 31, 2019	Audited as on March 31, 2018	Audited as on March 31, 2017
extraordinary items						
Net Profit / (Loss) after tax and extraordinary items	43.08	46.05	45.23	26.46	38.23	33.05
Equity Share Capital	5.90	5.90	5.90	5.90	5.90	5.90
Reserves and Surplus	253.17	209.96	163.67	116.56	120.96	116.80
Net Worth	259.07	215.86	169.57	122.46	126.86	122.70
Basic earnings per share	73.08	78.12	76.72	44.88	64.85	56.06
Diluted Earnings per share	73.08	78.12	76.72	44.88	64.85	56.06
Return on net worth (%)	16.63	21.33	26.67	21.61	30.14	26.94
Net asset value per share	439.10	365.86	287.41	207.56	215.02	207.97

**Note 1:** Networth = Equity Share Capital + Free Reserves - Miscellaneous Expenditure written off, along with the detailed working

**Note 2:** Return on Net Worth = Net Profit or (Loss) after tax and extraordinary items/ Net Worth \* 100

**Note 3:** EPS = PAT / Equity paid up capital

**Note 4:** Net Asset Value per Share = Assets – Liabilities/ Share outstanding

#### **RISK FACTORS**

- The proposed Scheme is subject to the approval of jurisdictional NCLTs. If the proposed Scheme does not receive the requisite approvals, the objects and benefits mentioned in the proposed Scheme will not be achieved.
- Pandemic like Covid-19 can adversely affect the operations and results of the Company.
- The success of the business being merged into APL Apollo Tubes Limited is largely dependent upon the knowledge and experience of the senior management, key management personnel and skilled manpower and any inability to attract and retain key personnel may adversely impact the business prospects.
- The Amalgamating Companies operate businesses that complement each other and hence the integration is expected to help leverage the resources and capabilities of the amalgamated company and also eliminate administrative costs and compliance resulting from the current group structure. Thus no company specific risk on account of merger is envisaged."

#### SUMMARY OF OUTSTANDING LITIGATIONS, CLAIMS AND REGULATORY ACTION

**A.** Total number of outstanding litigations against the Company and amount involved: Following two income tax litigations pertaining to disputed demands are pending:

Name of Statute	Nature of Dues	Forum where Dispute is Pending	Period to which the Amount Relates	Amount (net of payment ) (Rupees in crore)	Amount paid under protest (Rupees in crore)
Income Tax Act, 1961	Income Tax	Assessing Officer	2016-17	1.21	0.30
Income Tax Act, 1961	Income Tax	Assessing Officer	2018-19	0.77	-



5

- **B.** Brief details of top 5 material outstanding litigations against the Company and amount involved: As mentioned in clause A above.
- C. Regulatory Action, if any disciplinary action taken by SEBI or stock exchanges against the promoters in last 5 financial years including outstanding action, if any: Nil
- D. Brief details of outstanding criminal proceedings against Promoters: Nil

#### **RATIONALE OF THE SCHEME OF ARRANGEMENT**

The proposed Scheme of Arrangement for Amalgamation of Shri Lakshmi Metal Udyog Limited and Apollo Tricoat Tubes Limited with APL Apollo Tubes Limited is in the interest of shareholders and creditors on account of following reasons—

- a) Combined business under "APL Apollo" brand resulting in wider product offerings and geographical footprint thereby leading to a stronger market presence which is best suitable for long term growth market;
- b) Amalgamation shall result in consolidation of the respective operations served by one platform thereby leveraging the capability of the Amalgamated entity;
- c) The Amalgamating Companies operate businesses that complement each other, the combination to result in stronger consolidated revenue and profitability, with diversification in product portfolio thereby reducing business risks for mutual benefit of the shareholders of the companies;
- d) Ensuring a streamlined group structure by reducing the number of legal entities in the group structure, and thereby eliminating inter-company transactions, administrative duplications and consequently reducing the administrative costs of maintaining separate companies;
- e) Pooling of assets, proprietary information, personnel, financial, managerial and technical resources of the companies, thereby contributing to the future growth of the Amalgamated entity; and
- f) Overall reduction in administrative, managerial and other expenditure and achieving productivity gains and logistical advantages by pooling technologies for optimum utilization of various resources.

Not Applicable

#### ANY OTHER IMPORTANT INFORMATION

DECLARATION

We hereby declare that all the relevant provisions of the Companies Act, 1956, the Companies Act, 2013 and the guidelines/regulations issued by the Government of India or the guidelines regulations issued by the Securities and Exchange Board of India, established under section 3 of the Securities and Exchange Board of India Act, 1992, as the case may be, have been complied with and no statement made in the scheme is contrary to the provisions of the Companies Act, 1956, the Companies Act, 2013, the Securities and Exchange Board of India Act, 1992 or rules made or guidelines or regulations issued thereunder, as the case may be. We further certify that all statements in this scheme are true and correct.

For Shri Lakshmi Metal Udyog Limited

#### Spirom

Shivam Maheshwari Company Secretary Place: Delhi Date: December 24, 2021

